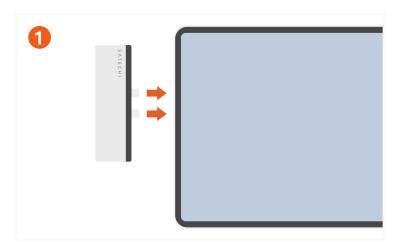
QUICK GUIDE

DUAL USB-C HUB

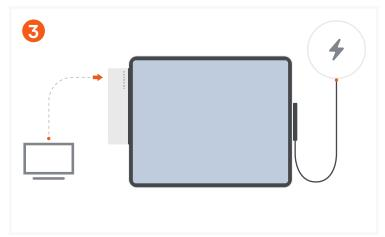
FOR SURFACE PRO 9



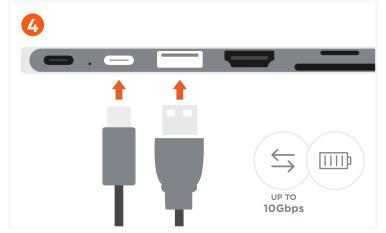
Connect the hub into the two Thunderbolt ports on your Surface Pro 9 with the Satechi logo facing towards the screen.



Use the USB4 port to charge your device up to 94W, output video up to 6K/60Hz, or transfer data up to 40Gbps.

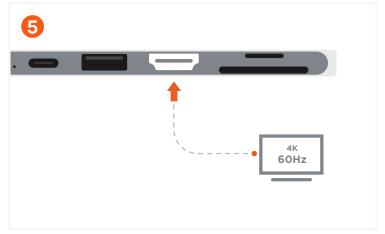


When using the USB4 port for video output, it is recommended to use the proprietary charger to keep the Surface Pro 9 charged unless your connected monitor supports charging.

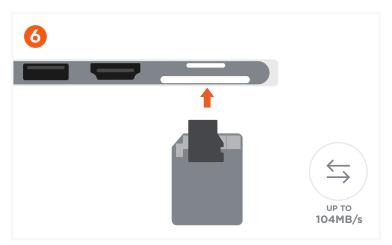


Use the USB-C and USB-A ports for fast data transfer speeds – up to 10Gbps

Does not support charging or CD readers including Apple SuperDrive.



Use the HDMI port to output up to 4K / 60Hz with an external monitor.



Insert microSD or SD cards into the card reader slots. UHS-I speeds - up to 104MB/s. Supports synchronous use.