


FritsJurgens®





FROM THE NETHERLANDS, FRITSJURGENS CREATES PIVOT HARDWARE SOLUTIONS OF THE HIGHEST POSSIBLE QUALITY THAT EXCEED INDUSTRY STANDARDS AND OUR CLIENT'S EXPECTATIONS. THESE SOLUTIONS ENABLE ENDLESS PIVOT DOOR DESIGN POSSIBILITIES.

Hidden hardware Only small floor and ceiling plates are visible.

All the hardware is hidden in the door.

Unlimited design The door can be of any height and made with every

type of material, creating unlimited design possibilities.

Motion technology Motion technology puts hydraulic power to use, creating

a smooth and controlled door movement.

Timeless quality Built from high-performance materials, the systems

are maintenance-free and perform flawlessly.

CONTINUOUS IMPROVEMENT

FritsJurgens strives for the best quality possible. Every system that leaves the FritsJurgens headquarters is designed, fabricated, and tested with the greatest attention to detail and with only the best quality materials. This enabled us to create maintenance-free hinges: even after 136 years of daily use, the hinge will still function flawlessly.

WORLDWIDE NETWORK

Architects, designers, and door manufacturers worldwide work with FritsJurgens.

Our pivot hinges are available through a trusted partner-network in 80+ countries.



Distributed in North America by Bridgeport Worldwide

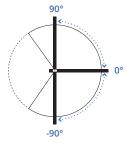


BOTTOM PIVOTS

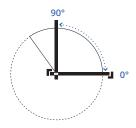
System M+

This adjustable pivot hinge brings Latch Control to ensure proper latching, guaranteed control over the movement of doors from 20 kg (44 lbs) to 500 kg (1100 lbs), and extra adjustability for the movement of the door.

FUNCTION

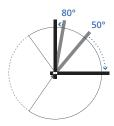


- · Double-acting doors
- · Rotation 180°
- · Hold positions ±90° and 0°
- · Self-closing from ±125° to 0°



- Single-acting doors
 (suitable for doors with latch)
- · Rotation ±90°
- · Hold positions 90° and 0°
- · Self-closing from ±125° to 0°

MOVEMENT



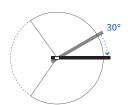
Damper Control

Hydraulic backcheck (opening damping) for wall-protection, and soft-close.



Latch Control

Accelerates the door shortly before closed position to ensure proper latching.



30° Speed Control

Determines the closing speed, the last part of the door's movement.



SYSTEM M+ (32 MM)

WEIGHT OF THE DOOR'

Class A: 20 - 49 kg

(45 - 107 lbs)

Class B: 50 - 89 kg

(108 - 195 lbs)

Class C: 90 - 139 kg

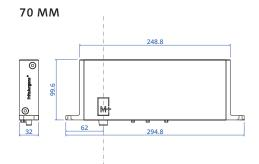
(196 - 305 lbs)

Class D: 140 - 209 kg

(306 - 459 lbs)

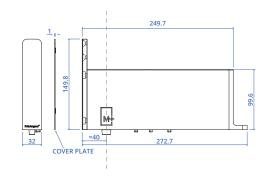
Class E: 210 - 279 kg

(460 - 613 lbs)





40 MM





SYSTEM M+ (42 MM)

WEIGHT OF THE DOOR'

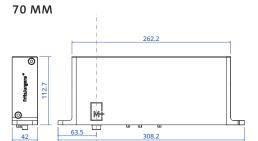
Class F: 280 - 359 kg

(614 - 789 lbs)

Class G: 360 - 429 kg

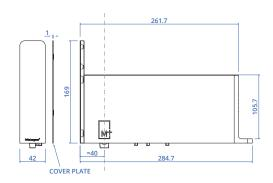
(790 - 943 lbs)

 Capacities shown are for a 48" wide door with a 40mm backset pivot, higher capacity possible with narrower doors. See FritsJurgens Selector.





40 MM







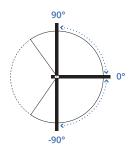
^{*} Depending on door width. See FritsJurgens Selector.



System M

This self-closing pivot hinge allows you to finetune the movement of your door, while easily carrying a broad range of pivot door types up to 209 kg (460 lbs).

FUNCTION

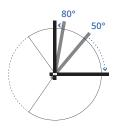


- · Double-acting doors
- · Rotation 180°
- · Hold positions ±90° and 0°
- · Self-closing from ±125° to 0°

90°

- · Rotation 90°
- · Hold positions ±90° and 0°
- · Self-closing from ±125° to 0°

MOVEMENT



Damper Control

Hydraulic backcheck (opening damping) for wall-protection, and soft-close.

VARIANTS

WEIGHT OF THE DOOR'

Class AA: 20 - 39 kg

(45 - 85 lbs)

Class A: 40 - 79 kg

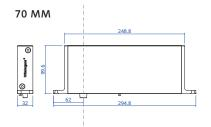
(86 - 173 lbs)

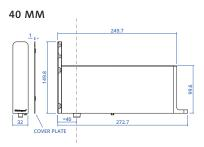
Class B: 80 - 119 kg

(174 - 195 lbs)

Class C: 120 - 139 kg

(196 - 371 lbs)









FRIENDLY ACCESS (SYSTEM M FA)



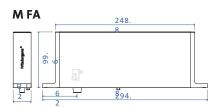
M FA WEIGHT OF THE DOOR*

Class AA | 80 - 220 lbs

Class A | 80 - 330 lbs

Class B | 80 - 440 lbs

Class C | 80 - 660 lbs







Capacities shown are for a 48" wide door with a 40mm backset pivot, higher capacity possible with narrower doors. See FritsJurgens Selector.

^{*} Depending on door width



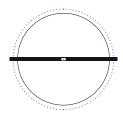
System One

The most ideal pivot hinge for narrow profile doors. With a height of just 18 mm, this pivot hinge can be applied in a broad range of pivot door designs and applications.

FUNCTION

- · Double-acting doors
- · Rotation 360°

MOVEMENT



- · 360° free-swinging pivot
- · Single-acting doors
- · Rotation 90°
- · External stop required

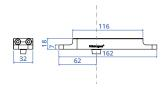
VARIANTS

WEIGHT OF THE DOOR

Class G: 0 - 500 kg (0 - 1100 lbs)

70 MM

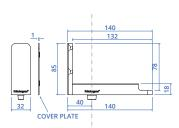
Pivot point at least 70 mm from the edge of the door.





40 MM

Pivot position at 40 mm from the edge of the door.





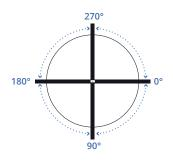




System 3

This 360° rotating pivot hinge has various hold positions, and is ideal for pivoting walls.

FUNCTION



- · Double-acting doors/walls
- · Rotation 360°
- · Hold positions 0°, 90°, 180°, 270°

MOVEMENT



Below each 45° angle, the door automatically moves from both directions to the hold position.

VARIANTS

WEIGHT OF THE DOOR'

Class AA: 20 - 79 kg

(45 - 175 lbs)

Class C: up to 249 kg

(up to 550 lbs)

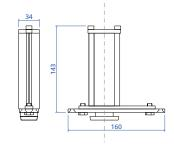
Class E: up to 349 kg

(up to 770 lbs)

(up to 771 lbs)

Class G: up to 350 kg

* Depending on door width. See FritsJurgens Selector.









TOP PIVOTS

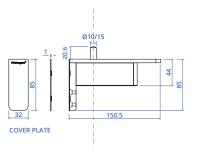
Top pivot 40 mm

Compatible with: System M+, System M, System One

- · Fixed pivot point at 40 mm
- · Maximum clear width, minimal unused space
- · Pivot door is minimally present in open position
- · Ideal for situations with standard door widths

Available in two options

- Top pivot class B (10 mm pin): For System M and System M+ (classes AA, A and B)
- Top pivot class G (15 mm pin): For System M,
 System M+ (classes C, D, E, F, G) and for System One (class G)





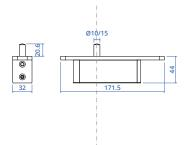
Top pivot 70 mm

Compatible with: System M+, System M, System One, System 3

- · Pivot point from 70 mm to middle placement
- · All-rounder: suitable for almost every pivot door and situation


Available in two options

- Top pivot class B (10 mm pin): For System M,
 System M+ and System 3 (classes AA, A and B)
- Top pivot class G (15 mm pin): For System M,
 System M+, System 3 (classes C, D, E, F, G) and
 System One





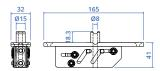





Top pivot Cable Grommet

Compatible with: System M+, System M, System One, System 3

- · Pivot point from 91 mm to middle placement
- $\cdot\;$ Designed to easily lead cables through the top pivot
- · 8 mm hole in the pin for cables



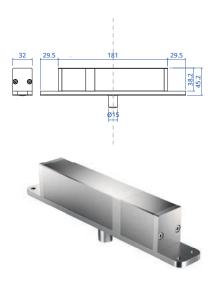




Top pivot Reversed

Compatible with: System M+, System M, System One, System 3

- · Pivot point from 130 mm to middle placement
- $\cdot \;$ Ideal for extra thin door frames and/or large glass openings
- · Installation in the top jamb



HINGE PLATES

Floor plates

FOR SYSTEM M/M+



Floor plate rectangular*
Stainless steel



Floor plate rectangular Black



Floor plate round
Stainless steel




Floor plate round
Black



Floor plate Flush rounded

Sunk into door frame or floor, so flush with surrounding area. Ideal for drop seals.



Floor plate Flush squared

Sunk into door frame or floor, so flush with surrounding area. Ideal for drop seals.

FOR SYSTEM 3



Floor plate squared
Stainless steel



Floor plate round

Stainless steel

^{*} Package includes extra mounting pins (two long and two short) for different floor types.

FOR SYSTEM ONE



Floor plate rectangular NA* (non-adjustable)

Stainless steel



Floor plate rectangular

Black



Floor plate round

Stainless steel



Floor plate round

Black



Floor plate Flush rounded

Sunk into door frame or floor, so flush with surrounding area. Ideal for drop seals.



Floor plate Flush squared

Sunk into door frame or floor, so flush with surrounding area. Ideal for drop seals.

GREAT SOLUTION FOR PROJECTS WITH RADIANT FLOOR HEATING

FritsJurgens' pivot hinge systems all rest on a small floor plate that distributes the door's force evenly into the floor. The floor plates can all be mortised with 8 mm mounting pins. This means that they form an ideal solution in combination with radiant floor heating.



^{*} Package includes extra mounting pins (two long and two short) for diff erent floor types.

Ceiling plates

CLASS B



Ceiling plate Class B
Black
10 mm pin



Ceiling plate Class B
Stainless steel
10 mm pin



CLASS G



Ceiling plate Class G Black 15 mm pin



Ceiling plate Class G
Stainless steel
15 mm pin

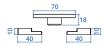


Receiver

FOR TOP PIVOT REVERSED

When ordering the top pivot Reversed, a rectangular Receiver is included in the set. The Receiver is mounted inside the top of the pivot door. The pin of the top pivot Reversed is oriented downwards into the Receiver during the installation.





Cover plates

SYSTEM M+/M 40 MM BOTTOM AND TOP PIVOTS



Stainless steel
(plates and pivot covers)



BKBlack
(plates and pivot covers)



SS BK Stainless steel plates Black pivot covers



BK SSBlack plates
Stainless steel covers

TOP PIVOT REVERSED



Stainless steel cover plate



Black cover plate



White cover plate

SYSTEM ONE 40 MM



Stainless steel cover plate



BKBlack cover plate

ACCESSORIES

Flush

The Flush consists of two strong magnets. These are mounted in the bottom side of the pivot door and the adjacent wall. The Flush hereby strengthens the 0° position of every pivot door, regardless its size or weight.



Hexagon Guide

The Hexagon Guide can ease the installation of the pivot door. The minimum distance from the pivot point to the edge of the door is 70 mm and the maximum distance is the middle of the door width. In case the pivot point is more than 280 mm from the edge of the door we offer the Hexagon Guide to ease the installation.




Axle Wrench

When installing a door fitted with System M+ or System M, it is very important that the door is installed in its open position. This can be accomplished by using the Axle Wrench to rotate the oval spindle in the bottom of the system 90°, pointing the arrow toward the direction the door will be opening (0° position). In case of frequent use, it is possible to mount the floor plate (art. FP.M.X.X.S.SS) on the Axle Wrench.



Adapters

The Adapters can be used to mount the components in a metal profile. The two Adapters are mounted in the profile first. They then offer a solid base to mount the component on. We currently offer Adapters for 2 mm thick profiles only. This product is compatible with all top pivots, and with bottom pivots System One and System 3.



	SYSTEM M+	SYSTEM M	SYSTEM 3	SYSTEM ONE
FEATURES				
Rotation	180° rotation and 90° rotation with door frames	180° rotation and 90° rotation with door frames	360° rotation	360° and 90° rotation
Hold position	±90° and 0°	±90° and 0°	0°, 90°, 180° and 270°	-
Free swing	-	-	-	✓
Self-closing	✓	✓	-	-
For double acting doors	✓	✓	✓	✓
For single acting doors	✓	-	-	✓
For door frames/jambs	✓	-	-	✓
Door weight	20 - 500 kg* (45 - 1100 lbs)	20 - 209 kg* (45 - 462 lbs)	20 - 350 kg* (45 - 770 lbs)	20 - 500 kg* (0 - 1100 lbs)
MOVEMENT ADJUSTABILI	ТҮ			
Damper Control	✓	✓	-	-
30° Speed Control	✓	-	-	-
Latch Control	✓	-	-	-
SPECIFICATIONS				
Weight classes	7 classes, A-G	4 classes, AA-C	4 classes, AA, C, E & G	1 class, G
Weight	Class A-E: 2.7 kg (5.95 lbs) Class F-G: 4.0 kg (8.81 lbs)	2.7 kg (5.95 lbs)	0.74 kg (1.63 lbs)	0.22 kg (0.74 lbs)
Material	Stainless steel Anodized Aluminum	Stainless steel Anodized Aluminum	Stainless steel Anodized Aluminum	Stainless steel Anodized Aluminum
TOP PIVOT COMPATIBILIT	ILY			
Top pivot	TP-70, TP-40, TP-CG, TP-R	TP-70, TP-40, TP-CG, TP-R	TP-70, TP-CG, TP-R	TP-70, TP-40, TP-CG, TP-R

^{*} Depending on door width. See FritsJurgens Selector.

FritsJurgens®

FRITSJURGENS INTERNATIONAL

A. Einsteinlaan 1

9615 TE Kolham

The Netherlands

+31 598 343 410

info@fritsjurgens.com

Available in North America through



BRIDGEPORT WORLDWIDE

+1-800-362-1484

info@bridgeportworldwide.com

bridgeportworldwide.com/fritsjurgens

BO.info.EN.2023 Copyright © FritsJurgens® 05-2023



