

Ford Focus ST MK3.5 Stainless Steel Sports Grille Mesh Upper

Kit Contents: -

- 1. off Upper Mesh Grille
- 3. off No6 x 1 ½" Screws
- 2. off No6 x 3/4" Screws

Tools Required

P2 Screwdriver



Grille Fitting Instructions


- 1. Removing existing moulding as shown in fig 1.
- 2. Fit masking tape around aperture to protect paint (fig 2).
- 3. Trim all the plastic lugs off as shown in fig 3, 4 & 5. (We advise for appearance purposes once you have trimmed the lugs off, touch the end of the lug paintwork up to match your car colour).
- 4. Locate the new upper grille into position, check that it is central then locate the top 6 brackets (Fig 6)
- 5. Now that the grille is in position check that all the brackets have engaged properly, you can do this by using a thin screwdriver through the mesh as shown in (fig 7).
- 6. Fasten the lower part of the grille to the existing aperture using screws provided making sure the grille is tightly fixed into position (fig 8) (Do not over tighten screws).
- 7. The grille is now complete.
























THANK YOU FOR CHOOSING A ZUNSPORT PRODUCT.

