

PART NUMBER # 281
MAKE/MODEL: 250R Ninja

YEAR: 08-11

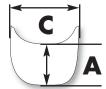
Measurement

A= The total length from the nose to the highest trailing center edge.

C= The total width from the widest trailing edge of the screen.

B= From a flat surface to the highest trailing center edge. **Notes:** Additional screen info.

(20) SR™ SERIES (STOCK REPLACEMENT) MEASUREMENT



A=13.39" **34** cm

B= 3.54" 9 ^{CM}

C=12.13" 30.8 cm

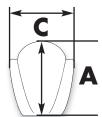


NOTES:

Hole Size 3/8" & 1/4"

(24) CORSA SERIES (CORSA) MEASUREMENT A=17.56" 44.6 cm B= 4.92" 12.5 cm C=12.99" 33 cm NOTES: Hole Size 3/8" & 1/4"

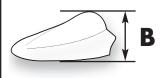
(16) DOUBLE BUBBLE® SERIES (DB) MEASUREMENT



A=13.39" 34 cm

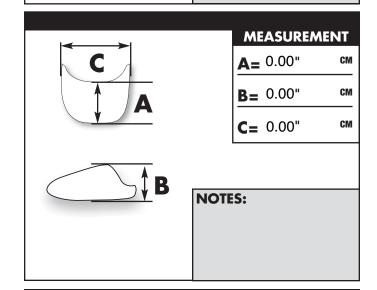
B= 4.33" 11 cm

C=12.32" 31.3^{cm}

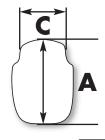


NOTES:

Hole Size 3/8" & 1/4"



(23) SPORT TOURING SERIES (ST) MEASUREMENT



A=18.11" 46 ^{cm}

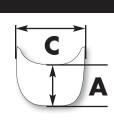
B= 5.47" 13.9 cm

C=12.40" 31.5 CM



NOTES:

Hole Size 3/8" & 1/4"



MEASUREMENT

A= 0.00" CM **B**= 0.00" CM **C**= 0.00" CM



NOTES: