

PART NUMBER #245 MAKE/MODEL: ZX-6R / ZX-6RR / 636

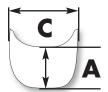
YEAR: 03-04

Measurement

A= The total length from the nose to the highest trailing center edge. **C=** The total width from the widest trailing edge of the screen.

B= From a flat surface to the highest trailing center edge. Notes: Additional screen info.


(20) SR™ SERIES (STOCK REPLACEMENT) **MEASUREMENT**



A=12.91" 32.8 [™]

B = 5.12" 13 cm

C=14.96" 38 cm



NOTES:

HOLE SIZE 3/8" & 1/4"



MEASUREMENT

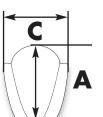
A = 0.00" **B=** 0.00" CM

CM C = 0.00"



NOTES:

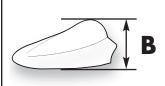
(16) DOUBLE BUBBLE® SERIES (DB) **MEASUREMENT**



A=13.58" 34.5 °M

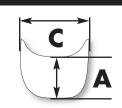
B = 6.30" 16^{cm}

C=15.63" 39.7°M



NOTES:

HOLE SIZE 3/8" & 1/4"



MEASUREMENT

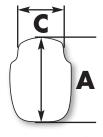
CM A = 0.00" **B=** 0.00" CM

C= 0.00" CM

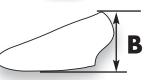


NOTES:

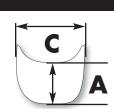
(23) SPORT TOURING SERIES (ST) **MEASUREMENT**



A= 0.00" CM **B=** 0.00" CM CM C = 0.00"



NOTES:



MEASUREMENT CM A= 0.00"

CM B = 0.00"

CM C= 0.00"



NOTES: