

- Insert the included charging cable into the type-C port on the bottom of the speaker and plug it into a power source. You will see an LED light indicator turn on, showing that the speaker is charging.
- After the speaker is fully charged, the LED light indicator will turn off.

Bluetooth pairing

- Turn the speaker on by holding the power button down for a few seconds until you hear a sound indicator and the LED lights come on.
- 2. Turn on the device you wish to pair with the U Speaker-Hydro and activate the Bluetooth function. Search for the Bluetooth pairing name "U Speaker-Hydro" and click to pair. You will hear a sound indicating that the speaker has paired automatically.

Stereo mode (for two speakers only)

- Begin by clearing all U Speakers from your Bluetooth list by selecting "Forget Device" and make sure that NO other devices around are connected (like an iPad, laptop etc.)
- Turn both speakers on. Next, double click the power button on one of the speakers and wait until you hear a sound indicating that the speakers have successfully paired. One speaker should have a flashing light, and the other speaker should have a solid light
- 3. Turn on the Buetooth function on your device. You will see two options for the "U Speaker-Hydro" on your Bluetooth list. Wait up to 20 seconds, until only one "U Speaker-Hydro" option is visible and select to pair. You will hear a sound indicating that the speaker has paired automatically.



line of products!

www.shopuspeakers.cor




Scan the QR code with your phone to access th

info@shopuspeakers.com @uspeaker www.shopuspeakers.com

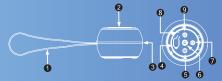
Designed by Fashionit/U Speakers in the USA.

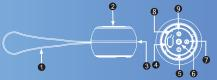
Made in China 2023, All Rights Reserved to I&G
Designs and Logistics, DBA Fashionit® U Speakers



USpeakers_Hydro_Manual_2.indd 1 3/13/23 9:30 AM

Instructions for controls





Water Resistance

IPX6: Can resist high-pressure, heavy sprays of water.

Specifications

4W
20HZ-16KHZ
<1%
≥80DB
4Ω 4W diameter 45mm
3.7V/ 700mAh
V5.0
ø70X48mm
156g



USpeakers_Hydro_Manual_2.indd 2 3/13/23 9:30 AM