

HELIX



Stylish Seat



Tight Turns



Outdoor Solutions



Blends with Decor



Reaching New Heights in Your Home

Navigating your staircase doesn't have to be more challenging or intimidating than you think. Your ability to enjoy your life, your family, and your home will be made easier with a Harmar stair lift.

Every year nearly 100,000 people invest in their independence by purchasing a stair lift. You can too. Be independent. Be confident. Be informed about your options.

The best way to get from Point A to Point B isn't always a straight line. A custom built curved stair lift is as unique as its owner. Harmar offers fast turnaround times, amongst the best in the industry and delivers on quality, form and function. The Helix has a narrow profile, mounting closer to the wall, hugging the stairway with tighter bends and flowing radius curves, allowing for one continuous uninterrupted ride. The ride is ultra smooth, stable-and whisper quiet.

With its slimmer sleeker design, ergonomic seating and premium upholstery, you'll get the comfort you expect.


Innovative engineering and design from a trusted manufacturer-Harmar, gives you the confidence and freedom to go wherever you want in your home. Whenever you want.




of Seniors modifying their homes cite safety as the primary reason.



Built to Last with Style



Peace of Mind Features



Space-saving seat folds to 16" while not in use so others can pass by.



Swivel seating when the chair is stationary for easy entry and dismounts, with lever on both sides of chair.



Integrated sensor plates detect obstruction's and stop the lift.

Precision Fabricated & Designed

Harmar's Helix is constructed with highly durable steel rails and gives you the peace of mind you deserve. Manufactured with precision tube bending techniques and designed and finished by experienced fabricators, the True-Curve Rail and highly engineered motor gear results in an extraordinarily smooth ride. And for those concerned with style and house appearance, you'll get the added pleasure of having this stair lift blend with your stair case and home decor.



Outdoor Applications



Unique Staircase Layouts



Top and Bottom Landings



Tight Turns

Made in the USA

Harmar's Professional Installation

Harmar Dealers and Installers are throughly trained and certified by Harmar.

Harmar provides them a precision calibrated camera kit for a digitally accurate evaluation to measure your staircase prior to order and manufacture. Our engineering and design of the Helix allows for faster and easier installation with simple connect rails, making less fastening into your staircase and less manpower to set the chassis for minimal disruption to you.

All operations are thoroughly checked and adjusted to you to ensure the most optimal ride. Our installers go over all the operations with you so you may become familiar with your new stair lift. Planning, precision and quality is what sets Harmar apart from others.



Custom Configurations to Fit Your Home

Buying a Helix Curved Stair Lift means it's a one of a kind, made just for you. Harmar offers a variety of configurations to fit your stair case and your abilities. Whether that be spiral, multiple turns, or flowing radius curves, we customize your Helix Curved Stair Lift to fit your existing stair case, surrounding area and decor. Many customers choose to extend the rail to take them down a hallway, to a bedroom or simply park it out of the way.







Beige rail with long sweeping turn on the wall side of the stairs



Black rail with wide 180° turn on the wall side of stairs



Black rail with 90° turn against the banister side of the stairs



Black rail with tight 180° turn on the inside wall of stairs



Beige rail with wide 180° turn the landing of the banister side of stairs

Helix Models



CSL590 - 90° First Turn



CSL580 - 180° First Turn



CSL570 - Sweep



CSL560 - Spiral



CSL510 - Straight Rail w/ Top or Bottom Overrun CSL511 - Straight Rail w/ Intermediate Landing

Additional operations include 90° turns, 180° turns, parks, intermediate landings, drop nose, and top overruns.

Specs

350 lbs.
Steel Rack and Pinion
20 FPM
19" W x 15" D x 20.5" H
16"
24V DC
Black or Beige
164 Feet
2 Year on Components
Wide seat 21" Outdoor package (includes cover) Key switch Additional call/send Additional charging station Custom colors available

Harmar Offers Lifts for Home and Away



Straight Stair Lifts



Vertical Platform Lifts



Multiple auto lift solutions for wheelchair or scooter



Incline Platform Lifts

