

## IM0065SSC | Self-Contained 59kg Solid Cube Ice Machine

Ice Machines

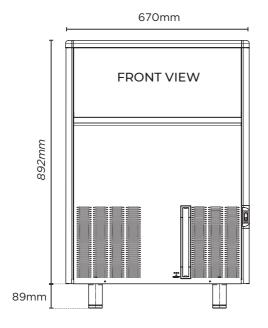
IM0065SSC

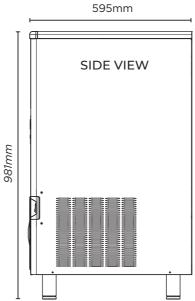
SELF-CONTAINED 59KG SOLID CUBE ICE MACHINE

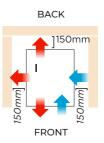


## IM0065SSC | Self-Contained 59kg Solid Cube Ice Machine

Ice Machines







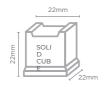
AIR COOLED MODELS - LUFTKÜHLUNG 57 ICE PRODUCED PER 24 HRS. EISWURFEL PRODUKTION IN 24 STD. 54 53 50

WATER TEMPERATURE - WASSERTEMPERATUR

Ice Dimensions



SPECIFICATIONS



Model	IM0065SSC
Part Number	3935148
.egs (mm)	89
Maximum Daily Production	59kg

Part Number	3935148
Legs (mm)	89
Maximum Daily Production	59kg
Storage Bin Capacity	33kg
Power Input	650W
Energy Consumption	13Kwh / 24hrs
Water Consumption	9.0L/h
Net Weight	74kg
Packaged Dimensions	740 x 670 x 1080 mm
Refrigerant	R134a
Plug Supplied	Yes, 1 x 10A
Self-Contained Machine	Yes
Storage Bin Compatibility	N/A
Maximum Ambient Temp.	40°C
Type of Ice Produced	Solid
Weight of Ice	20g
Colour	Stainless Steel
Warranty	3 Years Parts, 1 Year
Warranty Service	Labour Bromic Extra Care

\* External height excludes feet

	External (mm)
Width	670
Depth	595
Height	892

<sup>\*</sup> Production is based on kg/24hr at 10°C air & 10°C water