

Looking Glass Dies

Looking Glass Dies are designed for cutting windows, creating backgrounds and building layered scenes. These versatile dies can be used individually, interchangeably, or layered. They come to life when combined with stamps, different colors of paper, and slimline cards or any other other card size you choose. Each die is 2.25" wide.






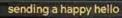
sending a happy hello

Jun Pak













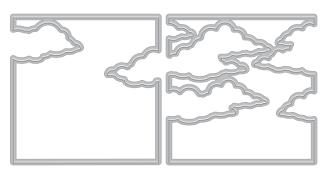
sending a happy hello



н



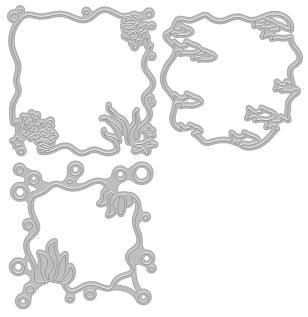


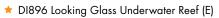


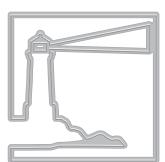


★ DI887 Looking Glass Rain & Clouds (E)

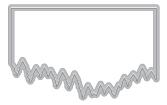









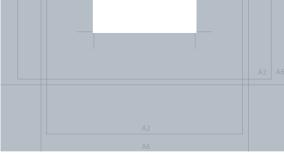





★ DI898 Looking Glass Lighthouse (E)

Tip: Easy Window Alignment Use these alignment tools as stencils or as a way to easily align your Looking Glass Dies. Whether you are using the slimline or the A2/A6 size, first position the tool on your card, place a Looking Glass die in the opening and tape temporarily to hold in place, remove the alignment tool, and then run your positioned die through your favorite cutting machine. These tools will help position the die exactly where you want it!






★ HT206 Alignment Tool A2 & A6 Stencil (6.25" x 6.25")




Tip: Combine With Infinity Dies -

These Infinity Dies work together with the Looking Glass Dies, allowing you to create a window (cut-out using DI713) or door opening (scored on one side using DI764).



DI764 Square Peek-A-Boo Doors Mini Infinity Dies (D)




DI713 Square Infinity Dies (H)


Scenic Stencils

Hero Arts Scenic Stencils offer multiple techniques in one stencil! Add unique stenciled backgrounds to papercraft projects with inks, sprays, texture paste, and more. Use both the positive and negative images on the edges of the stencil to create masked shapes and elements. The scene-building possibilities are endless when you mix and match various designs from our Scenic Stencil collection. Each stencil is roughly 6" x 6".

See the full collection of over 50 stencils of different sizes and varieties on heroarts.com.








★ SA163 Waves Scenic Stencil (6" x 6")

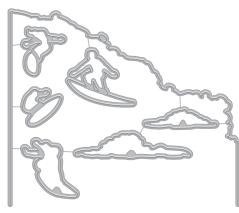
HeroScapes™

HeroScapes stretch across the width of a card and overlay a richness of color and perspective. With the Hero Arts Color Layering technique of adding layer upon layer of ink, you can further affect the mood and feel of your HeroScape setting. The large format 6" x 8" clear size offers a wide variety of layers and options for your cardmaking. There are also 4" x 6" sets, and most come with matching dies and are sold either individually or as a bundle.

For more HeroScape and Color Layering ideas, videos and techniques, visit heroarts.com.




★ CM537 Barrel Wave HeroScape (6" x 8")




★ DI892 Barrel Wave HeroScape Frame Cuts (C)







CM423 Color Layering Mountains at the Lake (4" x 6") *Coordinating die set DI728 (C)*



CM316 Color Layering Waves (4" x 6")



CM424 Color Layering Pier at the Lake (4" x 6") *Coordinating die set DI729 (C)*

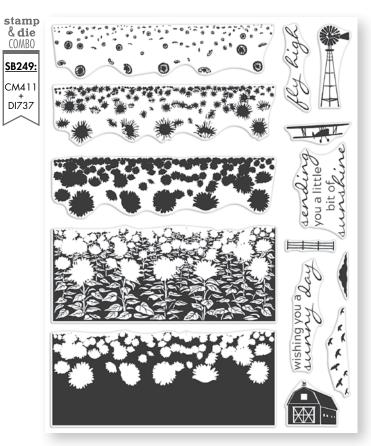


CM317 Color Layering Sea & Sky (4" × 6") *Coordinating die set DI598 (C)*









CM411 Sunflower Field HeroScape (6" x 8") *Coordinating die set DI737 (B)*



CM410 Lavender Field HeroScape (6" x 8") *Coordinating die set DI736 (B)*

CM412 Tulip Field HeroScape (6" x 8") *Coordinating die set DI738 (B)*


Summer

We have divided this catalog into different themes in order to inspire your cardmaking and stamping. For summer, there is nothing better than celebrating blooming flowers, the 4th of July, family time, and so much more. Share your enjoyment of summer by making and giving cards that show off your visions of the season.




[★] CM541 Succulent Bouquet (4" x 6")





DI857 Envelope Accessories Fancy Dies (E)

DI845 Through the Woods Window Fancy Die (C)



DI856 Bouquet Accessories Fancy Dies (E)




SA136 Spring Sprigs Stencil (6" × 6")

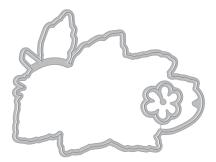


Coordinating die set DI860 (C)

(4.625" x 5.875")



★ CM539 Color Layering Strawberries (4" x 6")



★ DI893 Color Layering Strawberries Frame Cuts (B)



— Tip —

These are designed to work together. Use each separately or combine!
























- Tip: Ink Blend and Emboss

Create a striking background by embossing the Fireworks Bold Prints stamp with gold glitter embossing powder onto an ink blended panel.



★ CG843 Fireworks Bold Prints (6" × 6")



CG720 Starry Night Brushstroke Bold Prints $(6'' \times 6'')$



CM505 Life is Beautiful (4" x 6")



CM421 Togetherness Flower Bouquet (4" x 6") *Coordinating die set DI730 (C)*




CM432 Flower Bouquet Pieces (4" x 6") *Coordinating die set DI732 (C)*




A I 34 Buttertly Stained Glass Stenci (5.25" x 6.5")






44 Sun Ray Bold (6" x 6")




SA154 Sun Background Stencil (5.25" x 6.5")



DI837 Geometric Sun Fancy Die (C)









SA156 Flourish Sun Stencil (5.25" x 6.5")




CG810 Milky Way Bold Prints (6" × 6")






CG755 Star Light Star Bright Bold Prints (6" × 6")

CG827 Sun Pattern Bold Prints (6" x 6")




CG835 Bees and Flowers Bold Prints



DI859 Bees and Flowers Fancy Dies (C)








CG834 Geometric Bee Pattern Bold Prints $(6'' \times 6'')$






DI863 Peek-A-Boo Honeycomb Fancy Die (F)

22 \star New (Clear sets & dies shown at 72% and clings shown at 50%)

just bee-cause i love you happy bee-day! hey honey -----

CM511 Bee and Flowers Wreath (4" × 6") *Coordinating die set DI862 (C)*



DI775 Cloudy Sky Scene Dies (D)



CM510 Bee the Queen (4" x 6") *Coordinating die set DI861 (C)*



CM456 You're My Universe (4" × 6") *Coordinating die set DI771 (B)*

Tropical & Sea


Imagine all of the wonderful places you can go or things you can do by the water. The stamping possibilities are sea-sational!



CM513 Waterfall HeroScape (6" x 8") *Coordinating die set DI868 (B)*




CM515 Vintage Paradise (4" x 6") *Coordinating die set DI870 (C)*



DI864 Aloha Cover Plate (F)



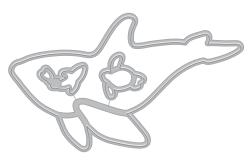
CG836 Hibiscus Flowers Bold Prints $(6'' \times 6'')$



CG837 Island Fruits Bold Prints (6" × 6")








DI890 Color Layering Orca Frame Cuts (B)



★ CM536 Color Layering Orca (4″ × 6″)



DI865 Beach Car Fancy Die (B)




DI867 Hibiscus Fancy Die (B)



D1866 Hero Lifestyle Luau Accessories (B)







CG838 Water Ripples Bold Prints $(6'' \times 6'')$



 CG850 Nautilus Pattern Bold Prints (6" x 6")





CM538 Color Layering Royal Angelfish (4" x 6")

— Tip: Color Inspiration

Search "royal angelfish" and browse photos if you're looking for realistic Color Layering inspiration. It's also fun to stamp outside the box and experiment with colors not necessarily found in nature – there are no rules in stamping!



DI891 Color Layering Royal Angelfish Frame Cuts (B)





CM343 Color Layering Betta Fish (4" × 6") *Coordinating die set DI622 (B)*



CL956 Color Layering Seahorse (4" × 6") *Coordinating die set DI185 (C)*



★ CM545 Sea You (3" × 4")



CM127 Color Layering Koi (4" x 6") *Coordinating die set DI354 (C)*




stamp & die COMBO **SB282:** CM543 + DI895




CM543 Color Layering Abalone (4" x 6")
Coordinating die set DI895 (B)


— Tip: Abalone Technique — One of nature's most stunning creatures is the

One of nature's most stunning creatures is the abalone, the focus of this Color Layering stamp set. Stamp each layer in a different color to build a beautifully colored image. Use this set with brightly colored inks for a bold look, or experiment with different mediums to achieve a mother of pearl effect.



★ D1899 Seashells Fancy Dies (D)





(4" x 9")






Coordinating die set DI901 (D)




★ DI897 Hero Lifestyle Mermaid (D)




Graphics & Shapes

Bold geometric designs are an ideal base and place to start for cardmaking. Start with a cling background or stencil, and you are off on the creative process.






★ CG845 Graffiti Lines Bold Prints (6" × 6")




CG846 Brick Wall Bold Prints (6" × 6")







★ CG847 Slanted Checkerboard Bold Prints (6" × 6")




DI882 Geometric Sun Cover Plate (F)




CG841 Circles and Cylinders Bold Prints (6" × 6")




CG833 Abstract Honeycomb Bold Prints $(6'' \times 6'')$



CG832 Circular Grid Bold Prints (6" × 6")




CG801 Triangle Tapestry Bold Prints (6" × 6")



CG831 Confetti Bold Prints (6" × 6")



CG804 Abstract Fields Bold Prints (6" x 6")



CG799 Circle Pattern Bold Prints (6" x 6")





★ SA165 Art Deco Arches Stencil (6" × 6")

★ SA166 Floral Tile Stencil (6" × 6")



DI878 Soft Landscape Window Fancy Die (C)





CM526 Graphic Reef (4" x 6") *Coordinating die set DI877 (C)*



CM535 Bug You (4" x 6") *Coordinating die set DI881 (C)*



CM534 Line Art Flowers (4" x 6") *Coordinating die set DI880 (C)*



CG842 Forest Shapes Bold Prints (6" x 6")




SA160 Art Deco Lotus Stencil (6" x 6")



SA161 Flowy Stripes Stencil (6" x 6")

Hero Lifestyle

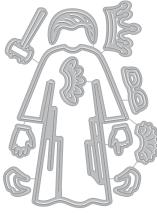
The Hero Arts Lifestyle collection offers mix-and-match dress up, accessories, and fun facial expressions. Whether for kids or the kid in you, Hero Lifestyle mixes clear stamps and dies in fanciful combinations ready for play. See more Hero Lifestyles on our website and in this catalog, including the Mermaid on p.31 and the Luau Accessories on p.27.




DI841 Hero Lifestyle Forms Fancy Die (D)

★ DI888 Hero Lifestyle BBQ (D)






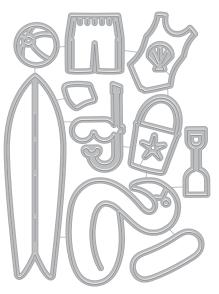
★ DI889 Hero Lifestyle RBG (D)



D1852 Hero Lifestyle Picnic Day (D)



CM500 Hero Lifestyle Faces (3" x 4")



DI848 Hero Lifestyle at the Beach (D)

Literary

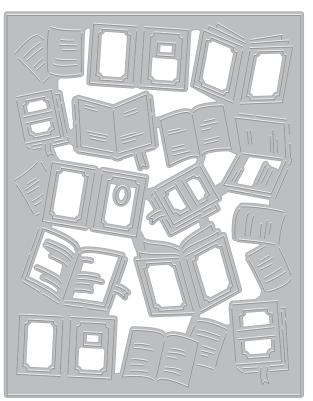


DI872 Stacked Books Fancy Die (C)






CM523 Bookworm Messages (3" x 4")



DI873 Peek-A-Boo Books Fancy Die (F)

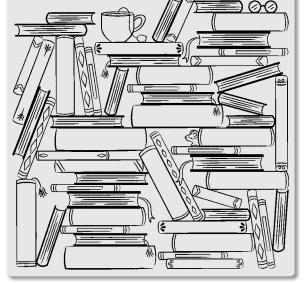


DI876 Book Window Fancy Die (D)



<text><text><text><text><text><text><text><text><text><text><text><text><text><text><text><text>

CG839 Novel Prose Bold Prints (6" x 6")




CG840 Book Stacks Bold Prints (6" x 6")



H6458 Bookshelf


'You're entirely bonkers. But I'll tell you a secret ... AVEC all of the best people are. It's one of the most marve adventures that anyone can - Lloyd Alexander Alice in Wonderland Lewis Carroll. "All the world is made of faith and trust, and pixie Aust. J.M. Barrie, Peter Pan Every, moment is a ning." T.S. Eliot UMU U Niso loting hear Charles Dickens is already taken." else everyone C Irves Oscar Wilde 'It isn't what we say 2 or think that defines us, 1e 10. Jane Austen, Sense and Sensibility CM524 Literary Quotes (4" x 6") Enj riindt 9% You're THE END YOU ARE in P 64 BOOK MΥ MAKE A V V V Þ ତ

CM525 Literally The Best (4" x 6")



DI875 Tree of Knowledge Fancy Die (C)


DI871 Slimline & Bookmarks Infinity Dies



DC285 Library Card Stamp & Cut XL (4" × 6")









DI874 Typewriter Fancy Die (C)

Stamp & Cut®

Our new extra large, or "XL", Stamp & Cut sets include a 4" x 6" clear set and dies that work on their own or in combination with your stamping. These versatile sets help you convey just the right message for all occasions.



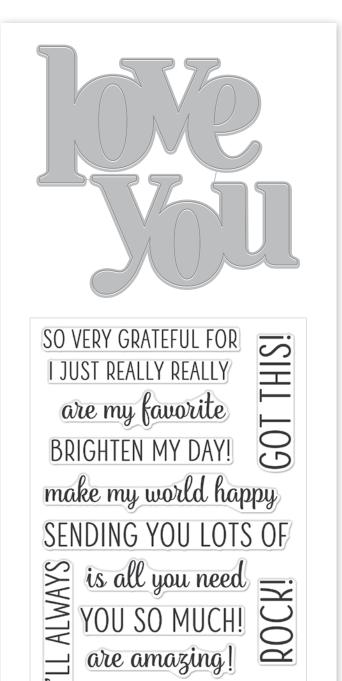
DC286 Message Strips Stamp & Cut XL (4" x 6")



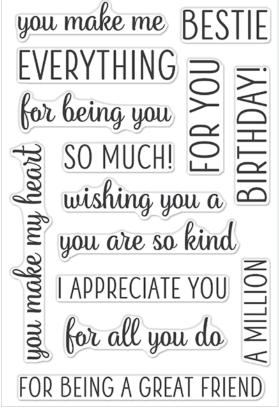


— Tip: Dimensional Die Cuts — Cut out 3 to 4 of the same word die-cut and stack them together with glue to create a dimensional

word that pops off the card.







you with all my heart



DC283 Big Hugs Stamp & Cu (3″ × 4″)



ongratulations

★ C6465 Cursive Congratulations

thank you

\star C6467 Cursive Thank you

Happy Father's Day

C6464 Handwritten Father's Day



★ C6466 Cursive With Sympathy

Happy? Birthday

★ C6468 Cursive Happy Birthday

Happy Mother's Day

C6463 Handwritten Mother's Day

INKS

Hero Arts has a wide range of ink choices for all of your craft projects. Pick the ink that works best for you to highlight your creative techniques. See our complete collection of inks and how-to videos at **heroarts.com/inks**.



Attributes

Ink Type	Acid-Free & Fade Resistant	Quick Drying	Water-Based	Child Safe	Permanent	Made in USA
Dye Ink Shadow INK, Ombré dye	Yes	Yes			When Heat Set	Yes
Hybrid Ink BOLD, CONTOUR, INTENSE(IFIED), OMBRÉ HYBRID	Yes	Yes			When Heat Set	Yes
Pigment Ink pigment, unicorn, ombré metallic	Yes		Yes			Yes
Reactive Ink REACTIVE AND OMBRÉ REACTIVE		Yes	Yes			Yes
Childsafe Ink JUST FOR KIDS, SCENTED, HENNA, WASHABLE		Yes	Yes	Yes		Yes

Techniques

Ink Type	Color Layering	Alcohol Marker Friendly	Heat Embossing	Watercolor Friendly	Ink Blending	Water Techniques
Dye Ink shadow ink, ombré dye	Yes				Yes	
Hybrid Ink BOLD, CONTOUR, INTENSE(IFIED), OMBRÉ HYBRID	Yes	Best Choice	lf Fast	Best Choice	Yes	
Pigment Ink PIGMENT, UNICORN, OMBRÉ METALLIC	When Heat Set	When Heat Set	Best Choice	When Heat Set		
Reactive Ink REACTIVE AND OMBRÉ REACTIVE	Yes		If Fast		Yes	Best Choice
Childsafe Ink JUST FOR KIDS, SCENTED, HENNA, WASHABLE					Yes	Yes

HERO HUES[®]



Shadow Ink[®] Pads

The classic stamp ink, a dye-based formulation that absorbs into paper and dries quickly, softening to its true color overtime. The ideal ink for overlapping stamping, when using techniques such as Color Layering and pattern-building with HeroScapes. acid free & fade resistant • quick drying • permanent when heat set • made in the USA







AF374 Floral Hues

Cotton Candy, Bubble Gum, Pale Tomato, Red Royal Passion Flower, Grape Juice, Raspberry Jam, Ultra Pink



AF378 Fresh Foliage

AF376 Morning Glory Lime Green, Green Hills, Fresh Lawn, Forever Green Just Rust, Orange Soda, Butter Bar, Lemon Yellow

AF380 Sky Blues Soft Pool, Pool, Cornflower, Navy



AF381 Earth Neutrals Pumpkin Pie, Cup O'Joe, Wet Cement, Charcoal

AF379 Sea Aquas Mint Julep, Tide Pool, Antigua, Emerald Green

AF377 Shades of Grey Unicorn, Soft Granite, Chalkboard, Black

50 ★ NEW

HERO HUES[®]

Bold Hybrid Ink Pads

The best of pigment and dye combined into one perfect pad, Hybrid Ink pairs well with alcohol markers and watercolor techniques. acid free & fade resistant • quick drying • permanent when heat set • made in the USA



Pigment Ink Pads

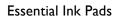
Pigment Inks are crisp and opaque with fine detail. To aid drying, use a heat tool. Ideal for embossing, crisp messages, and bold colors. acid free & fade resistant • non-solvent and water based • made in the USA



Pigment Ink Cubes 4 cubes per pack • ink cubes measure 1.25"×1.25"



Rose Quartz, Ruby, Tiger's Eye, Citrine





AF468 Contour ★ NK346 Contour Ink Reinker

This smooth, light-toned and quick drying hybrid ink is ideal for no-line coloring techniques and general stamping applications. Works with alcohol markers, colored pencils and watercolors.

Acid Free & Fade Resistant. Quick Drying. Permanent when heat set. Made in the USA.



AF461 Cool Pigment

Amethyst, Sapphire, Aquamarine, Emerald

AF419 Clear Embossing & Watermark Ink

NK419 Clear Embossing & Watermark Ink Reinker A crisp clear ink that is perfect to use with embossing powder or to create a tone-on-tone effect on colored cardstock



AF248 India Ink Black AFI01 Black dye ink, good with markers, fast-drying dye ink, crisp & flexible, fast-drying



AF345 Intense Black NK345 Reinker hybrid ink, ideal with alcohol markers, fast-drying



HERO ARTS

AF435 Intens-ified Black

more intense color, same

intense black ink properties





AF249 Unicorn White

NK026 Reinker pigment ink, opaque, rich, full coverage

AFI36 White

quick drying

INK BUNDLES

Our best selling speciality inks are now also available in convenient bundles with a reinker. Each bundle includes a full sized, fully inked pad plus a reinker packaged in a recycled paper tray.















★ AF470 Clear Embossing & Watermark + Reinker Bundle













Reactive Ink Pads & Reinkers

A special hybrid ink formulation that reacts when spritzed with water. Use the pad or the ink straight from the re-inker with water to achieve a wide-range of dramatic effects.

quick drying • water-based with no solvents • made in the USA • pads measure 3.5" x 2.25"





AF464 Purple Galaxy AF432 Grape Slush NK437 Purple Galaxy Reinker NK432 Grape Slush Reinker



AF429 Blue Hawaii NK429 Blue Hawaii Reinker



NK428 Splash Reinker

NK422 Creamsicle Reinker



AF428 Splash





AF427 Blue Raspberry NK427 Blue Raspberry Reinker NK426 Pool Party Reinker

AF431 Thistle

NK431 Thistle Reinker







uec

AF430 Berry Smoothie

NK430 Berry Smoothie Reinker



NK433 Fog Reinker





AF434 Sea Salt NK434 Sea Salt Reinker

ue

AF420 Taffy

NK420 Taffy Reinker

Hues

AF425 Green Apple



AF421 Fruit Punch NK421 Fruit Punch Reinker



AF424 Key Lime Fizz NK425 Green Apple Reinker NK424 Key Lime Fizz Reinker



AF462 Licorice NK435 Licorice Reinker

Ombré Ink Pads

AF232

Neon Purple

NK423 Lemon Drop Reinker

Ombré pads offer three complementary colors in one raised pad. Use for a gradation of color with each impression. By placing your stamp in different positions on the pad you can emphasize different color mixes. Ombré Pads come in Reactive, Dye and Metallic Pigment varieties.



AF218 AF259 Neon Pink Neon Red

AF219 Neon Orange

AF231

AF221

Neon Green

Neon Blue



Just For Kids® Pads

Childsafe inks are ideal for younger stampers as they are water-based, kid safe and non-toxic. The impressions fade into the paper and work best on non-glossy surfaces. The washable version more easily comes out of clothing in a single wash. acid free & fade resistant • quick drying • permanent when heat set • pads measure 3.5" × 2.25"



Just For Kids® Washable



CSI13 Scented

Just for Kids

Strawberry

Scented Just For Kids® Pads



CSI 12 Scented Just for Kids Licorice

Henna Ink







CS114 Scented

Just for Kids

Lime



Grape

CSII5 Scented Just for Kids



Just for Kids Orange



Just for Kids Chocolate

Glimmer Metallic Ink

pigment-based • acid-free, archival, and fade-resistant • permanent • fast drying • 2 pack • ½ fluid oz. each • easily diluted with water



Shimmer Sprays

- water-based, acid-free, archival
- fade-resistant
- coordinates with the Hero $\mathsf{Hues}^{\circledast}$ line
- I fluid oz.





WMI52 Frost Shimmer



WM151 White Iridescent Shimmer

WATERCOLOR

Hero Hues Watercolors pigment-based • translucent • archival and acid-free • India Ink friendly • ½ fluid oz. • easily diluted with water



Watercolor Accessories



ACCENTS

Enamel Dots

designed to match and coordinate with our Hero Hues Papers and Ink colors • 8 different color packs • 114 dots in 3mm, 4mm and 5mm sizes • Iow-profile ideal for cardmaking, scrapbooking and more • self-adhesive • non-toxic and acid-free



Embossing Powder use with pigment ink and a heat tool • turn stamped impressions into sparkling raised images. • I oz. jar



Sequins assorted colors, styles and sizes in each pack • add style and flair to all your creations • use for shaker cards or as embellishments for any card or scrapbook layout • each pack contains about 2 tablespoons of product





CH311 Seashore





CH306 Champagne

CH307 Frost



CH312 Pink Pop Flowers

CH308 Winter

CH309 Poinsettia



CH314 Snow & Berry

CH313 Icicle

 $\label{eq:LacquerPens} \begin{array}{l} \mbox{Fine tip for detailed application. Use for clear highlights and embellishment. Also good for use as an adhesive. 1/2 oz. \end{array}$



PW126 Snowfall Glitter




NK350 Crystal Clear


NK351 Sparkle Clear

Glitter





★ PS332 Hero Hues Special Cardstock Bermuda



★ PS331 Hero Hues Special Cardstock Coral



Side Folded Cards

pack of 10 cards, folding from the side • cardstock • 5.5" × 4.25" (A2 size)





PS406 Hero Hues Dove White Folded Cards

PS408 Hero Hues Antique Ivory Folded Cards

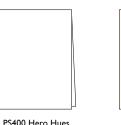


Top Folded Cards

Dove White

Folded Cards

pack of 10 cards, folding from the top • cardstock • 5.5" × 4.25" (A2 size)



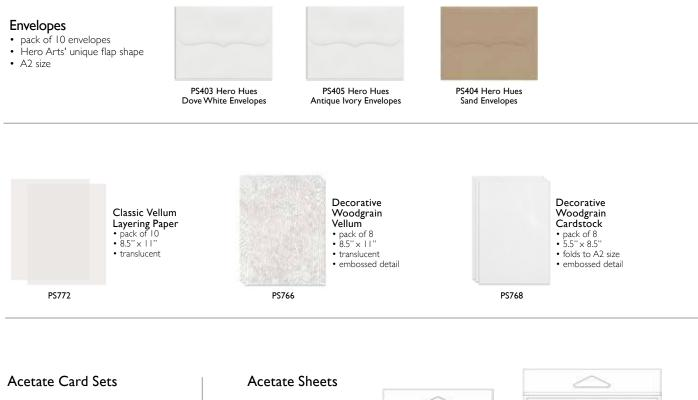


PS402 Hero Hues Antique Ivory Folded Cards



PS401 Hero Hues Sand Folded Cards

SPECIALTY PAPERS







PS763 Acetate Sheets 3''×4.75'', 20 sheets



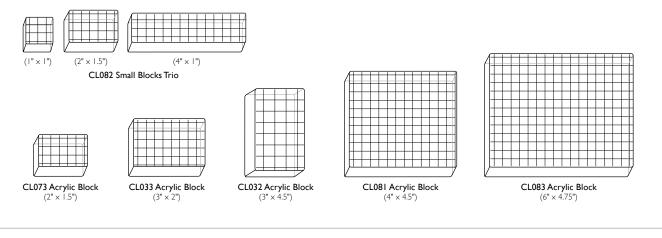




PS762 Acetate Sheets 5"x6", 20 sheets

TOOLS

Clear Blocks



Blending Brushes



MI003 Ink Blending Brushes Set of two brushes for blending water-based inks onto your cards and projects. Fine white oval brush head and ergonomic handle design make smoothlyblended backgrounds a breeze. Clean with gentle soap and water; allow to air dry. Not recommended for solvent, alcohol or pigment based inks. Brush




★GW102 Precision Glue XL Archival, acid-free, dries clear 2 oz



Archival, acid-free, dries clear 1⁄2 oz

Scrubber Pads & Stamp Cleaners





Follow us on social media:



ts 🕞 @He





@HeroArts



Creative Director: Laura Ackerman

Hero Arts Design Team: Raun Edano Robin Edano Yesenia Gonzalez Manami Maeda

Special Thanks: Tami Hartley Libby Hickson Copy Cats Team Catalog Artists: Debi Adams Ilina Crouse Mindy Eggen Lydia Fiedler Jessica Frost-Ballas Dana Joy Emily Midgett Jayne Nelson Pocono Pam Channin Pelletier Kelly Rasmussen Seeka Sally Traidman Daniel West Maria Willis



...

Stampers, come visit Hero Arts at **heroarts.com** to read our popular daily blog, watch how-to videos, try out techniques and stamping ideas, and get the scoop on all of our products. You can also email **info@heroarts.com** or call **800-822-4376** with questions.

To see the entire collection of Hero Arts products, visit heroarts.com

Retailers, you can order 24 hours a day on our Retailers Website, which offers ordering tools, promotions, product info, and order tracking. Find it at **heroarts.com/retailers**. Alternatively email **service@heroarts.com** or call **800-822-4376** for ordering and account support.

Hero Arts, Inc. 1200 Harbour Way South, #201 Richmond, California 94804 USA

Main Office: 510-232-4200 Accounting: 510-232-4400 Fax: 510-232-4600





0



PS212 2021 Summer Catalog