

## **SUMIG** II RTW LA-59 Robotic Arc Welding System



## Ready to Weld | Compact Size Dual Station



Security system with automatic operating doors Ideal for medium to high productivity Fast devices exchanging system Cell and Robot **Security Controller** 

Dual workstations with guide bushes for positioning and safety devices, in compliance with ANSI/RIA 15.06 Standard.

Ready-To-Weld robotic welding system offers the best cost benefit ratio. Designed for welding of medium size parts and where shop space maybe an issue. Increase your productivity easily and quickly, allowing an easy integration with any robot brand and welding inverter.

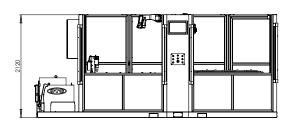
All inclusive **Package** 

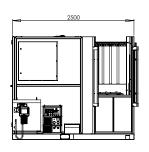


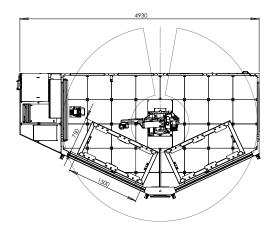




Tabletop dimmensions	59" x 29"
Maximum table load capacity	2200 lb
Maximum Cell Power Requirement	66A
Input Voltage	230V/460V 3PH
Cell Dimensions	100" L x 194" W x 83" H
Weight	6,500 lb







Front Side

Working Area

## **Standard Components**



6 axis Robot



400A Inverter Power Source



400A Robotic Welding Torch with Safety Clutch

## **Optionals**



Torch Cleaner Unit



**Tooling** 



Neuron-s Adapt