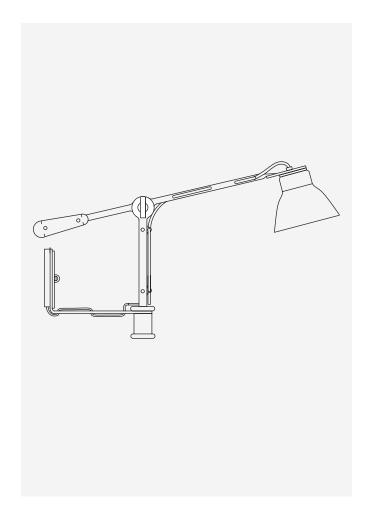
LOSTINE SPEC SHEET

ALEK WALL SCONCE



ALEK WALL SCONCE SPEC SHEET



DESCRIPTION

It has an articulating arm that locks in place with an oval key. The umber cord is loosely woven along the sconce body to allow for a full range of motion. The brass rivets and leather detail at the stoneware ceramic shade add a warm modern touch to the sconce. The sconce is offered in three color options: Cream, Poppy and Almost Black, and has a matching stoneware ceramic backplate with brass details and on/off switch.

SPECIFICATIONS

CERAMIC SHADE + BACKPLATE Almost Black Cream Poppy BODY White Wash Maple

METAL ARMS



Powder Coated Steel

CORD



Umber Brown Rayon Cord

MATERIALS	Maple, powder coated steel, stoneware ceramics, umber cord, brass.
LAMPING	1 x E12 base. 120 VAC
BULB	To ensure lifelong performance we recommend the use of LED bulbs under 40 watts.
CERTIFICATION	Can be UL certified. Please inquire.
PRODUCT WEIGHT	2.37 LBS

CARE

We recommend using a microfiber dust cloth to care for ceramic and wood fixtures. Kindly avoid additional cleaners and products.

Brass is unfinished and will naturally patina over time.

NOTES

- 1. Dimming compatible.
- 2. Dry location rated.
- 3. Made to order. Please allow 14 16 weeks for delivery.
- 4. Finish samples are available upon request.

ALEK WALL SCONCE **TECHNICAL DRAWINGS**

SIDE **DIMENSIONS**

Depth: 9.5" D

(pivot point). (shade, fully extended) 23" D

Height: 12" H (maple body)

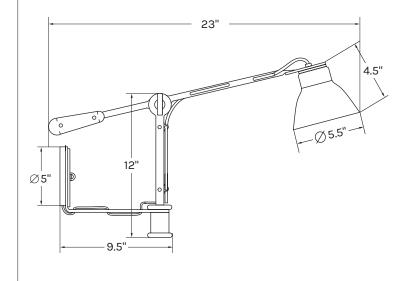
22.5" H (shade, fully extended)

Arm: 22" L (with shade)

4.5" H Shade:

2.5" DIA (top) 5.5" DIA (bottom)

Backplate: 5" DIA



DIMENSIONS ISOMETRIC

9.5" D (pivot point). Depth:

(shade, fully extended) 23" D

12" H (maple body) Height:

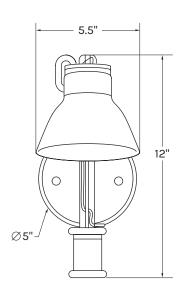
22.5" H (shade, fully extended)

Arm: 22" L (with shade)

Shade: 4.5" H

> 2.5" DIA (top) 5.5" DIA (bottom)

5" DIA Backplate:



shopkeeper@lostine.com lostine.com 215 - 825 - 7270 03