Sapphire Meeting Table

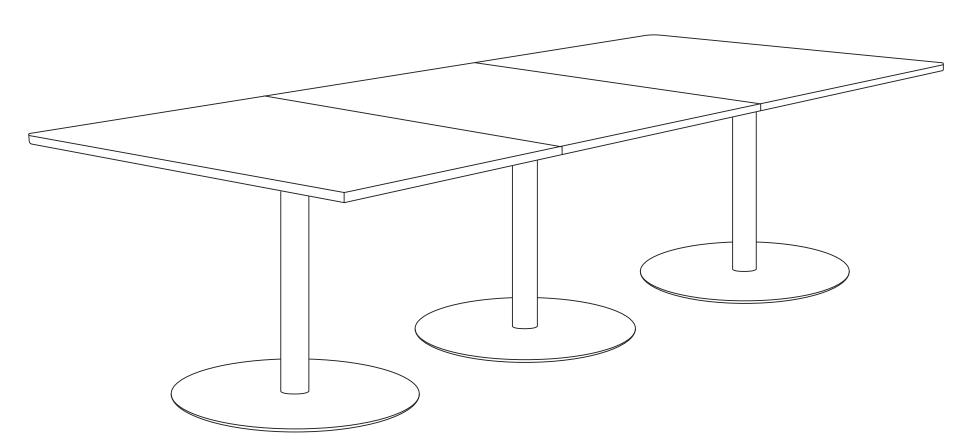
Size: 3600 x 1200 mm

www.jasonl.com.au

Need help!

Call us on **1300 527 665**





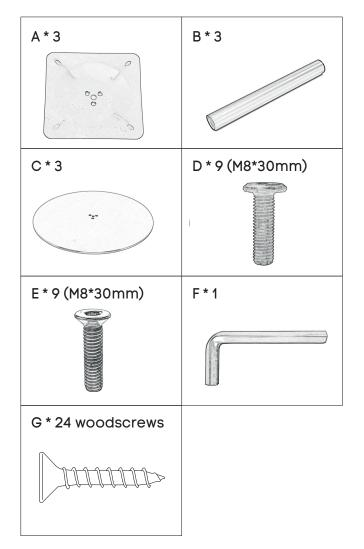
Tools Required: Power screwdriver. We strongly recommend using an impact drill gun together with thread locking all screws.

Note: Please ignore any pre-drilled holes or nut inserts that maybe present in your top(s). They will not match your particular table/desk base and woods screws will be required to be screwed directly into the underside of the top.

Note: It is important to fully tighten all bolts and screws before attaching the top(s) so that the frame is sufficiently rigid. Failure to do this may affect stability once the tops are attached.

Sapphire Meeting Table

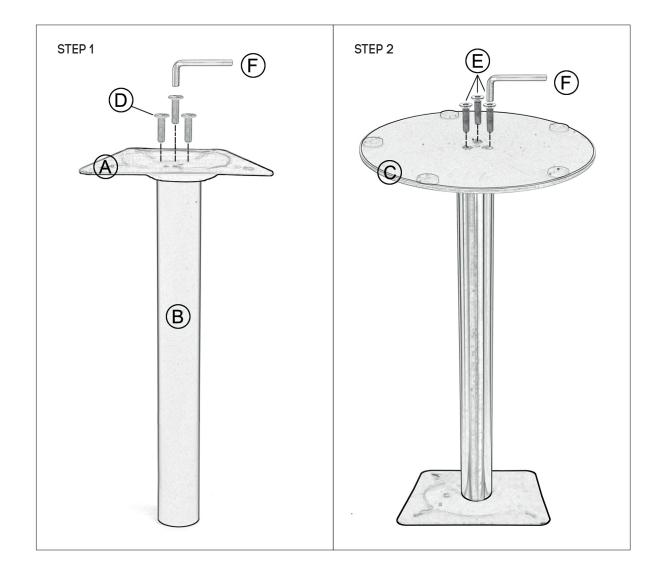
Size: 3600 x 1200 mm



www.jasonl.com.au

Need help! Call us on 1300 527 665





Sapphire Meeting Table

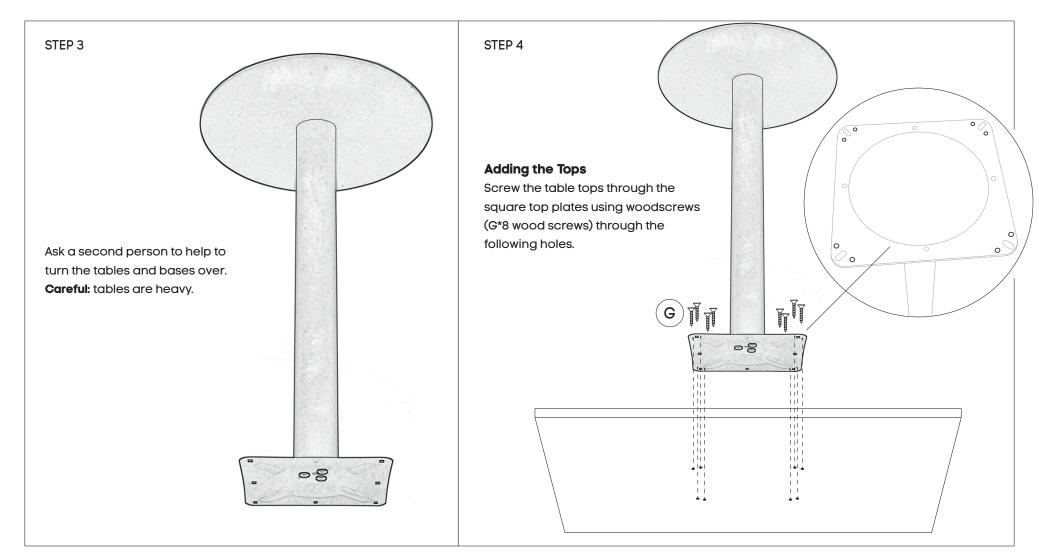
Size: 3600 x 1200 mm

www.jasonl.com.au

Need help! Call us on

1300 527 665





Sapphire Meeting Table

www.jasonl.com.au

Need help! Call us on 1300 527 665



Size: 3600 x 1200 mm