

TCP's Select Series Wall Pack combines the look of a traditional wall pack with industry defining selectable features. This energy saving HID alternative empowers you to select both wattage and correlated color temperature all while delivering bright, uniform light. A long 50,000 hour rated life significantly decreases maintenance labor and material costs over the life of the fixture. The robust die-cast aluminum housing incorporates an impact resistant 90 degree acrylic lens and 2950K CCT option. An integrated photocell option is available for dusk-to-dawn control. The wall pack mounts directly to a standard junction box for easy retrofit of traditional fixtures.

Reasons to choose the LED Select Series Wall Packs from TCP

- Delivers bright, white light with excellent uniformity Durable construction with die-cast aluminum
- Wet location rated for safe outdoor usage
- Durable construction with die-cast aluminum housing and impact-resistant polycarbonate lens
- CCT & wattage selectable options

Ideal Applications

- Site Lighting
- Security Lighting

- Entrances
- Perimeters

 Dark Sky Conscious Applications





Applications

This product family can be effectively used in outdoor wall mount locations. Commercial, industrial, retail and healthcare exterior lighting; parking lot, cargo door, high wall, area, security, etc.

Construction

- Die-cast aluminum housing
- Impact-resistant polycarbonate lens
- Durable bronze powder coat
- Same footprint as existing HID wall packs
- Operating Temperature: -40°C to 50°C
- Four knockouts available for wiring (three knockouts when photocell option is chosen)

Electrical

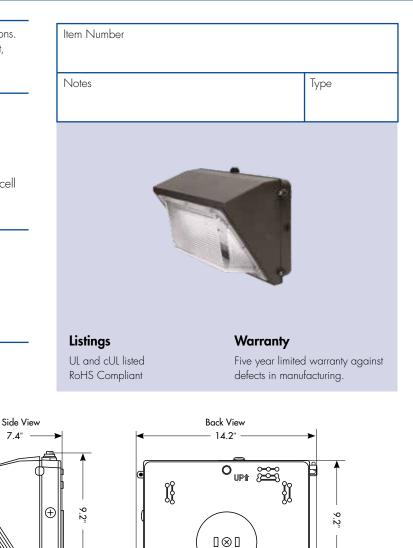
- cULus wet location rated
- Easy-to-access wiring compartment
- System rated for long 50,000 hour life
- Efficiently delivers up to 135 LPVV
- Optional Photocell (PC)

Optics

- Prismatic polycarbonate lens
- Delivers bright, white light and excellent uniformity
- Integrated 90 degree lens to minimize uplight concerns

Front View

14 2"



Catalog Ordering Matrix Example: TWPUZDB1CCT

TWP	U	ZD		ССТ	
FAMILY	VOLTAGE	CONTROLS/DIMMING	LUMEN PACKAGE (Power) ^{1,2}	SELECTABLE COLOR TEMPERATURE	FACTORY INSTALLED OPTIONS
TWP – Traditional Wall Pack	U – 120V-277V	ZD – 0-10V Dimming	B1 – 4725/6075/7425L (35/45/55W) B2 – 15525L (115W)	CCT – 2950K/4000K/5000K	PC – Photocell

6.9"

¹ Approximate lumen output. Actual performance may vary based on CCT, options selected and end user application.

9.2

² Actual wattage may differ by +/- 10%.

For the most up-to-date specs and warranty information, please visit www.tcpi.com $\ensuremath{\text{TCP}}^{\circ}$

325 Campus Dr. | Aurora, Ohio 44202 | P: 800-324-1496 | tcpi.com ©TCP NOV 2020/WF227951

INDICATES BREX EXPRESS

5

0

0

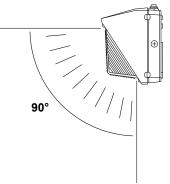
Select Series LED Wall Pack

Specifications

Input Line Voltage Input Line Frequency (Hz)	50/60HZ
Wattage(W)35/45/55W Lumens(L)4725/6075/7425LS	
Lumens per Watt (LPW)	135LPW
ССТ	. 2950K, 4000K, 5000K
Rated Life	
Minimum Starting Temperature	40°C (-40°F)
Maximum Operating Temperature	50°C (122°F)
CRI	>80
Power Factor	>0.95
THD	<20%
Surge Protection Ratings Controls 0-10V Dimming (stand	cULus wet location rated



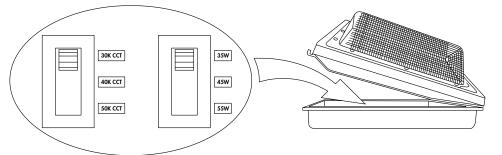
2950K CCT setting eliminates blue light emission concerns



Integrated 90 degree lens reduces uplight concerns

CCT and Wattage Selectable

Up to 9 CCT and wattage combinations. Internal switches maintain wet location rating.



Replacement Strategy

ТҮРЕ	WATTAGE*	ENERGY SAVINGS (%)
TCP LED Select Wall Pack - 4,750 Lumens	35W	-
50W Metal Halide	62W	44%
TCP LED Select Wall Pack - 6,075 Lumens	45W	-
70W Metal Halide	79W	43%
TCP LED Select Wall Pack - 7,425 Lumens	55W	-
100W Metal Halide	114W	52%
TCP LED Select Wall Pack - 15,525 Lumens	115W	_
150W Metal Halide	161W	29%

*Actual wattage may differ by +/- 5%, when operating between 120-277V +/- 10%.

NOTE: Charts show system lumens (delivered lumens), NOT straight lamp lumen output. This is calculated as follows:

System lumens = mean lumens x # lamps x ballast factor x luminaire efficiency factor

