### **EPIC® HA Series**

Technical Data **Number of Contacts:** 



Similar to the HBE series inserts but more compact, EPIC® HA series inserts are used whenever space is limited. EPIC® HA 3/4 inserts and housings provide the smallest possible footprint in a 10A power connector. HA 10-48 inserts are unique because of their shortened ground straps, which still allow for a wire cross-section up to 2.5 mm<sup>2</sup>. HA 3-48 screw-terminated inserts fit into EPIC® HA series housings. A modified EPIC® HB 48 housing can fit 64 contacts.

		- UL:		
<b>Temperature Range:</b>	-40°C to +100°C	- EPIC® HA 3/4:	10A	
- Short-term:	up to +125°C	- EPIC® HA 10-64:	14A	
		- CSA:		
Pollution Level:	3	- EPIC® HA 3/4:	10A	
		- EPIC® HA 10-64:	16A	
<b>Dimensioning Transien</b>	t: 4 kV	- IEC:		
		- EPIC® HA 3/4:	10A	
Mating Cycles:	- Per DIN EN 61984:2008	- EPIC® HA 10-64:	16A	
	Service Life Test: Tested to	- SEV:	16A	
	100 cycles and passed			
	- Per Contact Thermal Test:	Wire Size:		

3, 4, 10, 16, 32, 48, 64 (+PE)

Useful service up to 500 cycles is possible at rated

voltage and current\*

**Test Voltage:** 4 kV

Rated Voltage:

- UL: 600V - CSA: 600V

- IEC:

- EPIC® HA 3/4: 400V - EPIC® HA 10-64: 250V - SEV: 250V - EPIC® HA 3/4:

**Rated Current:** 

- solid or stranded wire

with ferrule: 20-14 AWG (0.5-2.5 mm<sup>2</sup>)

- EPIC® HA 10-64:

- solid or stranded wire

with ferrule: 20-14 AWG (0.5-2.5 mm<sup>2</sup>)

- for stranded wire

without ferrule: 18-14 AWG (0.75-2.5 mm<sup>2</sup>)

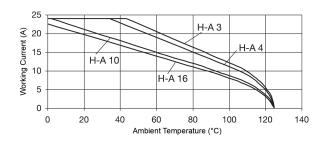
(requires insert with wire protection)

**Contact Material:** Silver-plated copper alloy

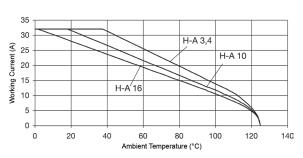
**Contact Resistance:**  $1.5-4 \text{ m}\Omega$ 

## **EPIC® HA Inserts: Derating Curves**

### **EPIC® HA Screw-Terminated** 16 AWG (1.5 mm<sup>2</sup>)



### **EPIC® HA Screw-Terminated** 14 AWG (2.5 mm<sup>2</sup>)



<sup>\*</sup> In dry, non-conductive, non-corrosive environments when protected in a housing rated at least IP54 and disconnected for cycling and maintenance only.

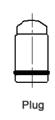
## **EPIC® HA 3 Inserts**

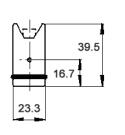
**Screw-Terminated** 

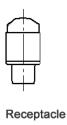


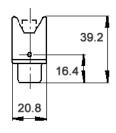














All dimensions are in mm.

### Approvals









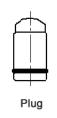
Description	Plug	Receptacle
Screw-Terminated	10420000	10421000

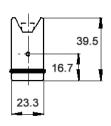
## **EPIC® HA 4 Inserts**

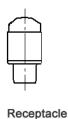
#### View from Cable Side

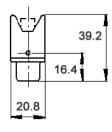














**Screw-Terminated** 

All dimensions are in mm.

#### Approvals



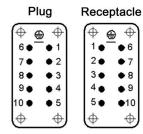


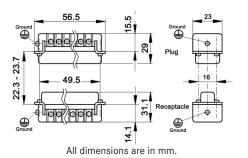


Complete the Installation				
	HA 3/4: page 400	•	Coding Pin: 10451400	

Description	Plug	Receptacle	
Screw-Terminated	10431000	10432000	

#### View from Cable Side





## **EPIC® HA 10 Inserts Screw-Terminated**



#### Approvals









Description	Plug	Receptacle
Screw-Terminated with Wire Protection	10440100	10441100
Screw-Terminated without Wire Protection	10440000	10441000

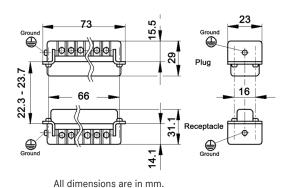
Photographs are not to scale and are not true representations of the products in question. For current information go to our website. If not otherwise specified, all values relating to the product are nominal values.




## **EPIC® HA 16 Inserts**

### **Screw-Terminated**







Description	Plug	Receptacle
Screw-Terminated with Wire Protection Screw-Terminated without Wire Protection	10530000 10532000	10531000 10533000









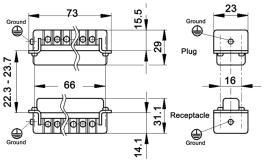
View from Cable Side



## **EPIC® HA 32 Inserts**


#### **Screw-Terminated**





All dimensions are in mm.

	Plu	gs	
⊕ €	0	( ⊕ ⊕ ⊕	6
25●	●17	9● - ● 1	
26●	●18	10 ● 0 2	
27●	●19	11 ● ● 3	- [:
28●	●20	12 ● 4	- 1
29	<b>●</b> 21	113 6 65	- 1



Description	Contacts	Plug	Receptacle
Screw-Terminated with Wire Protection	#1-16	10530000	10531000
	#17-32	10540000	10541000
Screw-Terminated without Wire Protection	#1-16	10532000	10533000
	#17-32	10542000	10543000

Compatible Housing

HA 32:
page 406

Approvals








Photographs are not to scale and are not true representations of the products in question.


For current information go to our website. If not otherwise specified, all values relating to the product are nominal values.

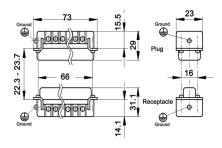
## **EPIC® HA 48 Inserts**

**Screw-Terminated** 

View from Cable Side









All dimensions are in mm.

#### Approvals










Description	Contacts	Plug	Receptacle
Screw-Terminated with Wire Protection	#1-16	10530000	10531000
	#17-32	10540000	10541000
	#33-48	10540100	10541100
Screw-Terminated without Wire Protection	#1-16	10532000	10533000
	#17-32	10542000	10543000
	#33-48	10542100	10543100

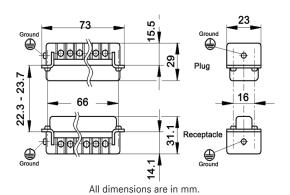
## **EPIC® HA 64 Inserts**

**Screw-Terminated** 



View from Cable Side

# Receptacles 657 658 659 660 661 662 663 18 • 19 • 20 • 21 • 22 • 23 • 24 •





Approvals









Description	Contacts	Plug	Receptacle
Screw-Terminated with Wire Protection	#1-16	10530000	10531000
	#17-32	10540000	10541000
	#33-48	10540100	10541100
	#49-64	105300LE64	105310LE64

Photographs are not to scale and are not true representations of the products in question. For current information go to our website. If not otherwise specified, all values relating to the product are nominal values.

