## Data sheet

Potentiometer, compact, 22 mm, round, metal, black, 4.7k ohm, with holder, screw terminal



Product brand name	SIRIUS ACT
Product designation	Potentiometers
Design of the product	Compact unit
Product type designation	3SU1
Product line	Metal, shiny, 22 mm
Manufacturer's article number	
<ul><li>of the supplied holder</li></ul>	3SU1550-0AA10-0AA0

Enclosure	
Number of command points	1

Actuator	
Design of the operating mechanism	Rotary knob
Manner of function of the actuating element	Infinitely variable adjustment, angle of rotation 280°
Color	
<ul> <li>of the actuating element</li> </ul>	black
Material of the actuating element	plastic
Shape of the actuating element	round
Outer diameter of the actuating element	30 mm
Maximum deflection angle [°]	280°

Front ring	
Product component front ring	No
Haldan	
Holder  Material of the holder	Metal
Material of the Holder	Wetai
General technical data	
Insulation voltage	
rated value	500 V
Degree of pollution	3
Protection class IP	IP66, IP67, IP69(IP69K)
of the terminal	IP20
Degree of protection NEMA rating	1, 2, 3, 3R, 4, 4X, 12, 13
Shock resistance	
• acc. to IEC 60068-2-27	Sinusoidal half-wave 50 g / 11 ms
Vibration resistance	
• acc. to IEC 60068-2-6	10 500 Hz: 5g
Mechanical service life (switching cycles)	
• typical	25 000
Reference code acc. to DIN EN 81346-2	S
Reference code acc. to DIN EN 61346-2	S
Connections/ Terminals	
Type of electrical connection	screw-type terminals
Type of connectable conductor cross-sections	
<ul> <li>solid with core end processing</li> </ul>	2x (0.5 0.75 mm²)
<ul> <li>solid without core end processing</li> </ul>	2x (1.0 1.5 mm²)
<ul><li>solid without core end processing</li><li>finely stranded with core end processing</li></ul>	2x (1.0 1.5 mm²) 2x (0.5 1.5 mm²)
• finely stranded with core end processing	
<ul> <li>finely stranded with core end processing</li> <li>finely stranded without core end processing</li> </ul>	2x (0.5 1.5 mm²)
<ul> <li>finely stranded with core end processing</li> <li>finely stranded without core end processing</li> <li>at AWG conductors</li> </ul>	2x (0.5 1.5 mm²) 2x (1,0 1,5 mm²)
<ul> <li>finely stranded with core end processing</li> <li>finely stranded without core end processing</li> </ul>	2x (0.5 1.5 mm²) 2x (1,0 1,5 mm²) 2x (18 14)
<ul> <li>finely stranded with core end processing</li> <li>finely stranded without core end processing</li> <li>at AWG conductors</li> </ul> Tightening torque of the screws in the bracket	2x (0.5 1.5 mm²) 2x (1,0 1,5 mm²) 2x (18 14)
<ul> <li>finely stranded with core end processing</li> <li>finely stranded without core end processing</li> <li>at AWG conductors</li> <li>Tightening torque of the screws in the bracket</li> <li>Tightening torque</li> <li>with screw-type terminals</li> </ul>	2x (0.5 1.5 mm²) 2x (1,0 1,5 mm²) 2x (18 14) 1 1.2 N·m
finely stranded with core end processing     finely stranded without core end processing     at AWG conductors  Tightening torque of the screws in the bracket  Tightening torque     with screw-type terminals  Ambient conditions	2x (0.5 1.5 mm²) 2x (1,0 1,5 mm²) 2x (18 14) 1 1.2 N·m
finely stranded with core end processing     finely stranded without core end processing     at AWG conductors  Tightening torque of the screws in the bracket  Tightening torque     with screw-type terminals  Ambient conditions  Ambient temperature	2x (0.5 1.5 mm²) 2x (1,0 1,5 mm²) 2x (18 14) 1 1.2 N·m 0.8 1 N·m
finely stranded with core end processing     finely stranded without core end processing     at AWG conductors  Tightening torque of the screws in the bracket  Tightening torque     with screw-type terminals  Ambient conditions  Ambient temperature     during operation	2x (0.5 1.5 mm²) 2x (1,0 1,5 mm²) 2x (18 14) 1 1.2 N·m 0.8 1 N·m
finely stranded with core end processing     finely stranded without core end processing     at AWG conductors  Tightening torque of the screws in the bracket  Tightening torque     with screw-type terminals  Ambient conditions  Ambient temperature     during operation     during storage	2x (0.5 1.5 mm²) 2x (1,0 1,5 mm²) 2x (18 14) 1 1.2 N·m 0.8 1 N·m
finely stranded with core end processing     finely stranded without core end processing     at AWG conductors  Tightening torque of the screws in the bracket  Tightening torque     with screw-type terminals  Ambient conditions  Ambient temperature     during operation     during storage  Environmental category during operation acc. to IEC	2x (0.5 1.5 mm²) 2x (1,0 1,5 mm²) 2x (18 14) 1 1.2 N·m  0.8 1 N·m  -25 +70 °C -40 +80 °C 3M6, 3S2, 3B2, 3C3, 3K6 (with relative air humidity of 10 95 %,
finely stranded with core end processing     finely stranded without core end processing     at AWG conductors  Tightening torque of the screws in the bracket  Tightening torque     with screw-type terminals  Ambient conditions  Ambient temperature     during operation     during storage	2x (0.5 1.5 mm²) 2x (1,0 1,5 mm²) 2x (18 14) 1 1.2 N·m 0.8 1 N·m
finely stranded with core end processing     finely stranded without core end processing     at AWG conductors  Tightening torque of the screws in the bracket  Tightening torque     with screw-type terminals  Ambient conditions  Ambient temperature     during operation     during storage  Environmental category during operation acc. to IEC 60721	2x (0.5 1.5 mm²) 2x (1,0 1,5 mm²) 2x (18 14) 1 1.2 N·m  -25 +70 °C -40 +80 °C  3M6, 3S2, 3B2, 3C3, 3K6 (with relative air humidity of 10 95 %, no condensation in operation permitted for all devices behind front
finely stranded with core end processing     finely stranded without core end processing     at AWG conductors  Tightening torque of the screws in the bracket  Tightening torque     with screw-type terminals  Ambient conditions  Ambient temperature     during operation     during storage  Environmental category during operation acc. to IEC 60721  Installation/ mounting/ dimensions	2x (0.5 1.5 mm²) 2x (1,0 1,5 mm²) 2x (18 14) 1 1.2 N·m  -25 +70 °C -40 +80 °C  3M6, 3S2, 3B2, 3C3, 3K6 (with relative air humidity of 10 95 %, no condensation in operation permitted for all devices behind front panel)
finely stranded with core end processing     finely stranded without core end processing     at AWG conductors  Tightening torque of the screws in the bracket  Tightening torque     with screw-type terminals  Ambient conditions  Ambient temperature     during operation     during storage  Environmental category during operation acc. to IEC 60721  Installation/ mounting/ dimensions  Height	2x (0.5 1.5 mm²) 2x (1,0 1,5 mm²) 2x (18 14) 1 1.2 N·m  -25 +70 °C -40 +80 °C  3M6, 3S2, 3B2, 3C3, 3K6 (with relative air humidity of 10 95 %, no condensation in operation permitted for all devices behind front panel)
finely stranded with core end processing     finely stranded without core end processing     at AWG conductors  Tightening torque of the screws in the bracket  Tightening torque     with screw-type terminals  Ambient conditions  Ambient temperature     during operation     during storage  Environmental category during operation acc. to IEC 60721  Installation/ mounting/ dimensions	2x (0.5 1.5 mm²) 2x (1,0 1,5 mm²) 2x (18 14) 1 1.2 N·m  -25 +70 °C -40 +80 °C  3M6, 3S2, 3B2, 3C3, 3K6 (with relative air humidity of 10 95 %, no condensation in operation permitted for all devices behind front panel)

Mounting diameter	22.3 mm
Positive tolerance of installation diameter	0.4 mm
Mounting height	19.4 mm
Installation width	30 mm
Installation depth	46 mm

## Certificates/ approvals

General Product Approval Declaration of Conformity Test Certificates









Miscellaneous

Type Test Certificates/Test Report

## other

Confirmation

## Further information

Information- and Downloadcenter (Catalogs, Brochures,...)

https://www.siemens.com/ic10

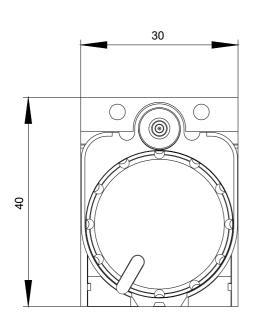
Industry Mall (Online ordering system)

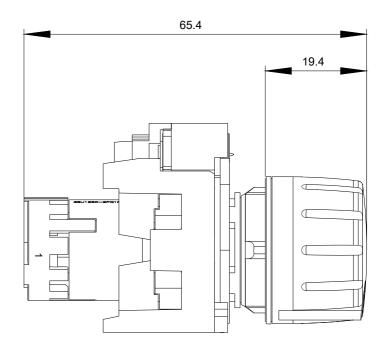
https://mall.industry.siemens.com/mall/en/en/Catalog/product?mlfb=3SU1250-2PR10-1AA0

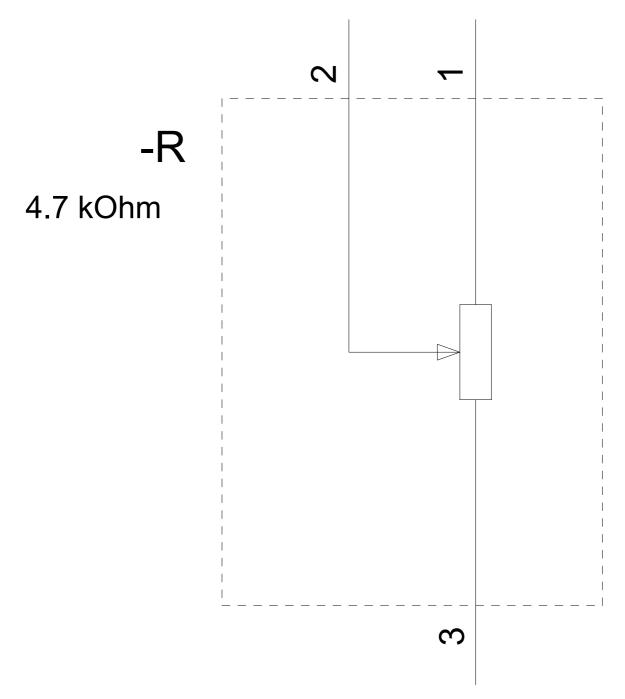
Cax online generator

Service&Support (Manuals, Certificates, Characteristics, FAQs,...) https://support.industry.siemens.com/cs/ww/en/ps/3SU1250-2PR10-1AA0

Image database (product images, 2D dimension drawings, 3D models, device circuit diagrams, EPLAN macros, ...) http://www.automation.siemens.com/bilddb/cax\_de.aspx?mlfb=3SU1250-2PR10-1AA0&lang=en







last modified: 03/10/2020