## SIEMENS

## Data sheet

## 3RT2036-1AK60



power contactor, AC-3 51 A, 22 kW / 400 V 1 NO + 1 NC, 110 V AC, 50 Hz / 120 V, 60 Hz, 3-pole, size S2, screw terminal

product brand name	SIRIUS
product designation	Power contactor
product type designation	3RT2
General technical data	
size of contactor	S2
product extension	
<ul> <li>function module for communication</li> </ul>	No
<ul> <li>auxiliary switch</li> </ul>	Yes
power loss [W] for rated value of the current	
<ul> <li>at AC in hot operating state</li> </ul>	12 W
<ul> <li>at AC in hot operating state per pole</li> </ul>	4 W
<ul> <li>without load current share typical</li> </ul>	18.5 W
insulation voltage	
<ul> <li>of main circuit with degree of pollution 3 rated value</li> </ul>	690 V
<ul> <li>of auxiliary circuit with degree of pollution 3 rated value</li> </ul>	690 V
surge voltage resistance	
<ul> <li>of main circuit rated value</li> </ul>	6 kV
<ul> <li>of auxiliary circuit rated value</li> </ul>	6 kV
maximum permissible voltage for safe isolation between coil and main contacts acc. to EN 60947-1	400 V
shock resistance at rectangular impulse	
• at AC	11.8g / 5 ms, 7.4g / 10 ms
shock resistance with sine pulse	
• at AC	18.5g / 5 ms, 11.6g / 10 ms
mechanical service life (switching cycles)	
<ul> <li>of contactor typical</li> </ul>	10 000 000
<ul> <li>of the contactor with added electronically optimized auxiliary switch block typical</li> </ul>	5 000 000
<ul> <li>of the contactor with added auxiliary switch block typical</li> </ul>	10 000 000
reference code acc. to IEC 81346-2	Q
Substance Prohibitance (Date)	01.10.2014
Ambient conditions	
installation altitude at height above sea level maximum	2 000 m
ambient temperature	
<ul> <li>during operation</li> </ul>	-25 +60 °C
during storage	-55 +80 °C
relative humidity minimum	10 %
relative humidity at 55 °C acc. to IEC 60068-2-30 maximum	95 %

Main circuit	
number of poles for main current circuit	3
number of NO contacts for main contacts	3
operating voltage	
<ul> <li>at AC-3 rated value maximum</li> </ul>	690 V
<ul> <li>at AC-3e rated value maximum</li> </ul>	690 V
operational current	
<ul> <li>at AC-1 at 400 V at ambient temperature 40 °C rated value</li> </ul>	70 A
● at AC-1	
— up to 690 V at ambient temperature 40 °C rated value	70 A
— up to 690 V at ambient temperature 60 °C rated value	60 A
• at AC-3	
— at 400 V rated value	51 A
— at 500 V rated value	51 A
— at 690 V rated value	24 A
• at AC-3e	
— at 400 V rated value	51 A
— at 500 V rated value	51 A
— at 690 V rated value	24 A
• at AC-4 at 400 V rated value	41 A
<ul> <li>at AC-5a up to 690 V rated value</li> </ul>	61.6 A
<ul> <li>at AC-5b up to 400 V rated value</li> </ul>	41.5 A
<ul> <li>at AC-6a</li> <li>— up to 230 V for current peak value n=20 rated</li> </ul>	43.2 A
value — up to 400 V for current peak value n=20 rated	43.2 A
value — up to 500 V for current peak value n=20 rated	43.2 A
value — up to 690 V for current peak value n=20 rated	24 A
value ● at AC-6a	
<ul> <li>— up to 230 V for current peak value n=30 rated value</li> </ul>	28.8 A
<ul> <li>— up to 400 V for current peak value n=30 rated value</li> </ul>	28.8 A
<ul> <li>— up to 500 V for current peak value n=30 rated value</li> </ul>	28.8 A
— up to 690 V for current peak value n=30 rated value	24 A
minimum cross-section in main circuit at maximum AC-1 rated value	25 mm <sup>2</sup>
operational current for approx. 200000 operating cycles at AC-4	
• at 400 V rated value	24 A
at 690 V rated value	20 A
operational current	
<ul> <li>at 1 current path at DC-1</li> </ul>	
— at 24 V rated value	55 A
— at 110 V rated value	4.5 A
— at 220 V rated value	1 A
— at 440 V rated value	0.4 A
— at 600 V rated value	0.25 A
<ul> <li>with 2 current paths in series at DC-1</li> </ul>	
— at 24 V rated value	55 A
— at 110 V rated value	45 A
— at 220 V rated value	5 A
— at 440 V rated value	1 A
— at 600 V rated value	0.8 A
• with 3 current paths in series at DC-1	

— at 24 V rated value	55 A
— at 110 V rated value	55 A
— at 220 V rated value	45 A
— at 440 V rated value	2.9 A
— at 600 V rated value	1.4 A
<ul> <li>at 1 current path at DC-3 at DC-5</li> </ul>	
— at 24 V rated value	35 A
— at 110 V rated value	2.5 A
— at 220 V rated value	1 A
— at 440 V rated value	0.1 A
— at 600 V rated value	0.06 A
<ul> <li>with 2 current paths in series at DC-3 at DC-5</li> </ul>	
— at 24 V rated value	55 A
— at 110 V rated value	25 A
— at 220 V rated value	5 A
— at 440 V rated value	0.27 A
— at 600 V rated value	0.16 A
• with 3 current paths in series at DC-3 at DC-5	0.1074
- at 24 V rated value	55 A
— at 24 v rated value — at 110 V rated value	55 A
- at 220 V rated value	25 A
- at 440 V rated value	0.6 A
— at 600 V rated value	0.35 A
operating power	
• at AC-2 at 400 V rated value	22 kW
• at AC-3	
— at 230 V rated value	15 kW
— at 400 V rated value	22 kW
— at 500 V rated value	30 kW
— at 690 V rated value	22 kW
• at AC-3e	
— at 400 V rated value	22 kW
— at 500 V rated value	30 kW
— at 690 V rated value	22 kW
operating power for approx. 200000 operating cycles	
at 400 V rated value	12.6 kW
at 690 V rated value	18.2 kW
operating apparent power at AC-6a	
• up to 230 V for current peak value n=20 rated value	17.2 kVA
• up to 400 V for current peak value n=20 rated value	29.9 kVA
• up to 500 V for current peak value n=20 rated value	37.4 kVA
up to 690 V for current peak value n=20 rated value	28.6 kVA
operating apparent power at AC-6a	
• up to 230 V for current peak value n=30 rated value	11.4 kVA
<ul> <li>up to 400 V for current peak value n=30 rated value</li> </ul>	19.9 kVA
<ul> <li>up to 500 V for current peak value n=30 rated value</li> </ul>	24.9 kVA
up to 690 V for current peak value n=30 rated value	28.6 kVA
short-time withstand current in cold operating state up to 40 °C	
<ul> <li>limited to 1 s switching at zero current maximum</li> </ul>	937 A; Use minimum cross-section acc. to AC-1 rated value
<ul> <li>limited to 5 s switching at zero current maximum</li> </ul>	697 A; Use minimum cross-section acc. to AC-1 rated value
<ul> <li>limited to 10 s switching at zero current maximum</li> </ul>	468 A; Use minimum cross-section acc. to AC-1 rated value
<ul> <li>limited to 30 s switching at zero current maximum</li> </ul>	282 A; Use minimum cross-section acc. to AC-1 rated value
<ul> <li>limited to 60 s switching at zero current maximum</li> </ul>	229 A; Use minimum cross-section acc. to AC-1 rated value
no-load switching frequency	
• at AC	5 000 1/h
operating frequency	
• at AC-1 maximum	1 000 1/h
• at AC-2 maximum	600 1/h
• at AC-3 maximum	800 1/h

• at AC-3e maximum	800 1/h
• at AC-4 maximum	250 1/h
Control circuit/ Control	
type of voltage of the control supply voltage	AC
control supply voltage at AC	
• at 50 Hz rated value	110 V
at 60 Hz rated value	120 V
operating range factor control supply voltage rated	
value of magnet coil at AC	0.0 4.4
• at 50 Hz	0.8 1.1
• at 60 Hz	0.8 1.1
apparent pick-up power of magnet coil at AC	040.1/4
• at 50 Hz	212 VA
• at 60 Hz	188 VA
inductive power factor with closing power of the coil	
• at 50 Hz	0.69
• at 60 Hz	0.65
apparent holding power of magnet coil at AC	10 5 1/4
• at 50 Hz	18.5 VA
• at 60 Hz	16.5 VA
inductive power factor with the holding power of the coil	
• at 50 Hz	0.36
• at 50 Hz	0.39
closing delay	
• at AC	10 80 ms
opening delay	10 00 113
• at AC	10 18 ms
	10 20 ms
arcing time control version of the switch operating mechanism	Standard A1 - A2
Auxiliary circuit	Standard AT - Az
Auxiliary circuit	
number of NC contacts for auviliary contacts	1
number of NC contacts for auxiliary contacts instantaneous contact	1
instantaneous contact	1
instantaneous contact number of NO contacts for auxiliary contacts	
instantaneous contact number of NO contacts for auxiliary contacts instantaneous contact	1
instantaneous contact number of NO contacts for auxiliary contacts instantaneous contact operational current at AC-12 maximum	1
instantaneous contact number of NO contacts for auxiliary contacts instantaneous contact operational current at AC-12 maximum operational current at AC-15	1 10 A
instantaneous contact number of NO contacts for auxiliary contacts instantaneous contact operational current at AC-12 maximum operational current at AC-15 • at 230 V rated value	1 10 A 10 A
instantaneous contact number of NO contacts for auxiliary contacts instantaneous contact operational current at AC-12 maximum operational current at AC-15 • at 230 V rated value • at 400 V rated value	1 10 A 10 A 3 A
instantaneous contact number of NO contacts for auxiliary contacts instantaneous contact operational current at AC-12 maximum operational current at AC-15 • at 230 V rated value • at 400 V rated value • at 500 V rated value	1 10 A 10 A 3 A 2 A
instantaneous contact number of NO contacts for auxiliary contacts instantaneous contact operational current at AC-12 maximum operational current at AC-15 • at 230 V rated value • at 400 V rated value • at 500 V rated value • at 690 V rated value	1 10 A 10 A 3 A 2 A
instantaneous contact number of NO contacts for auxiliary contacts instantaneous contact operational current at AC-12 maximum operational current at AC-15 • at 230 V rated value • at 400 V rated value • at 500 V rated value • at 690 V rated value operational current at DC-12	1 10 A 10 A 3 A 2 A 1 A
instantaneous contact number of NO contacts for auxiliary contacts instantaneous contact operational current at AC-12 maximum operational current at AC-15 • at 230 V rated value • at 400 V rated value • at 500 V rated value • at 690 V rated value • at 24 V rated value	1 10 A 10 A 3 A 2 A 1 A 10 A
instantaneous contact number of NO contacts for auxiliary contacts instantaneous contact operational current at AC-12 maximum operational current at AC-15 • at 230 V rated value • at 400 V rated value • at 500 V rated value • at 690 V rated value • at 24 V rated value • at 48 V rated value	1 10 A 10 A 3 A 2 A 1 A 10 A 6 A
instantaneous contact number of NO contacts for auxiliary contacts instantaneous contact operational current at AC-12 maximum operational current at AC-15 • at 230 V rated value • at 400 V rated value • at 500 V rated value • at 690 V rated value operational current at DC-12 • at 24 V rated value • at 48 V rated value • at 60 V rated value	1 10 A 10 A 3 A 2 A 1 A 10 A 6 A 6 A
instantaneous contact number of NO contacts for auxiliary contacts instantaneous contact operational current at AC-12 maximum operational current at AC-15 • at 230 V rated value • at 400 V rated value • at 500 V rated value • at 690 V rated value operational current at DC-12 • at 24 V rated value • at 48 V rated value • at 60 V rated value • at 110 V rated value	1 10 A 10 A 3 A 2 A 1 A 10 A 6 A 6 A 3 A
instantaneous contact number of NO contacts for auxiliary contacts instantaneous contact operational current at AC-12 maximum operational current at AC-15 • at 230 V rated value • at 400 V rated value • at 500 V rated value • at 690 V rated value • at 690 V rated value • at 24 V rated value • at 48 V rated value • at 48 V rated value • at 60 V rated value • at 110 V rated value • at 125 V rated value	1 10 A 10 A 3 A 2 A 1 A 10 A 6 A 6 A 3 A 2 A
instantaneous contact number of NO contacts for auxiliary contacts instantaneous contact operational current at AC-12 maximum operational current at AC-15 • at 230 V rated value • at 400 V rated value • at 500 V rated value • at 690 V rated value • at 690 V rated value • at 24 V rated value • at 48 V rated value • at 60 V rated value • at 10 V rated value • at 125 V rated value • at 220 V rated value	1 10 A 10 A 3 A 2 A 1 A 10 A 6 A 6 A 3 A 2 A 1 A
instantaneous contact number of NO contacts for auxiliary contacts instantaneous contact operational current at AC-12 maximum operational current at AC-15 • at 230 V rated value • at 400 V rated value • at 500 V rated value • at 690 V rated value • at 690 V rated value • at 24 V rated value • at 24 V rated value • at 48 V rated value • at 48 V rated value • at 40 V rated value • at 60 V rated value • at 110 V rated value • at 220 V rated value • at 600 V rated value	1 10 A 10 A 3 A 2 A 1 A 10 A 6 A 6 A 3 A 2 A 1 A
instantaneous contact number of NO contacts for auxiliary contacts instantaneous contact operational current at AC-12 maximum operational current at AC-15 • at 230 V rated value • at 400 V rated value • at 500 V rated value • at 690 V rated value operational current at DC-12 • at 24 V rated value • at 48 V rated value • at 48 V rated value • at 400 V rated value • at 20 V rated value • at 220 V rated value • at 600 V rated value • at 600 V rated value • at 600 V rated value	1 10 A 10 A 3 A 2 A 1 A 10 A 6 A 6 A 3 A 2 A 1 A 1 A 0.15 A
instantaneous contact number of NO contacts for auxiliary contacts instantaneous contact operational current at AC-12 maximum operational current at AC-15 • at 230 V rated value • at 400 V rated value • at 500 V rated value • at 690 V rated value • at 690 V rated value • at 24 V rated value • at 48 V rated value • at 48 V rated value • at 60 V rated value • at 110 V rated value • at 125 V rated value • at 600 V rated value • at 600 V rated value • at 220 V rated value	1 10 A 10 A 3 A 2 A 1 A 10 A 6 A 6 A 6 A 3 A 2 A 1 A 10 A
instantaneous contact number of NO contacts for auxiliary contacts instantaneous contact operational current at AC-12 maximum operational current at AC-15 • at 230 V rated value • at 400 V rated value • at 500 V rated value • at 690 V rated value • at 690 V rated value • at 24 V rated value • at 48 V rated value • at 48 V rated value • at 10 V rated value • at 125 V rated value • at 220 V rated value • at 600 V rated value • at 220 V rated value • at 24 V rated value • at 48 V rated value	1 10 A 10 A 3 A 2 A 1 A 10 A 6 A 6 A 3 A 2 A 1 A 10 A
instantaneous contact number of NO contacts for auxiliary contacts instantaneous contact operational current at AC-12 maximum operational current at AC-15 • at 230 V rated value • at 400 V rated value • at 500 V rated value • at 690 V rated value • at 690 V rated value • at 24 V rated value • at 48 V rated value • at 60 V rated value • at 110 V rated value • at 125 V rated value • at 220 V rated value • at 600 V rated value • at 600 V rated value • at 600 V rated value • at 24 V rated value • at 600 V rated value	1 10 A 10 A 3 A 2 A 1 A 10 A 6 A 6 A 3 A 2 A 1 A 10 A 10 A 10 A 10 A 10 A 2 A 1 A 10 A 2 A 1 A 10 A 2 A 1 A 10 A
instantaneous contact number of NO contacts for auxiliary contacts instantaneous contact operational current at AC-12 maximum operational current at AC-15 • at 230 V rated value • at 400 V rated value • at 500 V rated value • at 690 V rated value • at 690 V rated value • at 24 V rated value • at 48 V rated value • at 48 V rated value • at 60 V rated value • at 110 V rated value • at 220 V rated value • at 220 V rated value • at 220 V rated value • at 48 V rated value • at 48 V rated value • at 600 V rated value • at 600 V rated value • at 24 V rated value • at 24 V rated value • at 600 V rated value • at 200 V rated value	1 10 A 10 A 3 A 2 A 1 A 10 A 6 A 6 A 3 A 2 A 1 A 10 A 10 A 6 A 3 A 2 A 1 A 10
instantaneous contact number of NO contacts for auxiliary contacts instantaneous contact operational current at AC-12 maximum operational current at AC-15 • at 230 V rated value • at 400 V rated value • at 500 V rated value • at 690 V rated value • at 690 V rated value • at 24 V rated value • at 48 V rated value • at 48 V rated value • at 60 V rated value • at 110 V rated value • at 220 V rated value • at 220 V rated value • at 600 V rated value • at 600 V rated value • at 600 V rated value • at 24 V rated value • at 125 V rated value • at 600 V rated value • at 24 V rated value • at 24 V rated value • at 25 V rated value • at 20 V rated value	1 10 A 10 A 3 A 2 A 1 A 10 A 6 A 6 A 6 A 3 A 2 A 1 A 10 A
instantaneous contact number of NO contacts for auxiliary contacts instantaneous contact operational current at AC-12 maximum operational current at AC-15 • at 230 V rated value • at 400 V rated value • at 500 V rated value • at 690 V rated value • at 690 V rated value • at 24 V rated value • at 48 V rated value • at 48 V rated value • at 60 V rated value • at 110 V rated value • at 220 V rated value • at 600 V rated value • at 24 V rated value • at 600 V rated value • at 220 V rated value • at 24 V rated value • at 24 V rated value • at 25 V rated value • at 24 V rated value • at 20 V rated value • at 20 V rated value • at 220 V rated value	1 10 A 10 A 3 A 2 A 1 A 10 A 6 A 6 A 6 A 3 A 2 A 1 A 10 A 6 A 10 A 2 A 1 A 10 A 0 A 2 A 1 A 10 A 0 A 3 A 2 A 1 A 10 A 0 A 0 A 0 A 0 A 0 A 0 A 0 A
instantaneous contact number of NO contacts for auxiliary contacts instantaneous contact operational current at AC-12 maximum operational current at AC-15 • at 230 V rated value • at 400 V rated value • at 500 V rated value • at 690 V rated value • at 690 V rated value • at 24 V rated value • at 48 V rated value • at 48 V rated value • at 10 V rated value • at 125 V rated value • at 600 V rated value • at 600 V rated value • at 24 V rated value • at 125 V rated value • at 600 V rated value • at 220 V rated value • at 220 V rated value • at 24 V rated value • at 25 V rated value • at 20 V rated value • at 220 V rated value • at 110 V rated value • at 125 V rated value • at 220 V rated value • at 220 V rated value • at 220 V rated value	1 10 A 10 A 3 A 2 A 1 A 10 A 6 A 6 A 6 A 6 A 3 A 2 A 1 A 10 A 2 A 1 A 10 A 0.15 A 10 A 0.15 A
instantaneous contact number of NO contacts for auxiliary contacts instantaneous contact operational current at AC-12 maximum operational current at AC-15 • at 230 V rated value • at 400 V rated value • at 400 V rated value • at 600 V rated value • at 690 V rated value • at 24 V rated value • at 48 V rated value • at 60 V rated value • at 110 V rated value • at 125 V rated value • at 600 V rated value • at 24 V rated value • at 220 V rated value • at 24 V rated value • at 25 V rated value • at 20 V rated value • at 600 V rated value • at 110 V rated value • at 125 V rated value • at 100 V rated value • at 200 V rated value	1 10 A 10 A 3 A 2 A 1 A 10 A 6 A 6 A 6 A 6 A 3 A 2 A 1 A 10 A 2 A 1 A 10 A 0.15 A 10 A 0.15 A
instantaneous contact number of NO contacts for auxiliary contacts instantaneous contact operational current at AC-12 maximum operational current at AC-15 • at 230 V rated value • at 400 V rated value • at 500 V rated value • at 690 V rated value • at 690 V rated value • at 24 V rated value • at 48 V rated value • at 60 V rated value • at 110 V rated value • at 125 V rated value • at 600 V rated value • at 600 V rated value • at 220 V rated value • at 220 V rated value • at 25 V rated value • at 600 V rated value • at 220 V rated value • at 24 V rated value • at 25 V rated value • at 20 V rated value • at 48 V rated value • at 48 V rated value • at 60 V rated value • at 60 V rated value • at 60 V rated value • at 110 V rated value • at 125 V rated value • at 600 V rated value	1 10 A 10 A 3 A 2 A 1 A 10 A 6 A 6 A 6 A 6 A 3 A 2 A 1 A 10 A 2 A 1 A 10 A 0.15 A 10 A 0.15 A

a at 600 V rated value	50 A
at 600 V rated value	52 A
yielded mechanical performance [hp]	
<ul> <li>for single-phase AC motor</li> <li>at 110/120 V retact value</li> </ul>	2 hr.
— at 110/120 V rated value	3 hp
— at 230 V rated value	10 hp
for 3-phase AC motor	
— at 200/208 V rated value	15 hp
— at 220/230 V rated value	15 hp
— at 460/480 V rated value	40 hp
— at 575/600 V rated value	50 hp
contact rating of auxiliary contacts according to UL	A600 / P600
Short-circuit protection	
design of the fuse link	
for short-circuit protection of the main circuit	
<ul> <li>— with type of coordination 1 required</li> </ul>	gG: 160 A (690 V, 100 kA), aM: 80 A (690 V, 100 kA), BS88: 125 A (415 V, 80 kA)
<ul> <li>— with type of assignment 2 required</li> </ul>	gG: 80A (690V,100kA), aM: 50A (690V,100kA), BS88: 63A (415V,80kA)
<ul> <li>for short-circuit protection of the auxiliary switch required</li> </ul>	gG: 10 A (500 V, 1 kA)
Installation/ mounting/ dimensions	
mounting position	+/-180° rotation possible on vertical mounting surface; can be tilted
	forward and backward by +/- 22.5° on vertical mounting surface
fastening method	screw and snap-on mounting onto 35 mm standard mounting rail according to DIN EN 60715
side-by-side mounting	Yes
height	114 mm
width	55 mm
depth	130 mm
required spacing	
<ul> <li>with side-by-side mounting</li> </ul>	
— forwards	10 mm
— upwards	10 mm
— downwards	10 mm
— at the side	0 mm
<ul> <li>for grounded parts</li> </ul>	
— forwards	10 mm
— upwards	10 mm
— at the side	6 mm
— downwards	10 mm
<ul> <li>for live parts</li> </ul>	
— forwards	10 mm
— upwards	10 mm
— downwards	10 mm
— at the side	6 mm
Connections/ Terminals	
type of electrical connection	
for main current circuit	screw-type terminals
<ul> <li>for auxiliary and control circuit</li> </ul>	screw-type terminals
<ul> <li>at contactor for auxiliary contacts</li> </ul>	Screw-type terminals
<ul> <li>of magnet coil</li> </ul>	Screw-type terminals
type of connectable conductor cross-sections	
for main contacts	
— solid or stranded	2x (1 35 mm²), 1x (1 50 mm²)
<ul> <li>finely stranded with core end processing</li> </ul>	2x (1 25 mm <sup>2</sup> ), 1x (1 35 mm <sup>2</sup> )
at AWG cables for main contacts	2x (18 2), 1x (18 1)
connectable conductor cross-section for main	( · · · - /) · · · ( · - · · · /
contacts	
<ul> <li>finely stranded with core end processing</li> </ul>	1 35 mm²
connectable conductor cross-section for auxiliary contacts	
<ul> <li>solid or stranded</li> </ul>	0.5 2.5 mm <sup>2</sup>

- mory stranded	with core end processir	ng	0.5 2.5 mm²		
	conductor cross-sect	tions			
<ul> <li>for auxiliary con</li> </ul>	ntacts				
— solid or str	anded		2x (0.5 1.5 mm²), 2x (0.75 2.5 mm²)		
<ul> <li>finely strar</li> </ul>	nded with core end proc	essing	2x (0.5 1.5 mm²), 2x (0	).75 2.5 mm²)	
<ul> <li>at AWG cables</li> </ul>	for auxiliary contacts		2x (20 16), 2x (18 14	4)	
AWG number as coo	ded connectable cond	uctor cross			
for main contac	ts		18 1		
<ul> <li>for auxiliary con</li> </ul>			20 14		
Safety related data					
product function					
•	acc. to IEC 60947-4-1		Yes		
<ul> <li>mirror contact acc. to IEC 60947-4-1</li> <li>positively driven operation acc. to IEC 60947-5-1</li> </ul>		No			
	emand rate acc. to SN		1 000 000		
proportion of dange		01020	1000000		
		n	40 %		
<ul> <li>with low demand rate acc. to SN 31920</li> <li>with high demand rate acc. to SN 31920</li> </ul>		73 %			
	low demand rate acc. to		100 FIT		
	on the front acc. to IEC		IP20		
•	the front acc. to IEC 6		finger-safe, for vertical co	ontact from the front	
suitability for use			.ge. eare, ier verdoar de		
<ul> <li>safety-related s</li> </ul>	witching OFF		Yes		
Certificates/ approval	-				
General Product Ap					
CSA		ccc	UL		LIIL
CSA	Functional	ccc	UL		
EMC	Functional Safety/Safety of Machinery	ccc Declaration of	f Conformity	Test Certificates	LIIL
	Safety/Safety of	CCC Declaration of UK Declaration Conformity	n of	Test Certificates Special Test Certific- ate	LINL Type Test Certific ates/Test Report
EMC EMC RCM	Safety/Safety of Machinery	UK Declaratio	t CE	Special Test Certific-	LIIL Type Test Certific ates/Test Report
RCM	Safety/Safety of Machinery	UK Declaratio	t CE	Special Test Certific-	
RCM	Safety/Safety of Machinery	UK Declaratio Conformity	n of EG-Konf.	Special Test Certific-	
Marine / Shipping	Safety/Safety of Machinery Type Examination Certificate	UK Declaratio Conformity	n of EG-Konf.	Special Test Certific- ate	
Marine / Shipping Marine / Shipping Marine / Shipping Marine / Shipping	Safety/Safety of Machinery Type Examination Certificate	UK Declaratio Conformity	n of EG-Konf.	Special Test Certific- ate	

Industry Mall (Online ordering system)

https://mall.industry.siemens.com/mall/en/en/Catalog/product?mlfb=3RT2036-1AK60

Cax online generator

http://support.automation.siemens.com/WW/CAXorder/default.aspx?lang=en&mlfb=3RT2036-1AK60

Service&Support (Manuals, Certificates, Characteristics, FAQs,...)

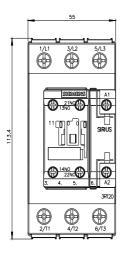
https://support.industry.siemens.com/cs/ww/en/ps/3RT2036-1AK60

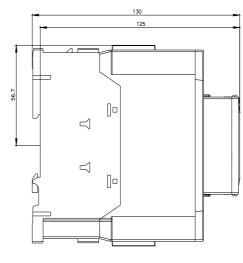
Image database (product images, 2D dimension drawings, 3D models, device circuit diagrams, EPLAN macros, ...) http://www.automation.siemens.com/bilddb/cax\_de.aspx?mlfb=3RT2036-1AK60&lang=en

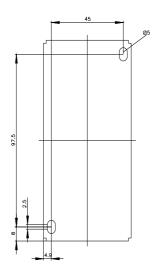
Characteristic: Tripping characteristics, I2t, Let-through current

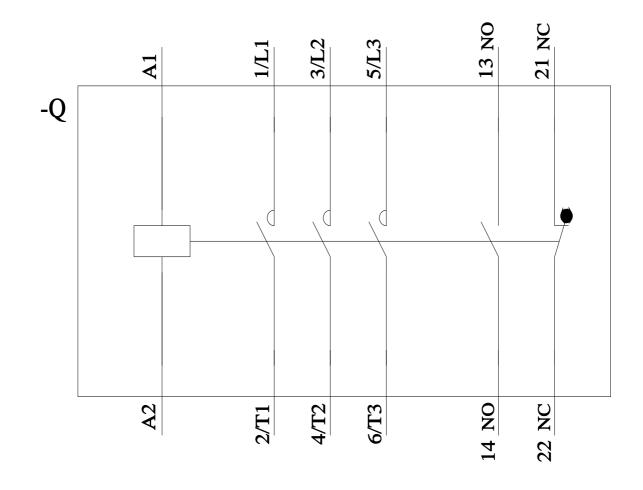
https://support.industry.siemens.com/cs/ww/en/ps/3RT2036-1AK60/char

Further characteristics (e.g. electrical endurance, switching frequency) http://www.automation.siemens.com/bilddb/index.aspx?view=Search&mlfb=3RT2036-1AK60&objecttype=14&gridview=view1









last modified:

2/15/2022 🖸