

# MOMO UPHOLSTERED PANELS

### **INTRODUCTION**

DESIGNERS 07
SOFORM PANELS 08
FABRICS 13

### MOMO PANELS

PERFECT RECTANGULAR 14
COSY ELEGANCE 20
GAME OF SQUARES 32
GEOMETRIC PLAY 38
IN CIRCLES 44

### SETS

GREY AND PINK 54

GREY AND MUSTARD 66

GREEN AND GREY 80

NAVY BLUE AND GREY 94

SELF-ASSEMBLY 110





## at home

At MOMO, we believe that true freedom begins at home and rather than a defined interior style, what really matters are the needs and lifestyles of your family members. That's why it is our goal to inspire, advise and deliver complex interior solutions -matching collections of furniture, doors, floors and decorative walls.





### **DESIGNERS**





Every day we join forces with talented creators. Thanks to their passion, upholstered decorations not only please the eyes, but fulfil their practical role.


The panel collection includes several geometric forms. They have been made with carefully selected fabrics to diversify interiors and offer great freedom of arrangement.

Upholstered headrests and recesses help to create a friendly atmosphere, and ready-made sets invite you to play with wall decorations.



### MOMO PANELS. COMFY WALL

As soft as a cushion, soft to touch just like your favourite armchair and compellingly beautiful. This description fits every wall decorated with MOMO panels. Dozens of variants and only one goal - to make you feel really comfortable in your home. Dedicated accessories will help to change the decoration into an original hanger or an inspiration board. A subtle accent or maybe the main part of a cosy arrangement? Choose your favourite shape and give your wall more meaning.



### ONE PRODUCT, MANY WORLDS

MOMO upholstered panels delight with their multiple applications. They are great as the decoration of the entire wall or when used to cover part of the wall only. They work well as a headboard or in a recesses area. Our soft to touch panels can be used anywhere you want, in the living room, in the bedroom, child's room or the hall. The wide range of shapes and sizes makes it possible to create any configuration. Play with your arrangements, combine the square with a rectangular or geometrical shape with circles. Enjoy the makeover of your favourite space.



















# TON FABRIC SCOT FABRIC GREY VELVET MATT CONTRACTOR OF THE PROPERTY OF and the supplemental supplement PETRUS FABRIC MANGO FABRIC GREY MELANGE MANGO FABRIC GREEN MELANGE 12


### **FABRICS**

A diagonal weave, stain-resistant knitted fabric with a fine structure, smooth velour with a velvet sheen or robust fabric with natural wool - there is no coincidence in the selection of fabrics.

MOMO upholstered panels captivate with their interesting looks and are comfortable to use. You can choose from 9 different fabrics in 12 colours. The upholstery may be hydrophobic, fire or abrasion resistant. Choose a solution that will fulfill your design fantasies.



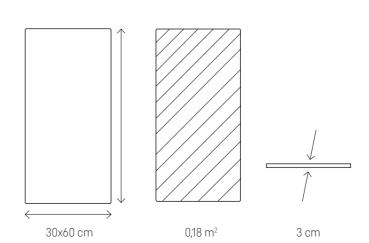




The panels have universal shapes and colours so they can easily be used to cover large wall areas, for instance in the hall. A grey composition made with grey rectangles creates a soft to touch backrest and ensures everyday comfort. Add some hooks to organise the space for coats and jackets of your nearest and dearest. Feel more comfortable and impress your guests at the very entrance.

### REGULAR 1









WIDE RANGE LIGHTNESS OF COLOURS

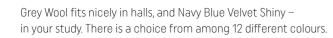





EASY MADE IN INSTALLATION POLAND

### MOMO COLOURS









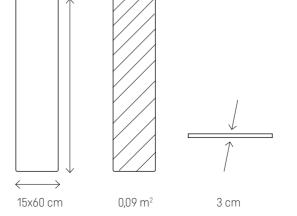
**COSY ELEGANCE** 

Elegance can take on many different faces and feels great in the company of cosiness. The slightly elongated shape of the panels offers great freedom of arrangement. You can create a unique headrest for your bed to feel comfortable during your evening reading session, while giving the impression of unusual warmth. You can easily choose the right colour to create a harmonious duet with your furniture. Here every arrangement is always a success.

### REGULAR 2















EASY

EASY MADE IN INSTALLATION POLAND

### MOMO COLOURS

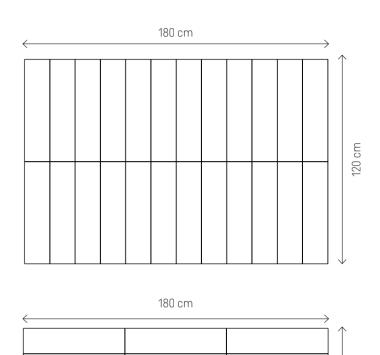


Green Melange works well in a boy's room, and Grey Velvet Matt will perfectly furnish the living room. There are many options available with which you can distinguish any space in your home.



# 26

### MOMO EXAMPLE SETS



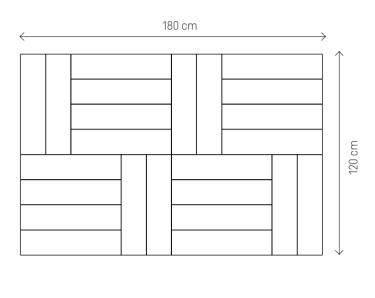
The panels can be combined in many ways.

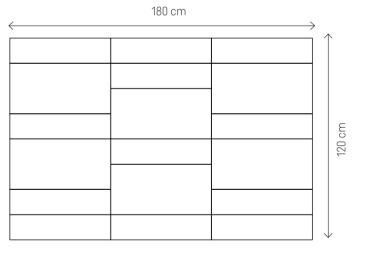
Rectangles offer the most flexibility and work well together both vertically and horizontally. Arrange them in a parallel or perpendicular manner and combine shades and fabrics. Discover the endless possibilities offered by Soform panels.



# PANEL REGULAR 2, GREEN MELANGE PANEL REGULAR 2, BOTTLE GREEN VELVET SHINY

### MOMO EXAMPLE SETS






By combining M0M0 upholstered panels you can create functional compositions. The available shapes, fabrics and shades were selected by M0M0 designers to create a perfect harmony.

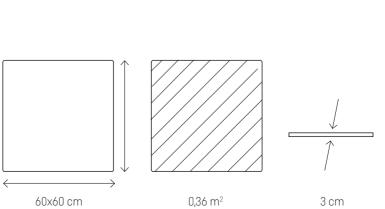


### GAME OF SQUARES

When you recall your childhood playground games and being inspired by this memory, assemble a new composition. Large square panels are a great addition to your study or study corner. Mounted above the desk they will serve as a pin board for important notes and inspirations, yet making your interior feel a bit more cosy. It is extremely easy to combine them with other panels, for example Regular 1 and Regular 2, creating a composition perfectly suited to your specific needs.

### REGULAR 3

















EASY MADE IN INSTALLATION POLAND




### MOMO COLOURS



Graphite Tweed in the dining room, or maybe Mustard Velvet Shiny in the living room? Choose the best colour for your home.



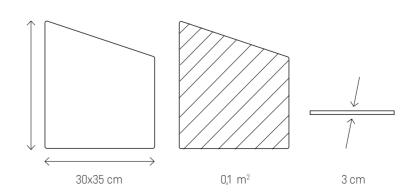


**GEOMETRIC PLAY** 

Enrich your interior with a soft backrest and a unique wall decoration in one. Slanted panels will appeal to all fans of unusual solutions. They can be used to arrange a headboard in your bedroom - such irregular composition will distinguish this personal space among others.
















EASY MADE IN INSTALLATION POLAND

### MOMO COLOURS



Beige Tweed in a subdued hallway or Velvet Shiny Bottle Green in a tasteful guest bedroom? Choose a colour that will give the right character to your space.



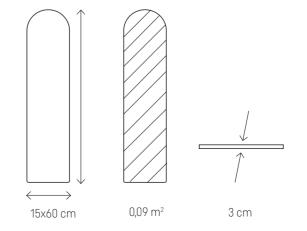


### IN CIRCLES

Do round shapes appeal more to you than edgy geometry? You can opt for panels with rounded edges, available in three variants. They will be great as decorative wall protection in your child's room, a little fence in the drawing corner or quilted panels to which your little one will be able to attach their favourite pictures. You can create your own cosy composition.











WIDE RANGE LIGHTNESS OF COLOURS





EASY MADE IN INSTALLATION POLAND

### MOMO COLOURS



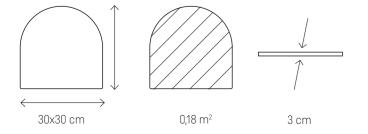
Pink Melange works well in a feminine space, and Black Velvet Matt might complete an elegant bedroom.



OVAL 2 OVAL 3







Grey Melange in the bedroom, or Light Pink Velvet Matt in a girl's room? You decide about the looks of your walls.



OF COLOURS



WIDE RANGE LIGHTNESS





EASY INSTALLATION POLAND



# MOMO SETS. JUST CHOOSE


Too much choice? Maybe you prefer to use one of the ready-made sets offered by MOMO designers.

The available sets come in 5 sizes and 4 carefully chosen colour pallets. Well thought-through composition made with our panels may become a cosy addition to the living room, bedroom or the hall. Examine all the options and make your interior unique with simple and quick solution!



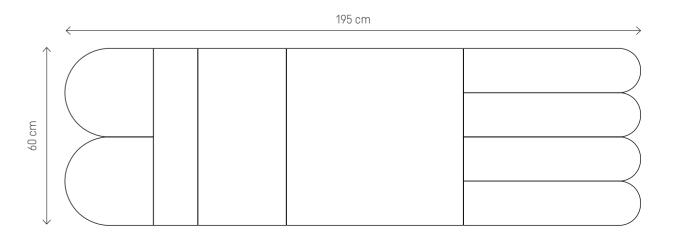
### LARGE MOMO SET OVAL GREY AND PINK

55



### ELEMENTS

OVAL 2 I Grey Velvet Matt 2 pcs.
REGULAR 2 I Beige Tweed 1 pc.
REGULAR 1 I Pink Melange 1 pc.
REGULAR 3 I Grey Wool 1 pc.
OVAL 1 I Light Pink Velvet Matt 4 pcs.



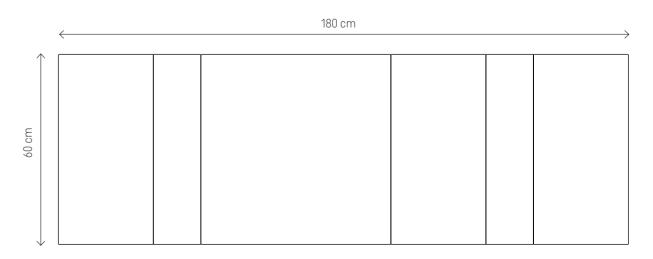
### LARGE MOMO SET REGULAR GREY AND PINK

57



### ELEMENTS

REGULAR 1 I Grey Wool 1 pc.
REGULAR 2 I Pink Melange 1 pc.
REGULAR 3 I Light Pink Velvet Matt 1 pc.
REGULAR 1 I Beige Tweed 1 pc.
REGULAR 2 I Grey Wool 1 pc.
REGULAR 1 I Pink Melange 1 pc.

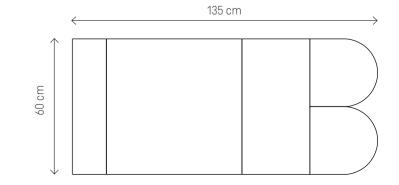


### MEDIUM-SIZE MOMO SET GREY AND PINK





OVAL 2
REGULAR 1
REGULAR 3
REGULAR 2
Pink Melange
1 pc.
1 pc.
1 pc.





### SMALL MOMO SET GREY AND PINK



### ELEMENTS

OVAL 2 | Light Pink Velvet Matt | 1 pc.
REGULAR 2 | Grey Wool | 1 pc.
OVAL 2 | Pink Melange | 1 pc.



# THE FIELD GUIDE 15 TYPOGRAPHY TYPEFACES MINE URSAN LANDSCAPE ATTENTION! Notes, photos or souvenirs can be attached to the panels with pine or drawing pins. It is quick and easy to have all your importan belongings anywhere you want.

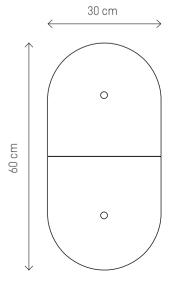
### MINI MOMO SET **GREY AND PINK**





OVAL 3 | Light Pink Velvet Matt | 1 pc.OVAL 3 | Grey Wool | 1 pc.

ELEMENTS



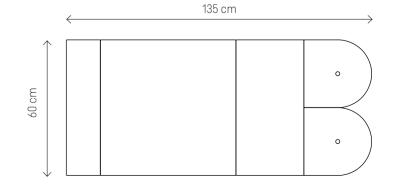


### MEDIUM-SIZE MOMO SET GREY AND MUSTARD






REGULAR 2 | Black Velvet Matt
REGULAR 3 | Grey Melange
REGULAR 1 | BeigeTweed
OVAL 3 | Mustard Velvet Shiny
2 pc.



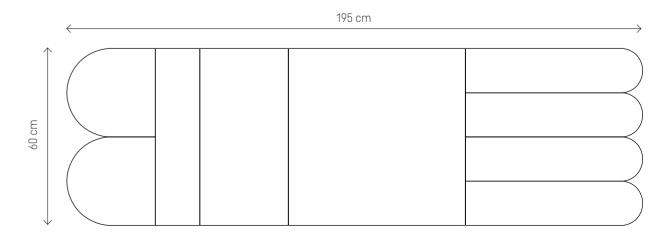
### LARGE MOMO SET OVAL GREY AND MUSTARD

71



### ELEMENTS

OVAL 2 I Grey Melange 2 pcs.
REGULAR 2 I Black Velvet Matt 1 pc.
REGULAR 1 I Grey Wool 1 pc.
REGULAR 3 I Beige Tweed 1 pc.
OVAL 1 I Mustard Velvet Shiny 4 pcs.



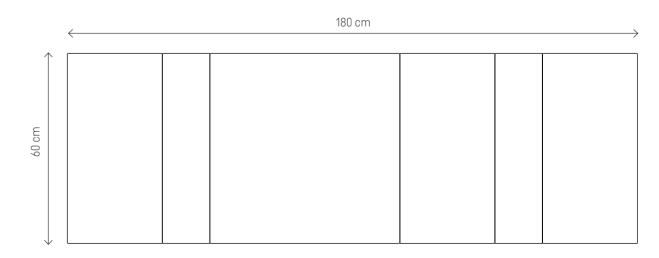
# LARGE MOMO SET REGULAR GREY AND MUSTARD

73



# ELEMENTS

REGULAR 1 | Mustard Velvet Shiny
REGULAR 2 | Black Velvet Matt
REGULAR 3 | Grey Melange
REGULAR 1 | Beige Tweed
REGULAR 2 | Black Velvet Matt
REGULAR 1 | Grey Wool
1pc.
REGULAR 1 | Grey Wool
1pc.

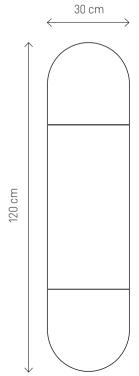




# 76

# SMALL MOMO SET GREY AND MUSTARD

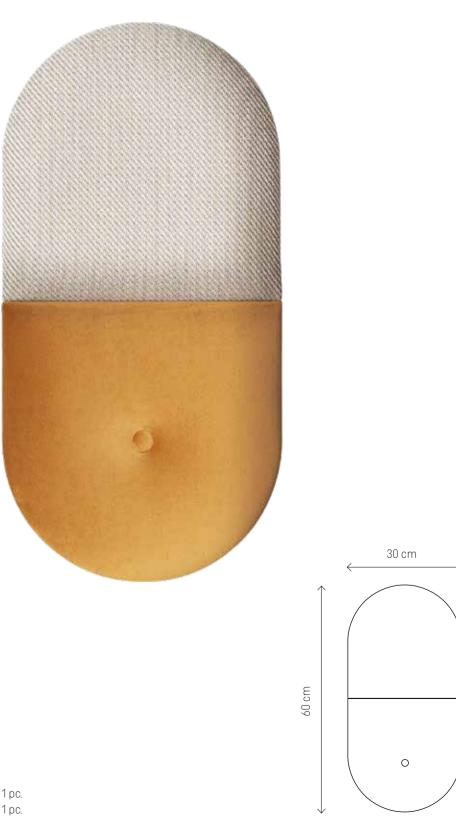




# ELEMENTY


OVAL 2 | Black Velvet Matt 1 pc.
REGULAR 2 | Mustard Velvet Shiny 1 pc.
OVAL 2 | Beige Tweed 1 pc.

# MINI MOMO SET GREY AND MUSTARD



OVAL 2 | Beige TweedOVAL 3 | Mustard Velvet Shiny1 pc.





# ATTENTION! The panels can be equipped with hooks to hang your handbag or a charger. A metal hook should be placed between the chosen panels before they are attached to the wall.

# MINI MOMO SET GREEN AND GREY

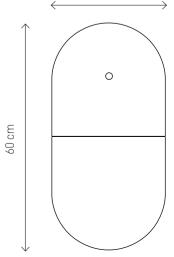





OVAL 3 | Bottle Green Velvet Shiny 1 pc.


ELEMENTS

OVAL 2 | Green Melange 1 pc.



30 cm



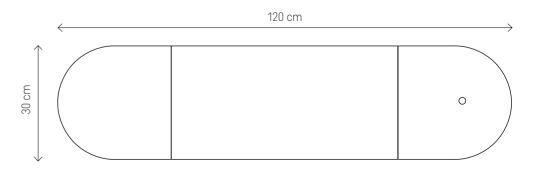


# SMALL MOMO SET GREEN AND GREY




# ELEMENTS

OVAL 2 | Bottle Green Velvet Shiny 1pc.
REGULAR 2 | Green Melange 1pc.
OVAL 3 | Grey Velvet Matt 1pc.



87

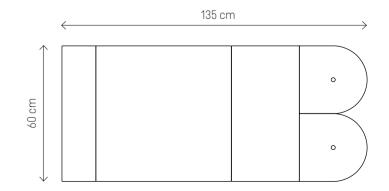


# MEDIUM-SIZE MOMO SET GREEN AND GREY




# ELEMENTS

REGULAR 2 I Grey Velvet Matt 1pc.
REGULAR 3 I Green Melange 1pc.
REGULAR 1 I Beige Tweed 1pc.
OVAL 3 I Bottle Green Velvet Shiny 2 pcs.



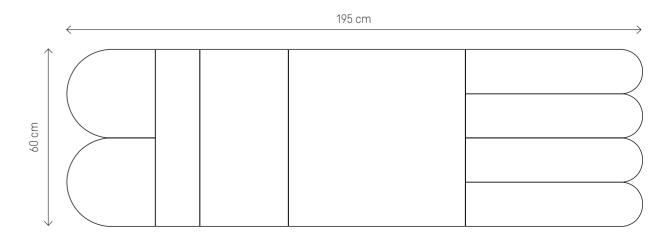
# LARGE MOMO SET OVAL GREEN AND GREY

91



# ELEMENTS

OVAL 2 | I Bottle Green Velvet Shiny
REGULAR 2 | I Green Melange
REGULAR 1 | I Grey Velvet Matt
REGULAR 3 | Beige Tweed
OVAL 1 | I Green Melange
4 pcs.



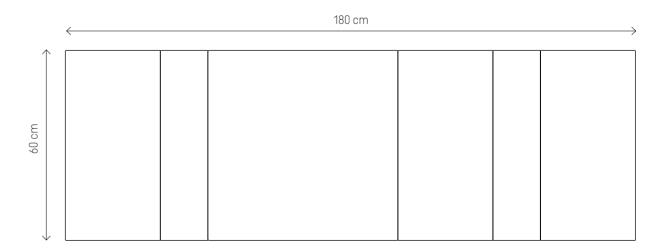
# LARGE MOMO SET REGULAR GREEN AND GREY

93



# ELEMENTS


REGULAR 1 | Grey Velvet Matt 1 pc.
REGULAR 2 | Bottle Green Velvet Shiny 1 pc.
REGULAR 3 | Green Melange 1 pc.
REGULAR 1 | Beige Tweed 1 pc.
REGULAR 2 | Grey Velvet Matt 1 pc.
REGULAR 1 | Green Melange 1 pc.





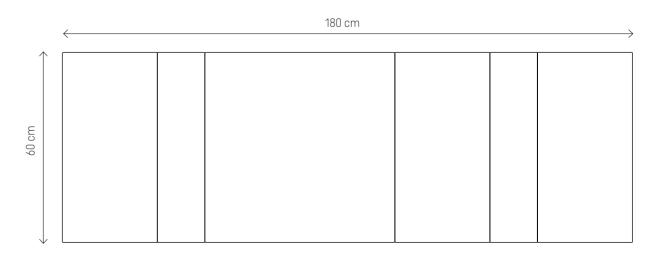
# LARGE MOMO SET REGULAR NAVY BLUE AND GREY

97




# ELEMENTS

REGULAR 1 I Grey Velvet Matt 1 pc.
REGULAR 2 I Navy Blue Velvet Shiny 1 pc.
REGULAR 3 I Beige Tweed 1 pc.
REGULAR 2 I Grey Velvet Matt 1 pc.
REGULAR 1 I Navy Blue Velvet Shiny 1 pc.



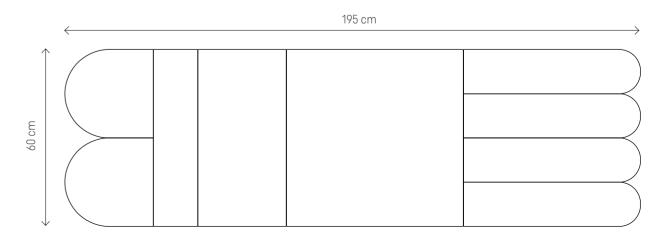
# LARGE MOMO SET OVAL NAVY BLUE AND GREY

99



# ELEMENTS

OVAL 2 | I Grey Velvet Matt
REGULAR 2 | I Navy Blue Velvet Shiny
REGULAR 1 | I Beige Tweed
REGULAR 3 | Graphite Tweed
OVAL 1 | I Navy Blue Velvet Shiny
4 pcs.







# SMALL MOMO SET NAVY BLUE AND GREY



# ELEMENTS

OVAL 2 | Beige Tweed 1 pc.
REGULAR 2 | Graphite Tweed 1 pc.
OVAL 3 | Navy Blue Velvet Shiny 1 pc.

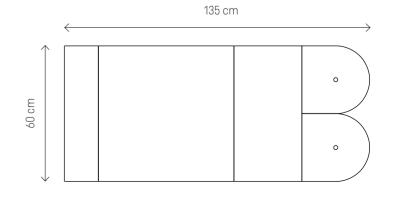


# MEDIUM-SIZE MOMO SET NAVY BLUE AND GREY




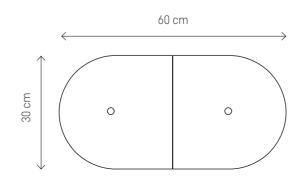
# ELEMENTS

REGULAR 2 | Beige Tweed 1 pc.
REGULAR 3 | Graphite Tweed 1 pc.
REGULAR 1 | Grey Velvet Matt 1 pc.
OVAL 3 | Navy Blue Velvet Shiny 2 pcs.



# MINI MOMO SET NAVY BLUE AND GREY






# ELEMENTS

OVAL 3 | Beige TweedOVAL 3 | Navy Blue Velvet Shiny1 pc.





# **GREY AND PINK**

### LARGE OVAL SET



OVAL 2 I REGULAR 2 I REGULAR 1 I REGULAR 3 I OVAL 1

195x60 cm

### LARGE REGULAR SET



REGULAR 1 I REGULAR 2 I REGULAR 3 I REGULAR 1 I REGULAR 2 I REGULAR 1 180x60 cm

### MEDIUM-SIZE SET



REGULAR 2 REGULAR 3 REGULAR 1 OVAL 2

60x135 cm

### SMALL SET MINI SET



30x60 cm

OVAL 2 REGULAR 1 OVAL 2

30x120 cm

SMALL SET

# **GREEN AND GREY**

### LARGE OVAL SET



OVAL 2 I REGULAR 2 I REGULAR 1 I REGULAR 3 I OVAL 1

195x60 cm

### LARGE REGULAR SET



REGULAR 1 I REGULAR 2 I REGULAR 3 I REGULAR 1 I REGULAR 2 I REGULAR 1 180x60 cm

MEDIUM-SIZE SET



REGULAR 2 REGULAR 3 REGULAR 1 OVAL 2 60x135 cm



SMALL SET

OVAL 2 REGULAR 1 OVAL 2

MINI SET

OVAL 3 OVAL 3 30x60 cm

30x120 cm

# **GREY AND MUSTARD**

### LARGE OVAL SET



OVAL 2 | REGULAR 2 | REGULAR 1 | REGULAR 3 | OVAL 1

195x60 cm

### LARGE REGULAR SET



REGULAR 1 I REGULAR 2 I REGULAR 3 I REGULAR 1 I REGULAR 2 I REGULAR 1

# 180x60 cm

# MEDIUM-SIZE SET



REGULAR 2 REGULAR 3 REGULAR 1 OVAL 2 60x135 cm



# MINI SET



OVAL 2 REGULAR 1 OVAL 2

30x120 cm

NAVY BLUE AND GREY



OVAL 2 I REGULAR 2 I REGULAR 1 I REGULAR 3 I OVAL 1

195x60 cm

# LARGE REGULAR SET



REGULAR 1 I REGULAR 2 I REGULAR 3 I REGULAR 1 I REGULAR 2 I REGULAR 1 180x60 cm

# MEDIUM-SIZE SET



REGULAR 2 REGULAR 3 REGULAR 1 OVAL 2 60x135 cm

# SMALL SET

MINI SET

OVAL 3

OVAL 3

30x60 cm



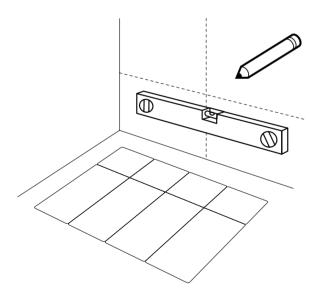
OVAL 2 REGULAR 1 OVAL 2

30x120 cm


# SELF-ASSEMBLY READY IN FEW MINUTES

MOMO upholstered panels are installed quickly, non-invasively and clean. Pick the fragment of the wall, draw support lines, add some glue to the panel and press it against the wall. Velcro tape can be used instead of glue. Place the tape on the back of the panel, take off the protection film and place the panel against the previously drawn lines.

Clean the wall. Place the arrangement on the floor. Draw a horizontal and a vertical line.

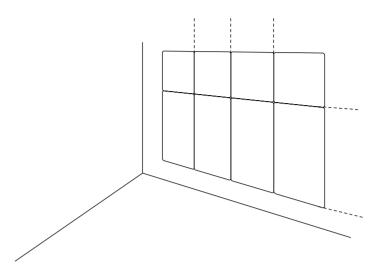


Add glue or place Velcro tape to the panel.




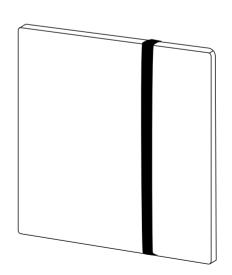


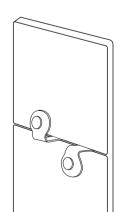
Glue according to the drawing, pressing the panels against the surface. You have limited time to correct the arrangement.



Place the elastic bands on the chosen panels before you glue the panels to the wall.







Detailed manual can be found inside the package and on our website.



MOMO WALLS Wallset Poland Oginskiego 2, 85-092 Bydgoszcz Poland

# momowalls.com