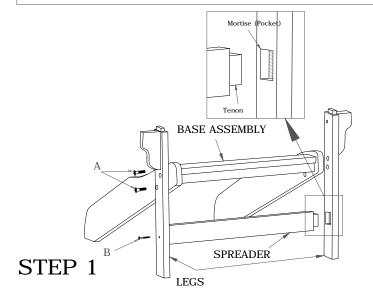
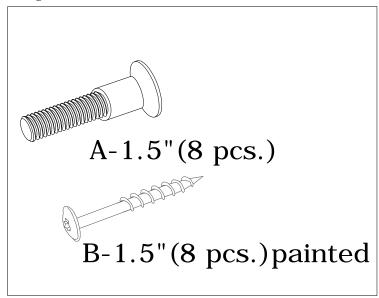
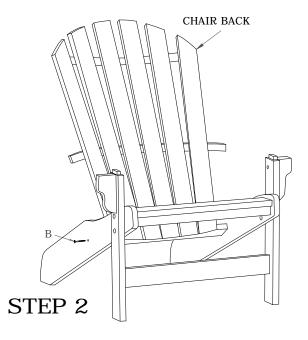
COASTAL ADIRONDACK CHAIR



Attach Spreader tenon into mortise (pocket) on Leg Assemblies and attach with screws (B) as shown. Bolt legs to Base Assembly using bolts (A).



AD-0102

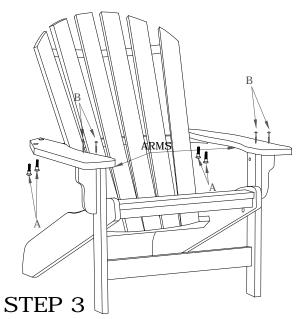


Tenons on the Back Assembly will fit into mortise (pocket) in Base Assembly. Attach with Screws (B) as shown).

LIST OF PARTS
Back Assembly (1)
Base Assembly (1)
Leg Assemblies (2)
Spreader (1)
Arms (1R) (1L)
Chair Bolts "A" (8)
Colored Screws "B" (8)
Insert Bit Tool (1)

BREEZESTA to

Recycled Poly Furniture



Attach Arms to front Legs from the top using screws (B). Bolt Arm Assemblies to Back Assembly using Bolts (A) as shown.