

Devon

1 Way Pressure Balance Shower Mixer - Wall Mount - 1"

Features

- Pressure balance rough-in valve 1 way.
- Possibility of converting the system into a two way through a bathtub spout with diverter.
- Shut-off valves and integrated anti-return valves
- Temperature and flow limiter incorporated in cartridge.
- Pressure balance cartridge adjust inlet pressure fluctuations
- Pressure balance cartridge prevent scalding, cold water supply stops when cold water pressure fail.
- Maximun outlet temperature and flow can be limited.
- Minimun working pressure: 20 Psi (1.4 Bar)
- Maximun working pressure: 125 Psi (8 bar)
- Recommended working pressure: 45 Psi (3 Bar)
- Maximun test pressure: 500 Psi (35 Bar)
- Hot water inlet max. temperature: 180°F (80°C)
- Water inlet and outlet threads: Male 1/2 in. NPT

Material

- Premium material construction with metal handle ensures reliability and durability.
- BATHONOMY finishes resist corrosion and tarnishing.
- Brass

Dimensions

• W: 5.31" * H: 5.31" * D: 3"

Weight

• 3.3 lb.



Codes/Standards COF.SHM.DEV.01.00.BR.PCH

BATHONOMY Faucet Lifetime Limited Warranty

See website for detailed warranty information.

Available Colors/Finishes
Color tiles intended for reference only.

Color Code Description BNI Brushed Nickel MBL Matt Black PCH Polished Chrome SBR Satin Brass

Codes / Standards compliance:



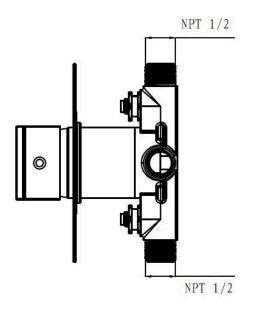
Uniform Plumbing Code (UPC) National Plumbing Code of Canada ASME A112.18.1-2018 / CSA B125.1-18 / ASSE 1016

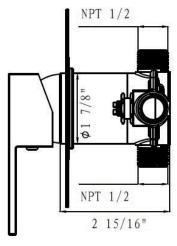


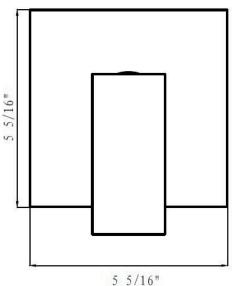
IAPMO file number: 8659 (for more info visit: http://pld.iapmo.org/default.aspx)
SKU for iapmo search LTA1010

Devon

1 Way Pressure Balance Shower Mixer - Wall Mount - 1"







Technical Information

All product dimensions are nominal.

Shower head included: No Shower arm: No

Notes

Install the product according to the installation guide.