

ASME A112.18.1 / CSA B125.1 NSF61, NSF372



# Devon 2-Way Hand Shower And Head Included Complete Shower Set - Wall Mount - 8" Brass/Polished Chrome



#### **COMPONENTS:**

- •Shower arm wall mount 15 in. length.
- Shower head 8 in. slim design with sharp nozzles.
- •Connector with swivel holder.
- Hand shower square with square silicone nozzles.
- •Hose 5 feet.
- •Shower mixer rough-in valve with trim.



#### Working pressure:

- •Min: 20 PSI (1.5 bar)
- •Max: 125 PSI (8 bar)
- •Recommended: 45 PSI (3 bar)
- Hot water inlet max. temperature: 180 °F (80 °C)
- •Water inlet threads: 1/2 NPT male
- Full brass

#### Trim features:

- •Square design
- •Full brass

#### Connector features:

- Square design with swivel holder for hand shower.
- •NPT 1/2 in. inlet. G 1/2 in. outlet

#### Hose features:

- ·Length 60 in.
- •Stainless Steel construction.
- •NPT 1/2 in. inlet

## Hand shower features:

- ·Square design.
- •Only rain function.
- •1.8 Gpm
- •G1/2 in. Inlet.
- •Silicone square nozzles easy to clean.
- ABS construction.

# Shower head features:

- •Thin design (0.2 in. / 5 mm)
- •G 1/2 in. female inlet
- •Full rain spray single function
- •1.8 Gpm @ 80 PSI
- Made in stainless steel.

#### Shower arm features:

- ·Wall mount.
- •NPT 1/2 in. inlet . G 1/2 in. outlet
- •15" length
- •Full brass construction.
- •Material: Brass
- •Finish/Color: Brushed Nickel

#### Dimensions:

Weight: 10.7 lb.

COLOR CODE DESCRIPTION



PCH

POLISHED CHROME



# Luk2

Shower Arm Wall Mount - 16"

#### **Features**

Elegant and modern shower arm from our Luk 2 family. With a flat design it is specially designed for large showers. The shield is attached to the tube that makes it more elegant.

- Shower arm.
- NPT 1/2 in. inlet
- G 1/2 in. outlet
- Rustproof: Yes



- Premium material construction with metal handle ensures reliability and durability.
- BATHONOMY finishes resist corrosion and tarnishina.
- Brass construction

# **Dimensions**

• W: 16" \* H: 1.25" \* D: 1.25"

# Weight

• 1 lb.



# Codes/Standards COF.SHA.DEV.15.75.BR.BNI

# **BATHONOMY Faucet Lifetime Limited Warranty** See website for detailed warranty

information.

# **Available Colors/Finishes** Color tiles intended for reference only.

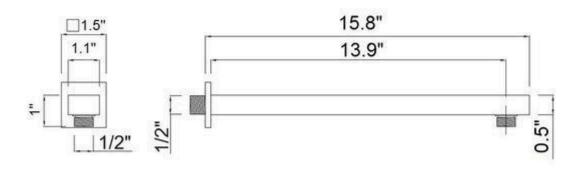
# Color Code Description **Brushed Nickel** BNI MBL Matt Black PCH Polished Chrome SBR Satin Brass



Codes / Standards compliance: Uniform Plumbing Code (UPC) National Plumbing Code of Canada ASME A112.18.1-2018 / CSA B125.1-18 / ASSE 1016 IAPMO file number: 8659 (for more info visit: http://pld.iapmo.org/ default.aspx) SKU for iapmo search LTA1010

# Luk2

Shower Arm Wall Mount - 16"



**Technical Information** All product dimensions are nominal.

**Notes**Install the product according to the installation guide.



Sharp Nozzles Shower Hea Wall Or Ceiling Mount - 8"

#### **Features**

Modern shower head of our Devon family, a family of components for your shower with a square and modern design that will delight your daily shower. This family covers everything you need to build your bathroom area: mixers, heads, hand showers, connectors, tub spout, etc. Available in different finishes and sizes.

- Shower head
- Thin design (5mm / 0.2 in.)
- G 1/2 in. inlet
- Silicone sharp nozzles easy to clean
- 1.8 Gpm
- Rustproof: Yes




- Premium material construction with metal handle ensures reliability and durability.
- BATHONOMY finishes resist corrosion and tarnishing.
- Stainless steel construction

# **Dimensions**

• W: 8" \* H: 0.2" \* D: 8"

# Weight

• 2.4 lb.





Codes/Standards COF.SHH.DEV.08.00.SS.PSS

BATHONOMY Faucet Lifetime Limited Warranty
See website for detailed warranty information.

Available Colors/Finishes
Color tiles intended for reference only.

Color	Code	Description
	BSS	Brushed Stainless Steel
	MBL	Matt Black
	PSS	Polished Stainless Steel
	SBR	Satin Brass



Codes / Standards compliance: Uniform Plumbing Code (UPC)

National Plumbing Code of Canada

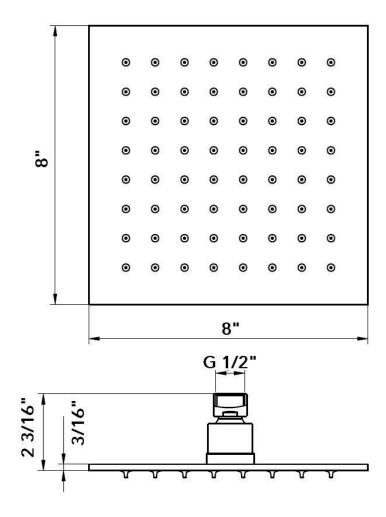
ASME A112.18.1-2018 / CSA B125.1-18 / ASSE 1016

IAPMO file number: 8659 (for more info visit: http://pld.iapmo.org/

default.aspx)

SKU for iapmo search LTA1010

Sharp Nozzles Shower Hea Wall Or Ceiling Mount - 8"



**Technical Information**All product dimensions are nominal.

#### Notes

Install the product according to the installation guide.

Hand Shower Holder Connetor Wall Mount - 3"

#### **Features**

Modern hand shower hose holder with connector of our Devon family, a family of components for your shower with a square and modern design that will delight your daily shower. This family covers everything you need to build your bathroom area: mixers, heads, hand showers, connectors, tub spout, etc. Available in different finishes and functions.

- Hose connector with holder
- Adjustable scutcheon
- NPT 1/2 in. inlet
- G 1/2 in. outlet

#### Material

- Premium material construction with metal handle ensures reliability and durability.
- BATHONOMY finishes resist corrosion and tarnishing.
- Brass construction

#### **Dimensions**

• W: 3" \* H: 2.36" \* D: 3.25"

# Weight

• 1.7 lb.



# Codes/Standards

COF.HHC.DEV.03.00.BR.PCH

# BATHONOMY Faucet Lifetime Limited Warranty

See website for detailed warranty information.

# Available Colors/Finishes

Color tiles intended for reference only.

# BNI Brushed Nickel MBL Matt Black

Color Code Description

PCH Polished Chrome

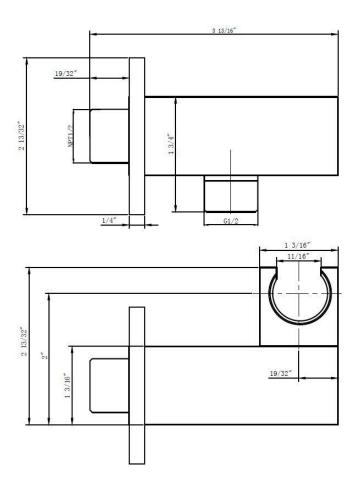
SBR Satin Brass



Codes / Standards compliance: Uniform Plumbing Code (UPC)
National Plumbing Code of Canada
ASME A112.18.1-2018 / CSA B125.1-18 / ASSE 1016
IAPMO file number: 8659 (for more info visit: http://pld.iapmo.org/default.aspx)

SKU for iapmo search LTA1010

Hand Shower Holder Connetor Wall Mount - 3"



**Technical Information** All product dimensions are nominal.

**Notes**Install the product according to the installation guide.



# ShowerComplements

Hand Shower Hose Wall Mount - 5"

#### **Features**

Traditional and modern hand shower hose of our Shower Complements family, a family of components where you will find what you need to complete the installation of your shower. Available in different finishes.

- Hand shower hose
- 60 in. length
- Round connector on each end.
- Rubber washer on the bracket connector to prevent slipping.
- NPT 1/2 in. inlet and outlet connections.

# Material

- Premium material construction with metal handle ensures reliability and durability.
- BATHONOMY finishes resist corrosion and tarnishing.
- Stainless steel construction

#### **Dimensions**

• W: 120" \* / Ø: 0.5"

# Weight

• 0.3 lb.



Codes/Standards COF.HHO.SCO.05.00.SS.PCH

BATHONOMY Faucet Lifetime Limited Warranty
See website for detailed warranty information.

Available Colors/Finishes Color tiles intended for reference only.

Color	Code	Description
	BNI	Brushed Nickel
	MBL	Matt Black
	PCH	Polished Chrome
	SBR	Satin Br



Codes / Standards compliance: Uniform Plumbing Code (UPC)
National Plumbing Code of Canada
ASME A112.18.1-2018 / CSA B125.1-18 / ASSE 1016
IAPMO file number: 8659 (for more info visit: http://pld.iapmo.org/default.aspx)
SKU for iapmo search LTA1010



Hand Shower Wall Mount - 1"

#### **Features**

Modern hand shower of our Devon family, a family of components for your shower with a square and modern design that will delight your daily shower. This family covers everything you need to build your bathroom area: mixers, heads, tubes, connectors, tub spout, etc. Available in different finishes and functions.

- Hand shower
- Only rain function
- 1.8 Gpm.
- G 1/2" inlet

#### Material

- Premium material construction with metal handle ensures reliability and durability.
- BATHONOMY finishes resist corrosion and tarnishing.
- Brass construction
- Silicone sharp nozzle easy to clean.

## **Dimensions**

• W: 1.12" \* H: 8.25" \* D: 1.12"

# Weight

• 0.3 lb.



Codes/Standards COF.HSH.DEV.01.00.AB.PCH

BATHONOMY Faucet Lifetime Limited Warranty
See website for detailed warranty information.

Available Colors/Finishes Color tiles intended for reference only.

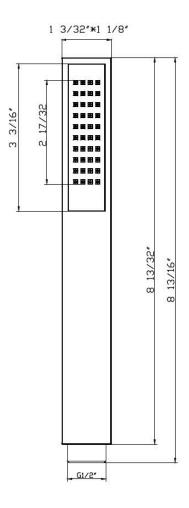
Color	Code	Description
	BNI	Brushed Nickel
	MBL	Matt Black
	PCH	Polished Chrome
	SBR	Satin Brass



Codes / Standards compliance: Uniform Plumbing Code (UPC)
National Plumbing Code of Canada
ASME A112.18.1-2018 / CSA B125.1-18 / ASSE 1016
IAPMO file number: 8659 (for more info visit: http://pld.iapmo.org/default.aspx)
SKU for iapmo search LTA1010



**Hand Shower** Wall Mount - 1"



**Technical Information** All product dimensions are nominal.

**Notes**Install the product according to the installation guide.



2 Way Pressure Balance Shower Mixer - Wall Mount - 2"



information.



Codes/Standards COF.SHM.DEV.02.00.BR.PCH

**BATHONOMY Faucet Lifetime Limited Warranty**See website for detailed warranty

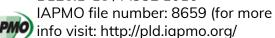
**Available Colors/Finishes** Color tiles intended for reference only.

# Color Code Description BNI Brushed Nickel MBL Matt Black PCH Polished Chrome SBR Satin Brass

# Codes / Standards compliance:



Uniform Plumbing Code (UPC) National Plumbing Code of Canada ASMF A112.18.1-2018 / CSA B125.1-18 / ASSE 1016



info visit: http://pld.iapmo.org/ default.aspx)

SKU for iapmo search LTA1010

#### **Features**

- Pressure balance rough-in valve with 2 way diverter.
  - -Two way selectable through a diverter
- Shut-off valves and integrated anti-return valves.
  - -Temperature and flow limiter incorporated in cartridge.
- Pressure balance cartridge adjust inlet pressure fluctuations.
- Pressure balance cartridge prevent scalding, cold water supply stops when cold water pressure fail.
- Maximun outlet temperature and flow can be limited.
- Minimun working pressure: 20 Psi (1.4 Bar).
- Maximun working pressure: 125 Psi (8 bar).
- Recommended working pressure: 45 Psi (3
- Maximun test pressure: 500 Psi (35 Bar)
- Hot water inlet max. temperature: 180°F
- Water inlet and outlet threads: Male 1/2 in. NPT

### Material

- Premium material construction with metal handle ensures reliability and durability.
- BATHONOMY finishes resist corrosion and tarnishina.
- Brass

#### **Dimensions**

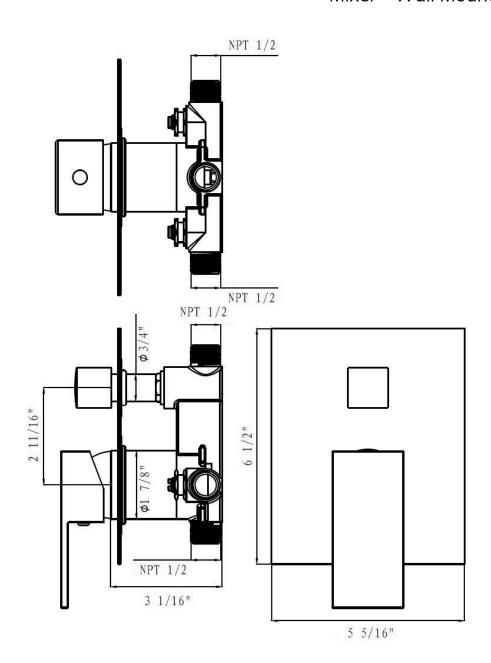
• W: 5.31" \* H: 6.31" \* D: 3"

# Weight

4.4 lb.



2 Way Pressure Balance Shower Mixer - Wall Mount - 2"



# **Technical Information**

All product dimensions are nominal.

Shower head included: No Shower arm: No

# Notes

Install the product according to the installation guide.