Shower Arm - 14"

Features

Modern shower arm of our Metro family, a family of components for your shower with a round and modern design that will delight your daily shower. This family covers everything you need to build your bathroom area: mixers, heads, hand showers, connectors, tub spout, etc. Available in different finishes and functions.

- Shower arm.
- NPT 1/2 in. inlet
- G 1/2 in. outlet



- Premium material construction with metal handle ensures reliability and durability.
- BATHONOMY finishes resist corrosion and tarnishing.
- Brass construction
- With back flow prevention check valve

Dimensions

H: 3.5" * D: 14" / Ø: 0.93"

Weight

• 1.1 lb.



Codes/Standards
COF.SHA.MTO.14.00.BR.PNI

BATHONOMY Faucet Lifetime Limited Warranty

See website for detailed warranty information.

Available Colors/Finishes
Color tiles intended for reference only.

Color Code Description

BNI Brushed Nickel

MBL Matt Blac

PCH Polished Chrome

SBR Satin Brass

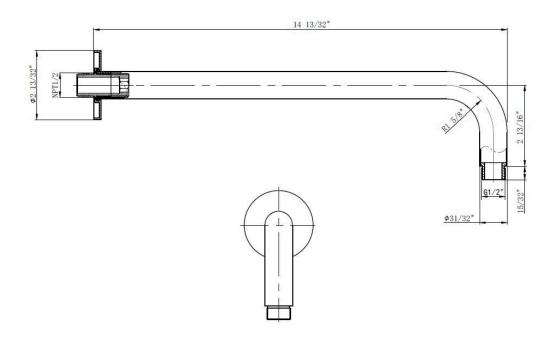
PNI Polished Nickel



Codes / Standards compliance: Uniform Plumbing Code (UPC)
National Plumbing Code of Canada
ASME A112.18.1-2018 / CSA B125.1-18 / ASSE 1016
IAPMO file number: 8659 (for more info visit: http://pld.iapmo.org/default.aspx)

SKU for iapmo search LTA1010

Shower Arm - 14"



Technical Information

All product dimensions are nominal.

Notes Install the product according to the installation guide.



Sharp Nozzles Shower Hea Wall Or Ceiling Mount - 8"

Features

Modern shower head of our Metro family, a family of components for your shower with a round and modern design that will delight your daily shower. This family covers everything you need to build your bathroom area: mixers, heads, hand showers, connectors, tub spout, etc. Available in different finishes and sizes.

- Shower head
- Thin design (5mm / 0.2 in.)
- G 1/2 in. inlet
- Silicone sharp nozzles easy to clean
- 1.8 Gpm
- Rustproof: Yes

Material

- Premium material construction with metal handle ensures reliability and durability.
- BATHONOMY finishes resist corrosion and tarnishing.
- Stainless steel construction

Dimensions

H: 0.2" * / Ø: 8"

Weight

• 2.2 lb.





Codes/Standards COF.SHH.MTO.08.00.SS.PNI

BATHONOMY Faucet Lifetime Limited Warranty
See website for detailed warranty information.

Available Colors/Finishes Color tiles intended for reference only.

Color Code Description BNI Brushed Nickel MBL Matt Blac PCH Polished Chrome SBR Satin Brass PNI Polished Nickel



Codes / Standards compliance: Uniform Plumbing Code (UPC)
National Plumbing Code of Canada
ASME A113 18 1 2018 / CSA B135 1 18 / ASSE 1016

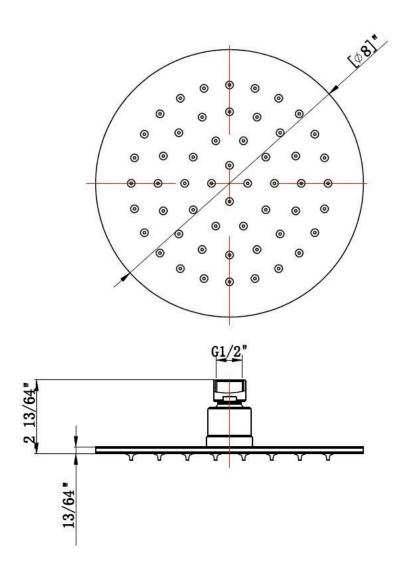
ASME A112.18.1-2018 / CSA B125.1-18 / ASSE 1016

IAPMO file number: 8659 (for more info visit: http://pld.iapmo.org/

default.aspx)

SKU for iapmo search LTA1010

Sharp Nozzles Shower Hea Wall Or Ceiling Mount - 8"



Technical InformationAll product dimensions are nominal.

Notes

Install the product according to the installation guide.



2 Way Pressure Balance Shower Mixer - Wall Mount - 2"





Codes/Standards COF.SHM.MTO.02.00.BR.PNI

BATHONOMY Faucet Lifetime Limited Warranty See website for detailed warranty information.

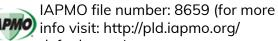
Available Colors/Finishes
Color tiles intended for reference only.

Color Code Description BNI Brushed Nickel MBL Matt Blac PCH Polished Chrome SBR Satin Brass PNI Polished Nickel

Codes / Standards compliance:



Uniform Plumbing Code (UPC) National Plumbing Code of Canada ASME A112.18.1-2018 / CSA B125.1-18 / ASSE 1016



default.aspx)

SKU for iapmo search LTA1010

Features

- Pressure balance rough-in valve with 2 way diverter.
 - -Two way selectable through a diverter
- Shut-off valves and integrated anti-return valves.
 - -Temperature and flow limiter incorporated in cartridge.
- Pressure balance cartridge adjust inlet pressure fluctuations.
- Pressure balance cartridge prevent scalding, cold water supply stops when cold water pressure fail.
- Maximun outlet temperature and flow can be limited.
- Minimun working pressure: 20 Psi (1.4 Bar).
- Maximun working pressure: 125 Psi (8 bar).
- Recommended working pressure: 45 Psi (3 Bar).
- Maximun test pressure: 500 Psi (35 Bar)
- Hot water inlet max. temperature: 180°F (80°C)
- Water inlet and outlet threads: Male 1/2 in. NPT

Material

- Premium material construction with metal handle ensures reliability and durability.
- BATHONOMY finishes resist corrosion and tarnishing.
- Brass

Dimensions

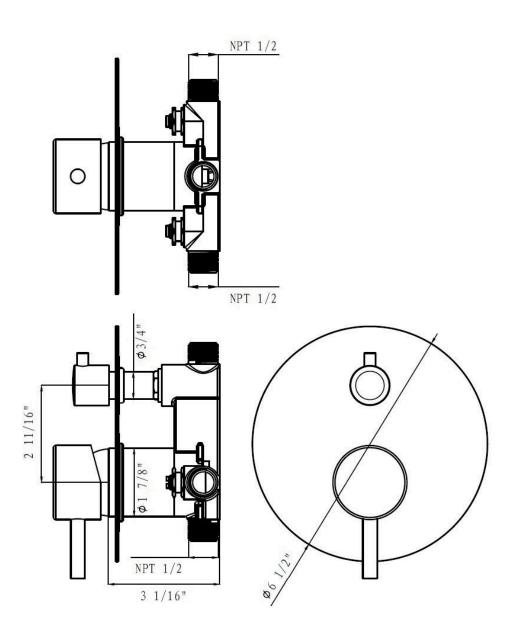
• D: 3" * Ø: 6.5"

Weight

• 4.1 lb.



2 Way Pressure Balance Shower Mixer - Wall Mount - 2"



Technical Information

All product dimensions are nominal.

Shower head included: No Shower arm: No

Notes

Install the product according to the installation guide.



Hand Shower Holder Connetor Wall Mount - 3"

Features

Modern hand shower hose holder with connector of our Metro family, a family of components for your shower with a round and modern design that will delight your daily shower. This family covers everything you need to build your bathroom area: mixers, heads, hand showers, connectors, tub spout, etc. Available in different finishes and functions.

- Hose connector with holder
- Adjustable scutcheon
- NPT 1/2 in. inlet
- G 1/2 in. outlet

Material

- Premium material construction with metal handle ensures reliability and durability.
- BATHONOMY finishes resist corrosion and tarnishing.
- Brass construction

Dimensions

• W: 2.87" * H: 2.37" * D: 3.12" / Ø: 1.25"

Weight

• 1.0 lb.



Codes/Standards
COF.HHC.MTO.03.00.BR.PNI

BATHONOMY Faucet Lifetime Limited Warranty

See website for detailed warranty information.

Available Colors/Finishes Color tiles intended for reference only.

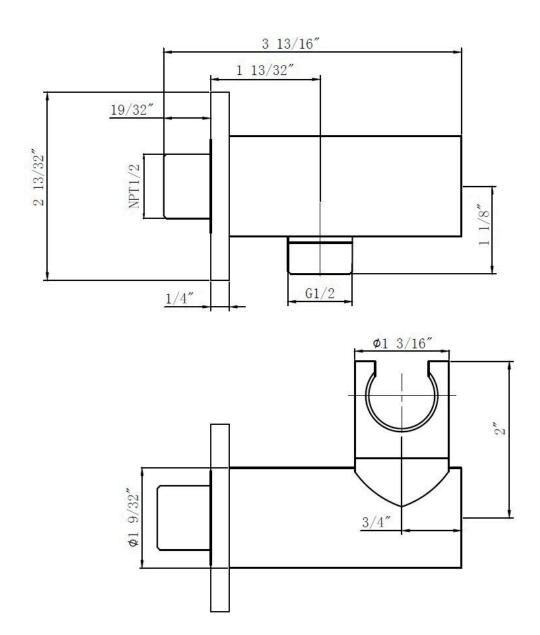
PNI Polished Nickel

Color Code Description BNI Brushed Nickel MBL Matt Blac PCH Polished Chrome SBR Satin Brass



Codes / Standards compliance: Uniform Plumbing Code (UPC)
National Plumbing Code of Canada
ASME A112.18.1-2018 / CSA B125.1-18 / ASSE 1016
IAPMO file number: 8659 (for more info visit: http://pld.iapmo.org/default.aspx)
SKU for iapmo search LTA1010

Hand Shower Holder Connetor Wall Mount - 3"



Technical Information

All product dimensions are nominal.

Notes

Install the product according to the installation guide.



ShowerComplements

Hand Shower Hose Wall Mount - 5"

Features

Traditional and modern hand shower hose of our Shower Complements family, a family of components where you will find what you need to complete the installation of your shower. Available in different finishes.

- Hand shower hose
- 60 in. length
- Round connector on each end.
- Rubber washer on the bracket connector to prevent slipping.
- NPT 1/2 in. inlet and outlet connections.

Material

- Premium material construction with metal handle ensures reliability and durability.
- BATHONOMY finishes resist corrosion and tarnishing.
- Stainless steel construction

Dimensions

• W: 120" * / Ø: 0.5"

Weight

• 0.3 lb.



Codes/Standards COF.HHO.SCO.05.00.SS.PNI

BATHONOMY Faucet Lifetime Limited Warranty See website for detailed warranty information.

Available Colors/Finishes
Color tiles intended for reference only.

BNI Brushed Nickel

MBL Matt Blac

PCH Polished Chrome

SBR Satin Brass

PNI Polished Nickel



Codes / Standards compliance: Uniform Plumbing Code (UPC)
National Plumbing Code of Canada
ASME A112.18.1-2018 / CSA B125.1-18 / ASSE 1016
IAPMO file number: 8659 (for more info visit: http://pld.iapmo.org/default.aspx)
SKU for iapmo search LTA1010



Hand Shower Wall Mount - 1"

Features

Modern hand shower of our Metro family, a family of components for your shower with a round and modern design that will delight your daily shower. This family covers everything you need to build your bathroom area: mixers, heads, tubes, connectors, tub spout, etc. Available in different finishes and function.

- Hand shower
- Only rain function
- 1.8 Gpm.
- G 1/2" inlet

Material

- Premium material construction with metal handle ensures reliability and durability.
- BATHONOMY finishes resist corrosion and tarnishing.
- Brass construction
- Silicone sharp nozzle easy to clean.

Dimensions

H: 9" * / Ø: 0.93"

Weight

• 0.6 lb.



Codes/Standards
COF.HSH.MTO.01.00.BR.PNI

BATHONOMY Faucet Lifetime Limited Warranty
See website for detailed warranty information.

Available Colors/Finishes Color tiles intended for reference only.

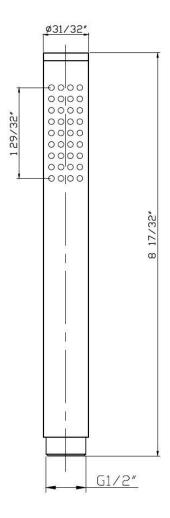
Color Code Description BNI Brushed Nickel MBL Matt Blac PCH Polished Chrome SBR Satin Brass PNI Polished Nickel



Codes / Standards compliance: Uniform Plumbing Code (UPC)
National Plumbing Code of Canada
ASME A112.18.1-2018 / CSA B125.1-18 / ASSE 1016
IAPMO file number: 8659 (for more info visit: http://pld.iapmo.org/default.aspx)
SKU for iapmo search LTA1010



Hand Shower Wall Mount - 1"



Technical Information All product dimensions are nominal.

NotesInstall the product according to the installation guide.