

Luk2

Shower Arm Wall Mount - 16"

Features

Elegant and modern shower arm from our Luk 2 family. With a flat design it is specially designed for large showers. The shield is attached to the tube that makes it more elegant.

- Shower arm.
- NPT 1/2 in. inlet
- G 1/2 in. outlet
- Rustproof: Yes



- Premium material construction with metal handle ensures reliability and durability.
- BATHONOMY finishes resist corrosion and tarnishina.
- Brass construction

Dimensions

• W: 16" * H: 1.25" * D: 1.25"

Weight

• 1 lb.



Codes/Standards COF.SHA.DEV.15.75.BR.BNI

BATHONOMY Faucet Lifetime Limited Warranty See website for detailed warranty

information.

Available Colors/Finishes Color tiles intended for reference only.

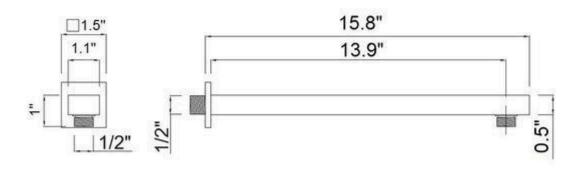
Color Code Description **Brushed Nickel** BNI MBL Matt Black PCH Polished Chrome SBR Satin Brass



Codes / Standards compliance: Uniform Plumbing Code (UPC) National Plumbing Code of Canada ASME A112.18.1-2018 / CSA B125.1-18 / ASSE 1016 IAPMO file number: 8659 (for more info visit: http://pld.iapmo.org/ default.aspx) SKU for iapmo search LTA1010

Luk2

Shower Arm Wall Mount - 16"



Technical Information All product dimensions are nominal.

NotesInstall the product according to the installation guide.



Sharp Nozzles Shower Hea Wall Or Ceiling Mount - 8"

Features

Modern shower head of our Devon family, a family of components for your shower with a square and modern design that will delight your daily shower. This family covers everything you need to build your bathroom area: mixers, heads, hand showers, connectors, tub spout, etc. Available in different finishes and sizes.

- Shower head
- Thin design (5mm / 0.2 in.)
- G 1/2 in. inlet
- Silicone sharp nozzles easy to clean
- 1.8 Gpm
- Rustproof: Yes




- Premium material construction with metal handle ensures reliability and durability.
- BATHONOMY finishes resist corrosion and tarnishing.
- Stainless steel construction

Dimensions

• W: 8" * H: 0.2" * D: 8"

Weight

• 2.4 lb.





Codes/Standards COF.SHH.DEV.08.00.SS.PSS

BATHONOMY Faucet Lifetime Limited Warranty
See website for detailed warranty information.

Available Colors/Finishes
Color tiles intended for reference only.

Color	Code	Description
	BSS	Brushed Stainless Steel
	MBL	Matt Black
	PSS	Polished Stainless Steel
	SBR	Satin Brass



Codes / Standards compliance: Uniform Plumbing Code (UPC)

National Plumbing Code of Canada

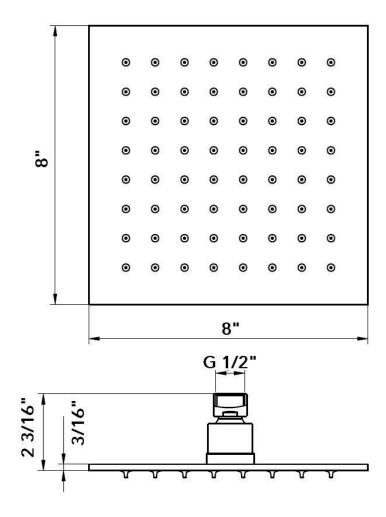
ASME A112.18.1-2018 / CSA B125.1-18 / ASSE 1016

IAPMO file number: 8659 (for more info visit: http://pld.iapmo.org/

default.aspx)

SKU for iapmo search LTA1010

Sharp Nozzles Shower Hea Wall Or Ceiling Mount - 8"



Technical InformationAll product dimensions are nominal.

Notes

Install the product according to the installation guide.

Hand Shower Holder Connetor Wall Mount - 3"

Features

Modern hand shower hose holder with connector of our Devon family, a family of components for your shower with a square and modern design that will delight your daily shower. This family covers everything you need to build your bathroom area: mixers, heads, hand showers, connectors, tub spout, etc. Available in different finishes and functions.

- Hose connector with holder
- Adjustable scutcheon
- NPT 1/2 in. inlet
- G 1/2 in. outlet

Material

- Premium material construction with metal handle ensures reliability and durability.
- BATHONOMY finishes resist corrosion and tarnishing.
- Brass construction

Dimensions

• W: 3" * H: 2.36" * D: 3.25"

Weight

• 1.7 lb.



Codes/Standards

COF.HHC.DEV.03.00.BR.PCH

BATHONOMY Faucet Lifetime Limited Warranty

See website for detailed warranty information.

Available Colors/Finishes

Color tiles intended for reference only.

BNI Brushed Nickel MBL Matt Black

Color Code Description

PCH Polished Chrome

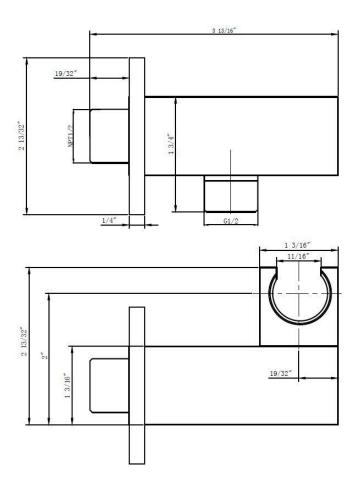
SBR Satin Brass



Codes / Standards compliance: Uniform Plumbing Code (UPC)
National Plumbing Code of Canada
ASME A112.18.1-2018 / CSA B125.1-18 / ASSE 1016
IAPMO file number: 8659 (for more info visit: http://pld.iapmo.org/default.aspx)

SKU for iapmo search LTA1010

Hand Shower Holder Connetor Wall Mount - 3"



Technical Information All product dimensions are nominal.

NotesInstall the product according to the installation guide.



ShowerComplements

Hand Shower Hose Wall Mount - 5"

Features

Traditional and modern hand shower hose of our Shower Complements family, a family of components where you will find what you need to complete the installation of your shower. Available in different finishes.

- Hand shower hose
- 60 in. length
- Round connector on each end.
- Rubber washer on the bracket connector to prevent slipping.
- NPT 1/2 in. inlet and outlet connections.

Material

- Premium material construction with metal handle ensures reliability and durability.
- BATHONOMY finishes resist corrosion and tarnishing.
- Stainless steel construction

Dimensions

• W: 120" * / Ø: 0.5"

Weight

• 0.3 lb.



Codes/Standards COF.HHO.SCO.05.00.SS.PCH

BATHONOMY Faucet Lifetime Limited Warranty
See website for detailed warranty information.

Available Colors/Finishes Color tiles intended for reference only.

Color	Code	Description
	BNI	Brushed Nickel
	MBL	Matt Black
	PCH	Polished Chrome
	SBR	Satin Br



Codes / Standards compliance: Uniform Plumbing Code (UPC)
National Plumbing Code of Canada
ASME A112.18.1-2018 / CSA B125.1-18 / ASSE 1016
IAPMO file number: 8659 (for more info visit: http://pld.iapmo.org/default.aspx)
SKU for iapmo search LTA1010



Hand Shower Wall Mount - 1"

Features

Modern hand shower of our Devon family, a family of components for your shower with a square and modern design that will delight your daily shower. This family covers everything you need to build your bathroom area: mixers, heads, tubes, connectors, tub spout, etc. Available in different finishes and functions.

- Hand shower
- Only rain function
- 1.8 Gpm.
- G 1/2" inlet
- With back flow prevention check valve

Material

- Premium material construction with metal handle ensures reliability and durability.
- BATHONOMY finishes resist corrosion and tarnishing.
- Brass construction
- Silicone sharp nozzle easy to clean.

Dimensions

Weight: 1.12" * H: 8.25" * D: 1.12"

• 0.3 lb.



Codes/Standards COF.HSH.DEV.01.00.AB.PCH

BATHONOMY Faucet Lifetime Limited Warranty See website for detailed warranty information.

Available Colors/Finishes Color tiles intended for reference only.

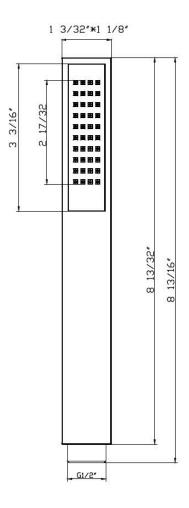
Color	Code	Description
	BNI	Brushed Nickel
	MBL	Matt Black
	PCH	Polished Chrome
	SBR	Satin Brass



Codes / Standards compliance: Uniform Plumbing Code (UPC)
National Plumbing Code of Canada
ASME A112.18.1-2018 / CSA B125.1-18 / ASSE 1016
IAPMO file number: 8659 (for more info visit: http://pld.iapmo.org/default.aspx)
SKU for iapmo search LTA1010



Hand Shower Wall Mount - 1"



Technical Information All product dimensions are nominal.

NotesInstall the product according to the installation guide.



2 Way Pressure Balance Shower Mixer - Wall Mount - 2"



information.



Codes/Standards COF.SHM.DEV.02.00.BR.PCH

BATHONOMY Faucet Lifetime Limited WarrantySee website for detailed warranty

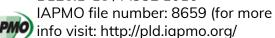
Available Colors/Finishes Color tiles intended for reference only.

Color Code Description BNI Brushed Nickel MBL Matt Black PCH Polished Chrome SBR Satin Brass

Codes / Standards compliance:



Uniform Plumbing Code (UPC) National Plumbing Code of Canada ASMF A112.18.1-2018 / CSA B125.1-18 / ASSE 1016



info visit: http://pld.iapmo.org/ default.aspx)

SKU for iapmo search LTA1010

Features

- Pressure balance rough-in valve with 2 way diverter.
 - -Two way selectable through a diverter
- Shut-off valves and integrated anti-return valves.
 - -Temperature and flow limiter incorporated in cartridge.
- Pressure balance cartridge adjust inlet pressure fluctuations.
- Pressure balance cartridge prevent scalding, cold water supply stops when cold water pressure fail.
- Maximun outlet temperature and flow can be limited.
- Minimun working pressure: 20 Psi (1.4 Bar).
- Maximun working pressure: 125 Psi (8 bar).
- Recommended working pressure: 45 Psi (3
- Maximun test pressure: 500 Psi (35 Bar)
- Hot water inlet max. temperature: 180°F
- Water inlet and outlet threads: Male 1/2 in. NPT

Material

- Premium material construction with metal handle ensures reliability and durability.
- BATHONOMY finishes resist corrosion and tarnishina.
- Brass

Dimensions

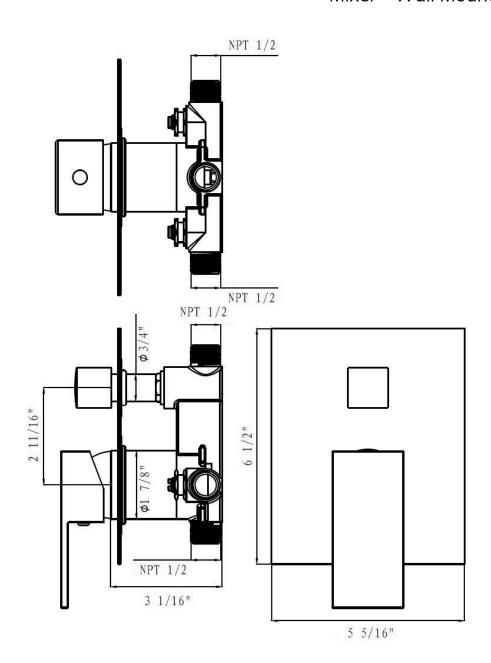
• W: 5.31" * H: 6.31" * D: 3"

Weight

4.4 lb.



2 Way Pressure Balance Shower Mixer - Wall Mount - 2"



Technical Information

All product dimensions are nominal.

Shower head included: No Shower arm: No

Notes

Install the product according to the installation guide.