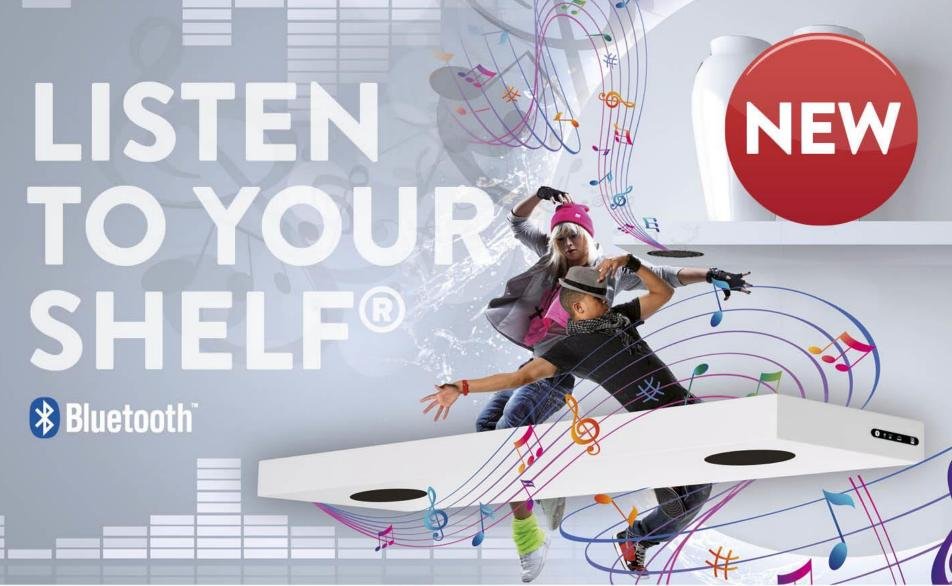


DURALINE WIRELESS STEREO SPEAKER SHELF





DURALINE SHELF (80x23,5x3,8cm) **AND WIRELESS SPEAKERS IN ONE!**





STREAM YOUR MUSIC FROM ANY BLUETOOTH ENABLED DEVICE!



BLUETOOTH® 3.0 TECHNOLOGY

Play your music from any Bluetooth® enabled device. RF range up to 10mtr.

60 WATT SPEAKERS

Two 60W pmpo (20W RMS) stereo speakers please your ears.

GREAT BATTERY LIFE

Listen to your tunes all day. The 3,7v Li-on battery ensures up to 24 hrs of play time.

RECHARGEABLE

Rechargeable by USB cable. 2m USB-MicroUSB cable supplied.

LOADING CAPACITY

Up to 25kg loading capacity.



SPECIFICATIONS DURALINE WIRELESS STEREO SPEAKER SHELF



AVAILABLE COLOURS:

Matt Black PVC Matt White Lacquered



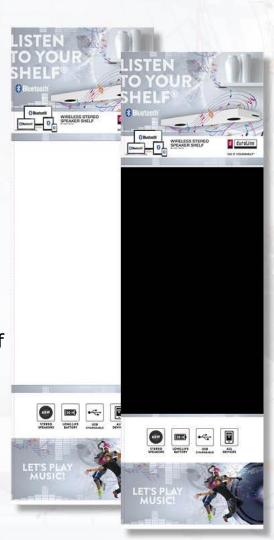
COMMERCIAL PACKING:

Attractive colour box.

WHAT'S INCLUDED:

- Wireless Stereo Speaker Shelf
- Mounting materials
- 2mtr Charge cable
- Manual







DURALINE WIRELESS STEREO SPEAKER SHELF





DURALINE WIRELESS STEREO SPEAKER SHELF



UNIQUE DISPLAY CONCEPT

Order 2 master cartons (16 shelves) and receive an unique free standing floor display **FREE** (140cm high) with your first order.

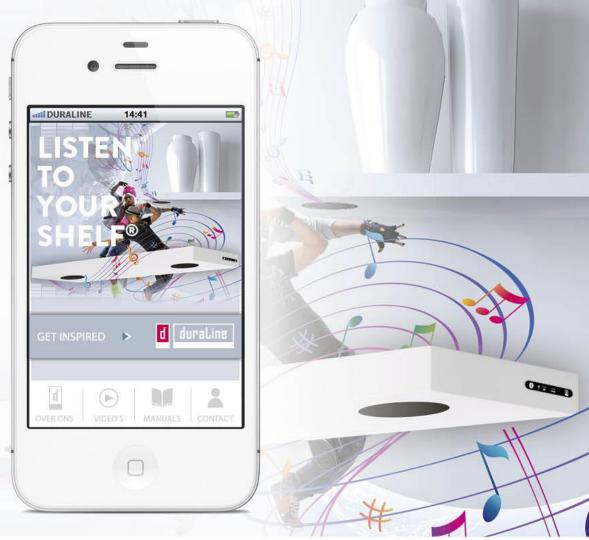


DURALINE WIRELESS STEREO SPEAKER SHELF

RESPONSIVE WEBSITE

A website with all information about the speaker shelf and the latest consumer promotions will be made.

www.listentoyourshelf.com



DURALINE WIRELESS STEREO SPEAKER SHELF



CONSUMER PROMOTIONS

Social media promotions on facebook will generate "buzz" around this new product.

Send us your selfie with your shelfy and win!



DURALINE WIRELESS STEREO SPEAKER SHELF







DURALINE WIRELESS STEREO SPEAKER SHELF



Status Light USB charging

Multifunction

Button

port

OPERATING INSTRUCTIONS

The multifunction button controls:

- Power On/Off,
- 2. Bluetooth Pairing
- 3. Play & Pause of music.

1. Power On/Off: Push & hold the button for 3 seconds to turn the shelf ON & OFF,

ON: The status light will turn blue and you will hear the welcome sound.

OFF: You will hear the Goodbye tone and the shelf and status light will turn off.

Reconnection: When you turn on the shelf again the shelf will reconnect to the same paired | Bluetooth device as before.

Note: After disconnecting the Bluetooth device, the shelf will automatically turn off after 5 minutes non use.

2. Bluetooth Pairing; press the switch button for 6 seconds. The blue status light will flash fast. Check the Bluetooth function on your mobile device and search for XS008.

When making the connection the status light will stop flashing and you will hear a ping tone. Note: If not paired with a device the shelf will stay in the Bluetooth pairing mode for 5 minutes.

3. Play & Pause of music: press the multifunction button once pause your music once again to continue listening.

Rechargeable battery: the build-in Li-on battery ensures 24 hours of playtime. When the battery needs recharging you will hear an battery warning sound "ding-dong".

Recommended charging time is 8 hours to be full.

Note: For maximum battery life, recharge only when the battery warning sound "ding-dong" has been heard.

Charging the shelf.

Recharging can be done using the supplied 2mtr USB charging cable with any standard **USB charger** (5V/1A) normally supplied with most Bluetooth devices (phone, tablet, laptop). You can continue music playback during recharging.

Note: When charging the status light is red. And turns off when the battery is fully charged.





