

SPEC ANY TECH.CONFIGURE YOUR FIT.

Accessories

PRO Accessories™ are add-on SKUs that fulfill both general and highly-unique installation requirements for physical security projects. Specifying the appropriate accessories ensures dealers have all the parts & pieces they need in the field for successful installations. Each SKU has been proven to match both Pedestal PRO and OEM requirements.

PRODUCT OPTIONS

- Neck extensions
- Buffer plates (RFID)
- Anchors/bolt kits
- Fans
- Heaters
- Light kits
- Locks & keys
- Gaskets
- Retrofitting wall plates
- Breakaway baseplates


Areas of Use

- General Mounting
- Special Applications











Neck Extensions

Extend a pedestal's reach











Buffer Plates

Minimize signal interference when mounting RFID devices on metal surfaces















45PLA-PRO-001-HDP

46PLA-PRO-001-HDP

57PLA-PRO-001-HDP

CS-ABP-0505

CS-ABP-1212

CS-ABP-1313

Anchors/Bolt Kits

Mount a stanchion securely to ground with these proven methods



















L-BOLT-500

STUD-ANCHOR-500

STUD-ANCHOR-625

SHIM-KIT-001

66TOW-EMER-01-304

66TOW-EMER-02-304

SHEAR-625

Optional Parts

FAN



ACC-FAN-001-304 Cool your pedestal or housing

HEATER



ACC-HEA-001-304 Heat your pedestal or housing

LED



Heat your pedestal or housing

LOCK



CAM-LOCKS-PRO Replacement lock & keys

GASKET



GAS-KNO-08 Weatherproof pedestal/ housing joints

Retrofitting Plates

Extract legacy systems from a wall and install smaller modern solutions with these trim kits. Can be customized for any hole size or device.



1221PLA-BUT-001-304

ButterflyMX



2022PLA-BUT-001-304



916PLA-MVI-001-304



1414PLA-MVI-001-304

My Video Intercom (MVI)

Is your pedestal getting hit? Protect your access control devices using one of these methods.

Base Plates

BREAKAWAY

Heavy duty plastic bolts will shear off. Replace with similar bolts. Easily repeated.





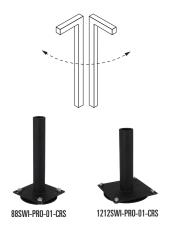
88BRE-PRO-01-CRS

55BRE-PRO-01-CRS

GAS-KNO-08

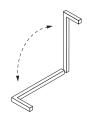
SWIVEL

A carousel with a set screw allows the pedestal to swivel when hit. Redirect the pedestal into place and tighten the set screw. Easily repeated.



LAYDOWN

Pull a hinge pin to lay the pedestal down for wide loads. Lift the pedestal and replace the hinge pin. Easily repeatable.







1212LAY-PRO-01-CRS

Part Numbers

Neck Extensions	Description
06-EXT-02 12-EXT-02 12-EXT-03 12-EXT-04 0MNI-4W5T-BLK	6" Neck Extension Arm, Steel, 2" tube 12" Neck Extension Arm, Steel, 2" tube 12" Neck Extension Arm, Steel, 3" tube 12" Neck Extension Arm, Steel, 4" tube Omni-directional Mounting Head
Buffer Plates	Description
45PLA-PRO-001-HDP 46PLA-PRO-001-HDP 57PLA-PRO-001-HDP CS-ABP-0106 CS-ABP-0505 CS-ABP-1212 CS-ABP-1313	RF buffer plate for single gang card reader RF buffer plate for single gang card reader RF buffer plate for dual gang card reader RF buffer plate for a mullion card reader RF buffer plate for dual gang card reader RF buffer plate for long range card reader RF buffer plate for long range card reader
Anchors/Bolt Kits	Description
L-BOLT-500 L-BOLT-625 STUD-ANCHOR-500 STUD-ANCHOR-625	1/2" L-Bolt Mounting Kit (for new construction only) 5/8" L-Bolt Mounting Kit (for new construction only) 1/2" Stud Anchor Kit (for existing construction) 5/8" Stud Anchor Kit (for existing construction)
Shim-Kit-001 66TOW-EMER-01-304 66TOW-EMER-02-304 SHEAR-500 SHEAR-625	Leveling Shim Kit: 1/16", 1/8", 1/4" (2 each) Large 36" Ground Anchor for PRO Towers Small Concrete Anchor for PRO Towers Replacement shear bolts for the 5x5 Breakaway Baseplate Replacement shear bolts for the 8x8 Breakaway Baseplate
66TOW-EMER-01-304 66TOW-EMER-02-304 SHEAR-500	Leveling Shim Kit: 1/16", 1/8", 1/4" (2 each) Large 36" Ground Anchor for PRO Towers Small Concrete Anchor for PRO Towers Replacement shear bolts for the 5x5 Breakaway Baseplate

8" Foam Gasket Seal

	Retrofitting Plates	Description
	1221PLA-BUT-001-304 2022PLA-BUT-001-304 916PLA-MVI-001-304 1414PLA-MVI-001-304	Adapter plate for Butterfly Surface 7.0 Adapter plate for Butterfly Surface 11.6 Adapter plate for MVI KeyCom© LITE Adapter plate for MVI KeyCom© BOLT
4	Base Plates	Description

55BRE-PRO-01-CRS 5x5 Break-away Base Plate 88BRE-PRO-01-CRS 8x8 Break-away Base Plate 88SWI-PRO-01-CRS 8x8 Swiveling Base Plate 1212SWI-PRO-01-CRS 12x12 Swiveling Base Plate 88LAY-PRO-01-CRS 8x8 Lay-down Base Plate 1212LAY-PRO-01-CRS 12x12 Lay-down Base Plate

NEED MORE?



国業集 Scan the QR code to access downloadable PDF and DWG drawings available to registered architects and engineers at pedestalpro.com.

Accessories Options

TECH INTEGRATION

Integrate intercoms, keypads, card readers, cameras and more from our vast device library representing over 35 OEM brands and 400+ devices. Our engineers are ready to incorporate your tech into our solutions. We also offer in-house cooling fans, heaters, LED lighting, and weather shrouds solutions to meet all your tech integration needs.







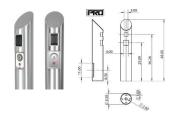






FREE CUSTOM CAD

Design engineers available to create drawings specific to your project requirements. CAD designs are created within 24 hours.



EXPEDITED FABRICATION

 $12 - 15 \, days$ Standard, no additional charge

10 - 11 days15% fee 8-9 days 25% fee 45% fee 6-7 days 4-5 days 65% fee 2-3 days 100% fee

Business days exclude weekends and holidays, does not include shipping costs or timelines.

Product Categories



EV Charging Stands



Call Towers



Custom Camera Mounts



Bollards













Accessories

Why Pedestal PRO

CUSTOMIZATION - QUICKEST TURNAROUND - HIGHEST QUALITY

With more than 500,000 installations worldwide, including projects for Fortune 100 companies, Pedestal PRO manufactures unique mounting solutions to support consultants, integrators, and installers in the security industry.

Using the most precise device integration methods available, Pedestal PRO custom designs premium pedestals, housings, and mounts to accommodate any physical security device or technology specified by its customers.

Recommended readily-available materials, expedited production timelines, and on-time delivery ensures total satisfaction for every project, every time.



