SCHOOLHOUSE



| Backset | 2-3/8" or 2-3/4" |
|----------------------|------------------|
| Backplate Dimensions | 2.5″ W x 2.5″ H |
| Backplate Thickness | 0.4" |
| Knob Dimensions | 2.25″ Dia. |
| Projection | 2.4" |
| | |

Freeport Small Door Set with Portsmouth Knob—Passage

Passage sets are non-locking and are primarily used on interior doors.

Product Origin:

- Assembled in the USA from parts made in China
- Made by Emtek
- Ships direct from the manufacturer

Requires:

- Standard door preparation and installation
- Single 2-1/8" bore hole and 1" edge bore
- 1-3/8″-1-3/4″ door thickness

Complete Set Includes:

- Latch plate
- Full-lip strike plate
- Inside passage half spindle
- 1" wood screws

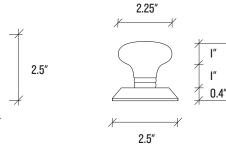
Warranty:

• Emtek Lifetime Limited Warranty

Made to order and non-returnable

ł

2.5″



Finish Options



schoolhouse.com

2.4″

SCHOOLHOUSE





| Backset | 2-3/8" or 2-3/4" |
|----------------------|------------------|
| Backplate Dimensions | 2.5″ W x 2.5″ H |
| Backplate Thickness | 0.4" |
| Knob Dimensions | 2.25″ Dia. |
| Projection | 2.4" |

Finish Options



Freeport Small Door Set with Portsmouth Knob—Privacy

Privacy sets lock with a privacy pin and are primarily used on bedroom and bathroom doors.

Product Origin:

- Assembled in the USA from parts made in China
- Made by Emtek
- Ships direct from the manufacturer

Requires:

- Standard door preparation and installation
- + Single 2-1/8" bore hole and 1" edge bore
- * 1-3/8''-1-3/4'' door thickness

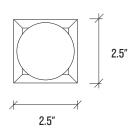
Complete Set Includes:

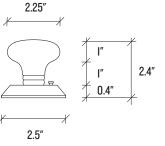
- Latch plate
- Full-lip strike plate
- Privacy pin
- Inside passage half spindle
- 1" wood screws

Warranty:

• Emtek Lifetime Limited Warranty

Made to order and non-returnable





Portland \cdot Pittsburgh



| Backplate Dimensions | $2.5'' \mathrm{W} \mathrm{x} 2.5'' \mathrm{H}$ |
|----------------------|---|
| Backplate Thickness | 0.4" |
| Knob Dimensions | 2.25″ Dia. |
| Projection | 2.4" |

Freeport Small Door Set with Portsmouth Knob–Dummy

Dummy sets are non-turning and balance the look of double doors.

Product Origin:

• Assembled in the USA from parts made in China

Made by EmtekShips direct from the manufacturer

Requires:

• Surface mounted; No bore hold required

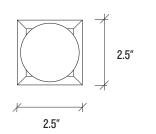
Complete Set Includes:

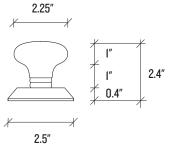
• Mounting kit

Warranty:

• Emtek Lifetime Limited Warranty

Made to order and non-returnable





Finish Options

