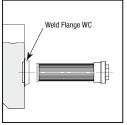
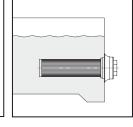


Dimensions / Technical Data / Order Codes

Weld Flange = Type WC

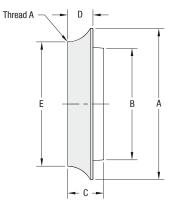
Mounting Information





1. Weld Flange to Tank.

2. Screw Strainer into Tank.





Order Codes, Dimensions and Technical Data

Order Codes	Thread A	Dimensions (^{mm} / _{in})				
w/o Bypass		A	В	C	D	E
WC - 1017	1-7/8–12 UNF	76	57	19	13	60
		2.99	2.24	.75	.51	2.36
WC - 1225	2-1/2-12 UNF	89	52	21	15	73
		3.50	2.05	.83	.59	2.87
WS - 1634	3-3/8–12 UNF	118	93	25	21	100
		4.65	3.66	.98	.83	3.94

Characteristics

Used for a leak-free weld installation of tank mounted suction strainers with SAE 0-ring thread

Features

• Equipped with female SAE 0-ring thread as per SAE J514

- Designed for minimum weld distorsion
- Pilot minimised installation setup
- Labor and time saving

Consult STAUFF for custom adaptors.

Materials

Weld Flange made of Forged Steel

Consult STAUFF for alternative materials.