

Workrite STANDING DESK CONVERTERS

SOLACE 2 ergonomics®



Solace 2 promotes health and wellness by providing the core ergonomic benefits associated with height adjustable desks, monitor arms, and keyboard platforms. The all-in-one ergonomic workstation offers a quick & economical method to enhance user comfort as well as overall productivity. With its proficient ranges of lift, rotation and tilt, Solace 2 has the flexibility to accommodate a wide variety of users and applications.

Solace's pneumatic strut allows the arm to effortlessly lift the keyboard and monitor(s) between the seated and standing positions. The industry leading keyboard platform height range makes Solace 2 an ideal solution for multi-user environments. To create a uniquely personalized configuration, Solace 2 incorporates the ability to make independent adjustments to both monitor and keyboard platform positioning. The counter balance technology creates a simple to use, knob free experience so the user can adjust monitor height with minimal effort.

SPECIFICATIONS

Arm:

- · 24.5 lb total load rating
- Designed to support 100th percentile standing women and 95th percentile standing men (ANSI/BIFMA & HFES standard)
- Keyboard platform, secondary surface & monitor mount travel in unison allowing transition between seated and standing height in seconds

Base:

· C-Clamp and Grommet Mount provide installation flexibility

Monitor Mount:

- · Supports monitors from 4.5–18 lb
- · 6.3" of independent height adjustment
- · 180° independent monitor swivel
- · Standard VESA (75 mm & 100 mm)
- · Quick Release Adapter Included for streamlined monitor installation

Keyboard Platform:

- · Standard features UB182-25 Platform
- · Premium features Revo UB2100FT25 Platform
- · 3.75" of independent adjustment
- · Folds up 90° for optimal storage

Secondary Surface:

· Convenient worksurface for placing items when in standing position

Optional Dual Monitor Adapter:

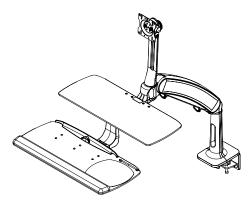
· Supports two monitors 1.25-10.25 lb ea and up to 22" wide



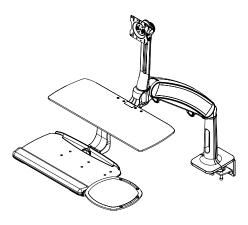
Solace 2 in standing position



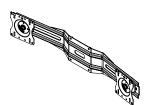
Solace 2 in seated position



Standard Configuration



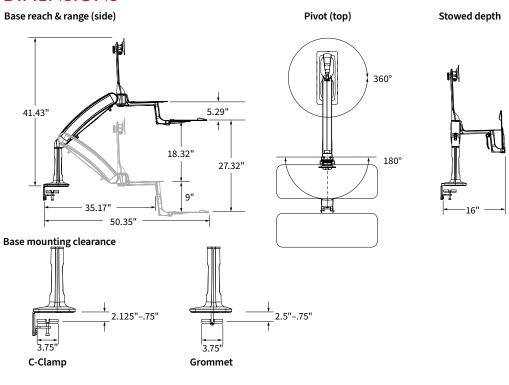
Premium Configuration



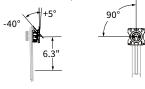
Optional Dual Monitor Support

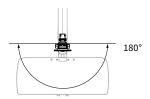


DIMENSIONS

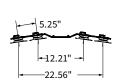


Monitor mount tilt, rotate & swivel

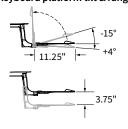





Dual Monitor Adapter option




Keyboard platform tilt & range





Premium Keyboard option 5.25" ຶ 11.25" 9.62" 2.62' 18.37

Secondary Surface





. STANDING DESK CONVERTERS

STANDARD	FEATURES	MODEL #	WEIGHT
UB182-25 Keyboard Platform	 Arm 24.5 lb total load capacity 22" lift range 360° rotation at base, 180° with included pivot limiter Monitor tower and keyboard platform rotate independently Available in silver Warranty: 5 years Monitor Mount Supports one 6.5–24.5 lb monitor 6.3" independent monitor height adjustment Standard Keyboard Platform Features our Standard UB-182-25 Keyboard Platform In-Line mousing for right and left handed users 3.75" independent keyboard platform adjustment 	SOL2-DUAL-STD-CCG-S	49
PREMIUM	FEATURES	MODEL #	WEIGHT
UB2100FT25 Keyboard Platform	All the same Arm and Monitor Mount features as the Standard, plus: Features our Revo UB-2100FT-25 Keyboard Platform Mouse tray tilts independently from keyboard platform Mouse tray can be positioned inline, mouse-forward and mouse-over in both right handed or left handed position 3.75" independent keyboard platform adjustment		
ACCESSORIES & PARTS	FEATURES	MODEL #	WEIGHT
Dual Monitor Adapter	 Converts from single monitor to dual monitor use Supports two monitors up to 22" actual width Reduces maximum weight capacity of arm by 4 lb Includes additional Quick Release Adapter 	SOL-ADPT-TWIN-S	3
Clamp Bracket Kit		SOL-HDWR1-CCG-B	5
Clamp Bolt Kit		SOL-HDWR2-BS-B	1

Workrite Ergonomics

800.959.9675

• www.workriteergo.com

♀ 2277 Pine View Way, Ste 100, Petaluma, CA 94954



