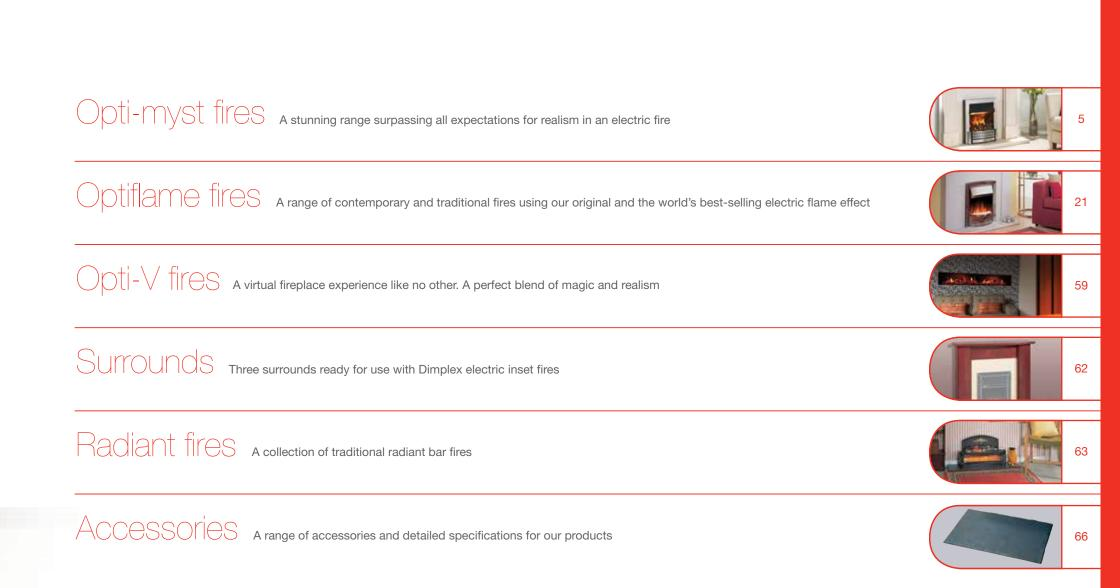


### Fires Collection

The widest range of electric fires imaginable 2016/17

dimplex.co.uk/fires





### Light your fire

There is nothing quite like a fire – it creates a wonderful feeling of comfort and cosiness. And with a Dimplex electric fire you can enjoy these benefits at the flick of a switch. Installation is also easy with none of the cost and siting constraints associated with flue and gas connections and no need for annual servicing either. All Dimplex electric fires come complete with a fitted plug and many don't even require a fireplace. You simply plug-in and go!\*

At Dimplex safety is always a priority too, so all our electric fires have the added reassurance of BEAB approval<sup>\*\*</sup> which means they have been produced to the most stringent safety requirements for domestic electrical appliances.

With a wide range of traditional and ultra modern designs, we can offer a fire for every living area and every budget.

You can also choose from three stunning flame effects – Optiflame<sup>®</sup>, Opti-myst<sup>®</sup> and Opti-V<sup>®</sup>. Please see individual product pages for details of the flame effect fitted to each fire.

\* wall mounted and Opti-V fires require installation. Opti-myst range requires water to be added \*\* approved or awaiting approval at time of printing





The Display and Demonstrate range is only available for viewing, demonstration of features and purchase from retailers with showroom premises. For details of where to view and purchase these products, please visit our website, www.dimplex.co.uk/fires and click on the "Where to Buy" section of the individual product pages.

# opti-mysť



#### Deceptively Real

Looking deceptively real, Opti-myst<sup>®</sup> will captivate you from the moment you see it. The fully 3-dimensional effect uses established ultrasonic technology to create an ultra-fine water mist. As the mist rises up through the logs or coals, the light reflects against the water creating a convincing illusion of flames and smoke. The result is an appearance so authentic it will be mistaken for true flames and smoke.

#### Opti-myst® –

An effect that surpasses all expectations for realism in an electric fire.

#### See it and believe it!

See a video of the flame effect for yourself at www.dimplex.co.uk/optimyst

### Whitmore

#### Classic chic and amazing effects

- A classic cast iron inset fire featuring the unique Opti-myst<sup>®</sup> flame and smoke effect
- NEW. Coal effect fuel bed
- Cast iron frame and fret
- Fully variable flame and smoke intensity control
- 2kW fan heater with choice of two heat settings
- Thermostat
- Remote control
- Opti-myst® effect can be used independently of heat
- Inset depth of just 65mm
- Quick-fit IEC (kettle-type) connection
- Optional spacer (OSP002) available (at extra cost) allows use flat-to-wall

Model no. WMR20
 Subject to availability





6

Product dimensions please see pages 64-66





## Sacramento

#### Unrivalled elegance and style

- Stylish chrome effect contemporary inset fire featuring the unique Opti-myst<sup>®</sup> flame and smoke effect
- NEW. Coal effect fuel bed
- Fully variable flame and smoke intensity control
- 2kW fan heater with choice of two heat settings
- Thermostat
- Remote control
- Opti-myst® effect can be used independently of heat
- Inset depth of just 65mm
- Quick-fit IEC (kettle-type) connection
- Optional spacer (OSP002) available (at extra cost) allows use flat-to-wall
- Model no. SCR20





7

See page 4 for details

### Danville

#### Popular choice in four finishes

- Inset fire with unique Opti-myst<sup>®</sup> smoke and flame effect
- NEW. Coal effect fuel bed
- Fully variable flame and smoke intensity control
- 2kW fan heater with choice of two heat settings
- Thermostat
- Remote control
- Opti-myst® effect can be used independently of heat
- Inset depth of just 65mm
- Quick-fit IEC (kettle-type) connection
- Optional spacer (OSP002) available at extra cost allows use flat-to-wall
- Available in four finishes: DNV20AB – antique brass DNV20BL – black DNV20BR – brass DNV20CH – chrome



Product dimensions please see pages 64-66

COLLECTION See page 4 for details

PART OF OUR

Dioplay & Demonstrate













See page 4 for details

### Auberry

### A fresh alternative to the traditional look

- Medium-sized stove with Opti-myst<sup>®</sup> the world's most realistic electric flame and smoke effect
- Creamy-white, gloss enamel-style finish
- Fully variable flame and smoke intensity control
- 2kW fan heater with choice of two heat settings
- Thermostat
- Opening doors
- Remote control
- Flame effect can be used independently of heat
- Quick-fit IEC (kettle-type) connection
- Model no. AUB20





10

Product dimensions please see pages 64-66









#### Stove simplicity, effortlessly

- Traditional medium-sized style stove with realistic Opti-myst® flame and smoke effect
- Fully variable flame and smoke intensity control
- 2kW fan heater with choice of two heat settings
- Thermostat
- Opening door
- Remote control
- Flame effect can be used independently of heat
- Quick-fit IEC (kettle-type) connection
- Model no. OKT20





Remote control

See page 4 for details

Product dimensions please see pages 64-66

### Meribel

#### High style

- Cast-iron style stove incorporating Opti-myst<sup>®</sup> flame and smoke effect
- Creamy-white gloss enamel-style finish
- Fully variable flame and smoke intensity control
- 2kW fan heater with choice of two heat settings
- Thermostat and remote control
- Opening doors for added authenticity
- Flame effect can be used independently of heat
- Model no. MRB20





Product dimensions please see pages 64-66





# Burgate

#### A stove that's a real wow

- Cast-iron style stove incorporating Opti-myst® flame and smoke effect
- Black gloss enamel-style finish
- Fully variable flame and smoke intensity control
- 2kW fan heater with choice of two heat settings
- Thermostat and remote control
- Opening doors for added authenticity
- Flame effect can be used independently of heat
- Model no. BRG20





13

Remote control

See page 4 for details

### Piermont

#### Give rooms a homely look

- Opti-myst<sup>®</sup> flame and smoke effect
- Fully variable flame and smoke intensity control
- 2kW fan heater with choice of two heat settings
- Concealed fan heater
- Opti-myst<sup>®</sup> effect can be used independently of heat
- Black finish
- Model no. PMN20
  Subject to availability



Product dimensions please see pages 64-66







# Silverton

### Bring unused fireplaces back to life

- Electric fire basket with individual logs
- Realistic Opti-myst® flame and smoke effect
- Low energy LED special effect lighting
- Removable glowing ash bed
- Remote control
- Assembly required
- Model no. SVT20
  Note: This fire does not include a heater





Remote control

15

See page 4 for details

# Westbrook

#### Traditional cast-iron basket fire


- Electric fire basket with cast iron components for added authenticity
- Realistic Opti-myst® flame and smoke effect
- Fully variable flame and smoke intensity control
- Remote control
- Quick-fit IEC (kettle-type) connection
- Model no. WBK20
  Note: This fire does not include a heater
  Subject to availability





Product dimensions please see pages 64-66

66 See page 4 for details





# Alameda

### All-in-one solution for a dramatic focal point fire

- Complete suite incorporating Opti-myst<sup>®</sup> the world's most realistic electric flame and smoke effect
- Fully variable flame and smoke intensity control
- Stone effect surround
- Brick effect back panel removable if matt black finish required.
- Fully concealed 2kW fan heater with choice of two heat settings
- Thermostat
- Remote control
- Flame effect can be used independently of heat
- Quick-fit IEC (kettle-type) connection
- Requires assembly
- Model no. ALM20





Remote control

See page 4 for details

Product dimensions please see pages 64-66

### Moorefield

#### Any time, any place elegance

- Complete suite incorporating realistic Opti-myst<sup>®</sup> flame and smoke effect fire
- Stone effect surround
- Fully variable flame and smoke intensity control
- 2kW fan heater with choice of two heat settings
- Thermostat
- Remote control
- Concealed fan heater
- Flame effect can be used independently of heat
- Quick-fit IEC (kettle-type) connection
- Model no. MFD20





Product dimensions please see pages 64-66

18





# Tahoe

#### A stylish statement

- Rectangular wall fire with unique Opti-myst<sup>®</sup> smoke and flame effect
- Open fronted design
- Fully variable flame and smoke intensity control
- Silent flame and smoke effect operation
- 2kW fan heater with choice of two heat settings
- Thermostat
- Remote control
- Opti-myst<sup>®</sup> effect can be used independently of heat
- Chassis can also be partially inset so that the frame protrudes with just a 20mm gap to the wall. Inset instructions are available from the Dimplex website
- Quick-fit IEC (kettle-type) connection
- Total depth of just 170mm
- Black finish
- White pebble bed available as optional extra (part OMWFPB)
- Model no. TAH20





19

See page 4 for details

### Redway

#### Art in flames for your wall

- Wall fire with unique Opti-myst<sup>®</sup> smoke and flame effect
- Open fronted design
- Fully variable flame and smoke intensity control
- Silent flame and smoke effect operation
- 2kW fan heater with choice of two heat settings
- Thermostat
- Remote control
- Opti-myst® effect can be used independently of heat
- Chassis can also be partially inset so that the frame protrudes with just a 20mm gap to the wall. Inset instructions are available from the Dimplex website
- Quick-fit IEC (kettle-type) connection
- Total depth of just 181mm
- Black finish with anthracite
- White pebble bed available as optional extra (part OMWFPB)
- Model no. RDY20 (Redway)





Product dimensions please see pages 64-66

See page 4 for details



Optiflame"



The world's most popular electric flame effect

Optiflame<sup>®</sup> is our original and the world's best-selling electric flame effect. So many people around the world appreciate the benefits of using a Dimplex Optiflame<sup>®</sup> electric fire.

Optiflame<sup>®</sup> creates the illusion of flames emanating from the centre of a fuel bed to provide a realistic glow that can be enjoyed throughout the whole year.

All Dimplex Optiflame<sup>®</sup> fires are 100% efficient at point of use, so no heat is wasted.

The 'flames' can also be used independently of the heating, so you can enjoy the cosiness of the flames on those dark but mild spring and autumn evenings.

All fires also come complete with a fitted plug and many don't even require a fireplace! However if your preference is for a complete fireplace, Dimplex can offer this too with a choice of suites and ready-to-fit surrounds.

See a video of the flame effect for yourself at www.dimplex.co.uk/optiflame

### Adagio

### Ring the changes with a choice of fuel beds

- Inset fire with unique Optiflame<sup>®</sup> effect
- Supplied with large white pebbles and real coal
- One piece cast front and frame
- 2kW fan heater with choice of two heat settings
- Flame effect can be used independently of heat
- Low running cost LED lighting
- Inset depth of just 55mm fully inset or can be used flat-to-wall using spacer provided
- Designed to fit 16" and 18" fireplaces and all conventional flues

Choice of finishes:

ADG20 – polished cast iron finish with brass effect knob and stainless steel effect canopy ADG20BR – polished brass effect with brass/ chrome effect knob and black canopy ADG20BN – polished black nickel effect and black canopy



ee pages 64-66







Product dimensions please see pages 64-66

ADG20BN only See page 4 for details



### Aspen

#### Simple sophistication

- Inset fire with unique Optiflame<sup>®</sup> effect
- Supplied with pebbles and real coal
- 2kW fan heater with choice of two heat settings
- Flame effect can be used independently of heat
- Low running cost LED lighting
- Inset depth of just 55mm fully inset or can be used flat-to-wall using spacer provided
- Designed to fit 16" and 18" fireplaces and all conventional flues
- Stainless steel effect finish with brass effect details
- Model no. ASP20

### Danesbury

#### Popular for its elegance

- Inset fire with unique Optiflame® effect
- Supplied with real coal
- 2kW fan heater with choice of two heat settings
- Thermostat
- Flame effect can be used independently of heat
- Low running cost LED lighting
- Controls concealed beneath lift-up canopy
- Inset depth of just 55mm fully inset or can be used flat-to-wall using spacer provided
- Designed to fit 16" and 18" fireplaces and all conventional flues
- Choice of finishes:

24

DAN20CH-LED - chrome DAN20BR - brass effect DAN20BL - black DAN20AB - antique brass effect



Product dimensions please see pages 64-66

DAN20CH-LED only







### Delius

#### Retro chic with contemporary style

- 2kW fan heater with choice of two heat settings
- Thermostat
- Flame effect can be used independently of heat
- Low running cost LED lighting
- Designed to fit 16" and 18" fireplaces and all conventional flues
- Inset depth of just 55mm fully inset or can be used flat-to-wall using spacer provided
- Optiflame<sup>®</sup> effect with coal and white pebbles
- Chrome effect detailing

 Choice of finishes: DLS20 – Stainless steel effect DLS20BN-LED - Black nickel effect



With coals

Product dimensions please see pages 64-66











### Elda

#### Curves in all the right places

- Inset fire with unique Optiflame<sup>®</sup> effect
- Supplied with pebbles and real coal
- 2kW fan heater with choice of two heat settings
- Flame effect can be used independently of heat
- Low running cost LED lighting
- Inset depth of just 55mm fully inset or can be used flat-to-wall using spacer provided
- Designed to fit 16" and 18" fireplaces and all conventional flues
- Stainless steel effect finish
- Model no. ELD20

### Exbury

#### A classic that's right up to date

- Canopy free fire no protrusion from fan heater
- 1.0kW inset or freestanding fire with Optiflame® effect
- Low running cost LED lighting
- Thermostat
- Designed to fit 16" and 18" fireplaces and all conventional flues
- Fits flat-to-wall with 70mm spacer (included)
- Remote control
- Real coals
- Flame effect can be used independently of heat source
- Choice of finishes: EBY15CH – chrome effect EBY15 – brass effect EBY15AB-LED – antique brass effect



Remote control

28

Product dimensions please see pages 64-66



6 EBY15AB-LED only See page 4 for details













### Chic curves with a choice of finishes

- Optiflame<sup>®</sup> LED low energy effect with coal and white pebbles
- Near silent operation of the flame effect
- Flame effect only energy consumption of just 9 Watts
- Inset depth of just 55mm without spacer
- 2kW fan heater with choice of two heat settings
- Thermostat
- Can be used flat-to-wall with 60mm spacer provided
- Quick-fit IEC (kettle-type) connection
- Designed to fit 16" and 18" fireplaces and all conventional flues
- Choice of finishes:

FPT20 – stainless steel effect with chrome effect details and polished cast fret

FPT20BN - black nickel effect



### Horton

#### Tradition in three tempting styles

- Inset fire with unique Optiflame® effect
- Low running cost LED lighting
- Supplied with real coal
- 2kW fan heater with choice of two heat settings
- Thermostat
- Flame effect can be used independently of heat
- Controls concealed beneath lift-up canopy
- Inset depth of just 55mm fully inset or can be used flat-to-wall using spacer provided
- Designed to fit 16" and 18" fireplaces and all conventional flues
- Choice of finishes: HTN20BR – brass effect with black detail HTN20BL – black with brass effect detail HTN20CH – chrome effect with black detail







### Montclair

#### Modernist style

- Contemporary stainless steel effect electric fire
- Optiflame<sup>®</sup> LED low energy effect
- Supplied with pebbles
- Flame effect only energy consumption of just 9 Watts
- Inset depth of 75mm
- Optional spacer (SPA-OF1) available at extra cost allows use flat-to-wall
- 2kW fan heater with choice of two heat settings
- Designed to fit 16" and 18" fireplaces and all conventional flues
- Model no. MTC20
  Subject to availability

32



Product dimensions please see pages 64-66



Optiflame

# Rockport

### Elegantly polished with low energy

- Optiflame<sup>®</sup> LED low energy effect with coal and white pebbles
- Near silent operation of the flame effect
- Flame effect only energy consumption of just 9 Watts
- Inset depth of just 55mm without spacer
- 2kW fan heater with choice of two heat settings
- Thermostat
- Can be used flat-to-wall with 60mm spacer provided
- Quick-fit IEC (kettle-type) connection
- Polished cast iron finish with stainless steel
  effect canopy
- Designed to fit 16" and 18" fireplaces and all conventional flues
- Model no. RKT20



See page 4 for details


### Stamford Brass

#### A taste of tradition

- Traditional brass-effect inset fire
- Optiflame® LED low energy effect
- Supplied with real coal
- 2kW fan heater with choice of two heat settings
- Flame effect only energy consumption of just 9 Watts
- Inset depth of 75mm
- Optional spacer (SPA-OF1) available at extra cost allows use flat-to-wall
- Designed to fit 16" and 18" fireplaces and all conventional flues
- Model no. STM20

34







# Stamford chrome

#### Eye-catching sharp design

- Traditional chrome effect inset fire
- Optiflame<sup>®</sup> LED low energy effect with real coal
- 2kW fan heater with choice of two heat settings
- Energy consumption of just 9 Watts with flame effect only
- Inset depth of 75mm
- Optional spacer (SPA-OF1) available at extra cost allows use flat-to-wall
- Designed to fit 16" and 18" fireplaces and conventional flues
- Model no. STM20CH



See page 4 for details

### Wynford

#### A style that fits anywhere

- Inset fire with unique Optiflame® effect
- Supplied with real coal
- Low running cost LED lighting
- 2kW fan heater with choice of two heat settings
- Flame effect can be used independently of heat
- Inset depth of just 55mm fully inset or can be used flat-to-wall using spacer provided
- Designed to fit 16" and 18" fireplaces and all conventional flues
- Choice of three finishes: WYN20AB – antique brass effect finish WYN20BR – brass effect finish with black detail WYN20CH – chrome effect finish with black detail









# Freestanding or inset, sets a cosy scene

- Canopy-free fire no protrusion from fan heater
- 1.0kW inset or freestanding fire with Optiflame<sup>®</sup> effect
- Low running cost LED lighting
- Thermostat
- Supplied with real coals
- Fits flat-to-wall with 70mm spacer supplied
- Flame effect can be used independently of heat
- Remote control
- Brass effect finish
- Model no. LXY15
  Subject to availability









# X1S&X1B

# Canopy-free with a concealed fan

- Canopy free fire no protrusion from fan heater
- 1.0kW inset or freestanding fire with Optiflame® effect
- Low running cost LED lighting
- Thermostat
- Designed to fit 16" and 18" fireplaces and all conventional flues
- Fits flat-to-wall with 70mm spacer (included)
- Remote control
- Coal and small white pebbles supplied as standard
- Flame effect can be used independently of heat source
- Model nos. X1S, X1B
  Subject to availability



Product dimensions please see pages 64-66 For details of surrounds, see back page

# Castillo

# Cut a dash with contemporary style

- Unique Optiflame® effect
- Freestanding and fits flat-to-wall
- Real coals and white pebbles supplied
- Chrome and satin silver effect
- 2kW fan heater with choice of two heat settings
- Compatible with hearth pad accessory HPD001
- Flame effect can be used independently of heat source
- Model no. CST20









# Cheriton

### A popular freestanding favourite

- Freestanding fire with Optiflame® effect and real coals
- Designed to fit "flat-to-wall"; no inset depth required
- Black and brass effect finish
- 2kW fan heater with choice of two heat settings
- Compatible with hearth pad accessory HPD001
- Flame effect can be used independently of heat source
- Low running cost LED lightning
- Thermostat
- Remote control
- Model no. CHT20

# Detroit

### Bold in black and chrome

- Freestanding fire with Optiflame® effect
- Supplied with white pebbles and real coals
- Fits flat-to-wall; no inset depth required
- 2kW fan heater with choice of two heat settings
- Flame effect can be used independently of heat
- Black and chrome effect finish
- Shown with optional hearth pad model no. HPD001 (see page 62)
- Model no. DTT20



VVIT







# Zamora

### Freestanding elegance, anywhere

- Unique Optiflame® effect
- Freestanding and fits flat-to-wall
- Real coals and white pebbles supplied
- Black and chrome effect finish
- 2kW fan heater with choice of two heat settings
- Shown with optional hearth pad model no. HPD001 (see page 62)
- Flame effect can be used independently of heat source
- Model no. ZAM20



With pebbles



# A medium sized stove that's great anywhere

- Mid-sized cast-iron style electric stove
- Optiflame<sup>®</sup> LED low energy flame effect
- 2kW fan heater with choice of two heat settings
- Finished in matt black
- Remote control
- Compatible with stove pipe accessory STP001 and hearth pad HPD001 (see page 66)
- Flame effect can be used independently of heat source
- Model no. CLB20



Product dimensions please see pages 64-66 <sup>†</sup>Plinth shown is not supplied. See page 66





# Courchevel

## Brighten up any room with style

- Fresh looking, mid-sized cast-iron style electric stove
- Optiflame<sup>®</sup> LED low energy flame effect
- 2kW fan heater with choice of two heat settings
- Finished in matt white
- Remote control
- Compatible with hearth pad (see page 66)
- Flame effect can be used independently of heat
- Model no. CVL20N



Remote control

45

# Chevalier

## A head turner - very much in vogue

- Cast iron-style stove with Optiflame® effect
- Supplied with real coal and log effect
- 2kW fan heater with choice of two heat settings
- Thermostat
- Remote control
- Low running cost LED lighting
- Optiflame® effect can be used independently of heat
- Creamy-white gloss finish
- Compatible with hearth pad HPD001 (see page 66)
- Model no. CHV20N







# Stockbridge

### Perfect for town or country

- Authentic cast-iron style stove with glossy black finish
- Choice of Optiflame<sup>®</sup> with real coal and Optiflame<sup>®</sup> log effect in one model. Comes fitted with log fuel effect – just change to coal as appropriate
- 2kW fan heater with choice of two heat settings
- Thermostat
- Remote control
- Flame effect can be used independently of heat source
- Low running cost LED lighting
- Compatible with hearth pad HPD001 (see page 66)
- Model no. SKG20BLN



With coals



Remote control

Product dimensions please see pages 64-66 <sup>†</sup>Plinth shown is not supplied.

# Brayford

# Freestanding and compact for all the family

- Compact stove designed to fit in or on a standard fireplace and hearth
- Optiflame<sup>®</sup> log effect
- 2kW fan heater with choice of two heat settings
- Black cast effect finish
- Remote control
- Low running cost LED lighting
- Compatible with hearth pad HPD001 (see page 66)
- Flame effect can be used independently of heat source
- Model no. BFD20N









# Springborne

### Compact - ideal for smaller spaces

- Compact stove designed to fit in or on a standard fireplace and hearth
- Optiflame® coal effect with real coal
- Opening doors
- 2kW fan heater with choice of two heat settings
- Black cast effect finish
- Remote control
- Low running cost LED lighting
- Compatible with hearth pad HPD001 (see page 66)
- Flame effect can be used independently of heat source
- Model no. SBN20N

# Tango

### It only takes one for a look this good

- Traditional 'cast iron' style stove in matt black finish
- Unique Optiflame® coal effect with real coals
- 2kW fan heater with choice of two heat settings
- Remote control
- Flame effect can be used independently of heat source
- Low running cost LED lighting
- Compatible with hearth pad HPD001 (see page 66)
- Model no. TNG20R

# Chadwick

## All in one elegance in an instant

- Freestanding suite with integral Optiflame<sup>®</sup> fire
- Stone effect surround and dark grey fire
- 1.2kW fan heater
- Flame effect can be used independently of heat
- Optiflame<sup>®</sup> log effect
- Low running cost LED lighting
- Model no. CDW12WWN





# Covelo

## Make a statement with this bold suite

- Free-standing suite with integral Optiflame® log fire
- Surround has gloss black finish
- 1.5kW fan heater with choice of 2 heat settings
- Flame can be used independently of heat
- Concealed controls
- Remote control
- Ready assembled
- Model no. COV20

Subject to availability





51

See page 4 for details

# Figaro

# A marriage of style and space-saving

- Compact, free-standing suite with integral Optiflame<sup>®</sup> log fire
- Surround has a light oak effect finish with black back panel
- 1.5kW fan heater with choice of heat settings
- Flame can be used independently of heat
- Remote control
- Concealed controls
- Ready assembled
- Low running cost LED lighting
- Model no. FGA15





52

Product dimensions please see pages 64-66

See page 4 for details







# Fits in anywhere, even studios and small spaces

- Compact, free-standing suite with integral Optiflame® log fire
- Surround has stone-effect finish with dark marble effect back panel
- 1.5kW fan heater with choice of heat settings
- Flame can be used independently of heat
- Concealed controls
- Remote control
- Ready assembled
- Low running cost LED lighting
- Model no. MMZ15





53

See page 4 for details

## Mozart cream

## Dare to be different, all in one suite

- Free-standing suite with integral Optiflame® log fire
- Surround has stone-effect finish with black marble-effect back panel
- 2kW fan heater with choice of two heat settings
- Concealed controls
- Flame effect can be used independently of heat
- Low running cost LED lighting
- Model no. MZT20







# Mozart Black

### Play it cool with the complete suite

- Free-standing suite with integral Optiflame® log fire
- Surround is gloss black with black marble effect back panel and black fire
- 2kW fan heater with choice of two heat settings
- Concealed controls
- Flame effect can be used independently of heat
- Low running cost LED lighting
- Model no. MZT20BL

# Bach & Bizet

# Flexibility in a frame – wall mount or inset

- Wall fire designed for use either wall-mounted or recessed
- Optiflame log effect
- 2kW fan heater with choice of two heat settings
- Flame effect can be used independently of heat
- Thermostat
- Remote control
- Bizet finished in silver grey with a reversible frame finished in gloss black and gloss white
- Bach Dark grey frame with black front
- Opening requirements for recessed installation: H580mm W580mm D130mm
- Low running cost LED lighting
- Model nos. BZT20N (Bizet), BCH20 (Bach)




Remote control

56







# Belford

# Offering comfort, ambience and style

- Wall fire with sleek design with large 1.2m width viewing area
- Optiflame LED flame effect
- Silvered glass pieces ember bed
- Flame effect can be used independently of heat
- 1.2kW heat output
- Can be recessed into wall
- Gloss black frame
- Remote control
- Model no. BLF50-UK





Remote control

See page 4 for details

Product dimensions please see pages 64-66

# SP16

# Extra wide fire for a big impression

- A contemporary flame effect fire designed for wall mounting
- Chassis can also be inset so that only the frame protrudes
- Remote control
- 2kW fan heater with choice of two heat settings
- Optiflame® effect with Optiglo® glowing log bed
- Black finish
- Concealed fan heater
- Flame effect can be used independently of heat
- Opening requirements for recessed installation: H520mm W1143mm D146mm
- Low running cost LED lighting
- Model no. SP16



58







PGF10 & PGF20

# The most unbelievable electric flame effect yet

Opti-V® utilises the latest High Definition TV technology to create flames and sparks for a virtual fireplace experience like no other. The unique and patent protected design combines realistic flickering flames with three dimensional LED logs that sporadically spark! With the addition of an audio element of crackling logs, the illusion of a real fire is complete.

### A great centrepiece of any lounge

- Fully built-in electric wall fire with Opti-V® flame effect
- Flame effect is shown via 22 inch, full colour, High Definition LCD television screens
- The screen fuel bed and lighting is run by low energy LEDs
- Remote control with sound effect volume control

#### PGF10:

- Available with optional graphite effect frame (shown)
- Viewing aperture: H240 x W690mm
- Dimensions: H445 x W736 x D320mm

#### PGF20:

- Viewing aperture: H240 x W1310mm
- Dimensions: H445 x W1356 x D320mm

COLLECTION See page 4 for details

PART OF OUR

# Sunningdale

### A truly authentic looking stove

- Cast-iron style stove
- Opti-V 3D effect electric fire
- Flame effect is shown via HD TV screen
- LED fuel bed and lighting
- 2kW fan heater with a choice of 2 heat settings
- Electronic controls
- Crackling logs sound effects with adjustable volume
- Thermostat and remote control
- Model No. SNG20



60



See page 4 for details









### Making a bold statement

- Free-standing Opti-V electric fire
- Striking design: lattice frame for a dramatic statement
- LCD television screen: High Definition
- Fuel bed and lighting: low energy LEDs
- Total electricity consumption: 35W
- Remote control with sound effect
  volume control

#### Cellini (CLL-OV)

- Shown with legs, but may be displayed without
- Dimensions: with legs H705mm, without legs H580mm x W420mm x D360mm

#### Volterra (VLT-OV)

• Dimensions: H520mm x W625mm x D360mm

NOTE: These fires do not include a heater





Remote control

See page 4 for details

# Surrounds

# Round off your fire in style

Fully assembled MDF surround, back panel and hearth, purpose designed for use with Dimplex electric fires

No structural alterations needed as surrounds are freestanding – all you need is a flat wall and a power point for the fire

For use with electric fires only



### Holwell

- Surround finished in maple effect with textured black back panel and hearth
- Compatible with all of the current Dimplex 16"/18" inset fires
- Model no. GDS1A



### Rockbourne

- Natural stone effect surround
- Compatible with all of the current Dimplex 16"/18" inset fires
- Model no. GDS3



### Ashmore

- Surround finished in mahogany effect with textured cream back panel and hearth
- Compatible with all of the current Dimplex 16"/18" inset fires
- Model no. GDS1



### Lymington

- A free-standing fire with unique Optiflame® coal effect
- 2kW radiant heat, plus 0.5kW convected heat
- Flame effect can be used independently of heat source
- 'Economiser' control
- Finished in matt black with brass effect trim
- Model no. LYM28E



### Theme

- Attractive cherry finish surround
- Flickering flame coal effect
- 2kW of radiant heat with 'Economiser' control
- Effect can be used independently of heat source
- 0.8kW convector with variable thermostat for background warmth

# Radiant bar fires

#### Product dimensions please see pages 64-66 Plinths/hearths not supplied



### Yeominster

- Traditional freestanding fire
- Flickering log effect
- 2kW radiant heat with 1kW/2kW heat selection
- Effect can be used independently of heat source
- Model no. YEO20



### Optima

- Freestanding or wall-mounted
- Attractive cherry finish surround
- 2kW of radiant heat with 'Economiser' control
- Effect can be used independently of heat source
- Flickering flame coal effect
- Choice of heat settings
- Model no. 314CHE



### Lyndhurst

- Stylish black canopy
- Flickering flame log effect
- 2kW of radiant heat with 'Economiser' control
- Effect can be used independently of heat source
- 0.5kW of thermostatically controlled convected heat
- Choice of heat settings
- Model no. 430RCE/B

# Technical Specification

	Opti-myst effect	Optifiame effect	Flicker effect	Total output in kW	Power consumption on effect only in Watts	Height (mm)	Width (mm)	Total depth (mm)	Depth of inset (mm) (if applicable)	Page number
Adagio ADG20, ADG20BR, ADG20BN		<i>✓</i>		2.0	9	635	516	185	55	22
Alameda ALM20	$\checkmark$			2.0	212	895	1075	300	~	17
Aspen ASB20		~		2.0	9	617	520	162	55	23
Auberry AUB20	$\checkmark$			2.0	212	620	480	300	~	10
Bach BCH20		1		2.0	9	600	696	183	~	56
Belford BLF50UK		1		1.2	15	495	1280	178	~	57
Bizet BZT20N		1		2.0	9	621	750	183	~	56
Brayford BFD20N		1		2.0	10	545	440	310	N/A	48
Burgate BGA20	$\checkmark$			2.0	212	670	620	390	N/A	13
Castillo CST20		1		2.0	9	665	603	226	N/A	40
Chadwick CDW12WWN		1		1.2	9	915	934	297	N/A	50
Cheriton CHT20		1		2.0	9	682	639	194	N/A	41
Chevalier CHV20N		1		2.0	10	640	620	390	N/A	46
Club CLB20		1		2.0	10	597	510	340	N/A	44
Courchevel CVL20N		1		2.0	10	597	510	340	N/A	45
Covelo COV20		1		1.5	130	907	890	260	~	51
Danesbury DAN20AB, DAN20BL, DAN20BR, DAN20CH-LED		1		2.0	9	620	518	170	55	24-25
Danville DNV20AB, DNV20BL, DNV20BR, DNV20CH	$\checkmark$			2.0	212	620	520	231	65	8-9
Delius DLS20, DLS20BN-LED		1		2.0	9	617	520	180	55	26
Detroit DTT20		1		2.0	9	665	603	226	N/A	42
Elda ELD20		1		2.0	9	617	514	162	55	27
Exbury EBY15, EBY15CH, EBY15AB-LED		1		1.0	9	583	519	204	70	28
Figaro FGA15		1		1.5	9	750	700	260	N/A	52
Freeport FPT20, FPT20BN		1		2.0	9	617	520	180	55	29
Horton HTN20BL, HTN20BR, HTN20CH		1		2.0	9	621	521	170	55	30-31
Loxley LXY15		1		1.0	9	583	519	204	70	38
Lyndhurst 430RCE/B			1	2.5	120	680	710	225	N/A	63

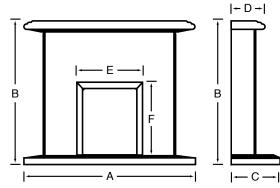
	Opti-myst effect	Optiflame effect	Flicker effect	Total output in kW	Power consumption on effect only in Watts	Height (mm)	Width (mm)	Total depth (mm)	Depth of inset (mm) (if applicable)	Page number
Meribel MRB20	<i>√</i>			2.0	212	670	620	390	N/A	12
Moorefield MFD20	$\checkmark$			2.0	212	870	920	315	N/A	18
Mini Mozart MMZ15		~		1.5	130	750	700	260	N/A	53
Montclair MTC20		1		2.0	9	615	465	150	75	32
Mozart MZT20, MZT20BL		1		2.0	9	857	920	375	N/A	54-55
Oakhurst OKT20	~			2.0	212	620	480	300	N/A	11
Optima 314CHE			1	2.0	120	540	775	215	N/A	63
Piermont PMN20	~			2.0	212	650	540	401	N/A	14
Redway RDY20	~			2.0	212	690	760	181	~	20
Rockport RKT20		1		2.0	9	635	520	185	55	33
Sacramento SCR20	1			2.0	212	620	520	220	65	7
Silverton SVT20	1			-	60	305	684	355	~	15
SP16		1		2.0	14	525	1200	182	~	58
Springborne SBN20N		1		2.0	10	545	440	310	N/A	49
Stamford STM20, STM20CH		1		2.0	9	615	465	195	75	34-35
Stockbridge SKG20BLN		1		2.0	10	640	620	390	N/A	47
Sunningdale SNG20			Opti-V	2.0	25	660	630	440	N/A	60
Tahoe TAH20	1			2.0	212	695	900	170	~	19
Tango TNG20R		1		2.0	10	545	440	310	N/A	49
Theme 316CHE			1	2.8	130	610	775	265	N/A	63
Westbrook WBK20	1			-	212	350	450	270	N/A	16
Whitmore WMR20	1			2.0	212	620	520	220	65	6
Wynford WYN20AB, WYN20BR, WYN20CH		1		2.0	9	620	520	155	55	36-37
<b>X1</b> X1B, X1S		1		1.0	9	582	519	198	70	39
Yeominster YEO20			1	2.0	60	395	631	214	N/A	63
Zamora ZAM20		1		2.0	9	665	603	226	N/A	43

# Technical Specification

### NOTES

 See relevant product page for opening requirements All dimensions are shown in millimetres. Please allow +/- 5mm tolerance.

### Surrounds





HolwellGDS1AMaple effectBlack back panel & hearth1200111339528042058043kgAshmoreGDS1Mahogany effectCream back panel & hearth1200111339528042058043kgRockbourneGDS3Natural stone effectNatural stone effect back panel1200108535025342058048kg	Surrounds	Model No.	Finish of surround	Finish of back panel	A	В	С	D	E	F	Weight of Surround
Rockbourne  GDS3  Natural  Natural stone  1200  1085  350  253  420  580  48kg	Holwell	GDS1A	Maple effect		1200	1113	395	280	420	580	43kg
	Ashmore	GDS1	0 ,		1200	1113	395	280	420	580	43kg
& hearth	Rockbourne	GDS3		effect back panel	1200	1085	350	253	420	580	48kg

All dimensions in mm

### Accessories

#### ALTERNATIVE FUEL BEDS

- OMLLIN Large logs for Opti-myst<sup>®</sup> inset fires (Danville, Sacramento, Whitmore)
- OMWFPB Pebble bed for Opti-myst<sup>®</sup> wall fires (Tahoe, Redway, Burbank)

Large log fuel bed for inset Opti-myst<sup>®</sup> fires.

#### SPACER KITS

OSP002 - to fit Danville, Sacramento and Whitmore. SPA-OF1 - to fit Montclair and Stamford.

#### HEARTH PAD

• Suitable for electric fires and electric stoves ONLY

D

- Slate effect finish (HPD001)
- Approximate dimensions: 15mm (H) 800mm (W) 380mm (D)



HPD001 shown on page 41 and page 49

### Detailed dimensions – Optiflame® and Opti-myst® electric inset fires

PLAN VIEW - INSET FIRES А Е PROFILE VIEW -F **INSET FIRES** G н

	А	В	С	D	Е	F	G	н					
Adagio	390	344	55	10	95	55	555	130					
Ashington	390	344	55	10	80	55	555	116					
Aspen	390	344	55	10	75	55	555	107					
Chalbury	390	344	55	10	80	55	555	110					
Danesbury	390	344	55	10	70	55	555	115					
Danville	397	360	65	N/A	128	65	536	166					
Delius	390	344	55	10	75	55	555	125					
Elda	390	344	55	10	70	55	555	107					
Exbury	390	338	70	26	89	70	544	134					
Freeport	390	344	55	10	75	55	555	125					
Horton	390	344	55	10	75	55	555	115					
Loxley	390	338	70	26	89	70	544	134					
Montclair	364	364	70	N/A	84	75	565	80					
Rockport	390	344	55	10	95	55	555	130					
Sacramento	397	360	65	N/A	128	65	536	166					
Stamford	364	364	70	N/A	84	75	565	107					
Whitmore	397	360	65	N/A	128	65	536	166					
Wynford	390	344	55	10	70	55	555	100					
X1	390	338	70	26	83	70	544	128					
	All dimer	All dimensions are shown in millimetres.											

All dimensions are shown in millimetres. Please allow +/\_ 5mm tolerance.

#### STOVE PIPE

- Stove pipe kit compatible with Club CLB20R-LED,
- Springborne SBN20R, Tango TNG20R, Brayford BFD20R
- 'Slot together' construction allows for two different height/depth options#
- Part no. STP001







# The solid fuel stove collection

### Multi-fuel stoves from a name you can trust.

Multi-fuel stoves provide an unrivalled combination of characteristics; as well as being highly efficient heating appliances they also offer the mesmerising appearance of real flames and use, when burning wood, a sustainable, carbon-neutral source of fuel.

There are significant environmental benefits to using wood as a fuel for heating - wood is considered carbonneutral because burning logs release into the atmosphere only the carbon that the tree absorbed through photosynthesis while it was growing. Wood is a renewable resource and is often available locally, reducing the need for transportation.

The quality and type of wood burnt greatly affects the performance of a stove; the lower the moisture content of the wood, the higher the potential heat output and the lower the emissions and amount of soot produced. Wood fuel should be untreated hardwood logs that have been cut, split and seasoned for at least twelve months (left to dry somewhere undercover but with free air circulation) or kiln-dried so that the moisture content is less than 20%. Some of the best species of timber for burning are ash and beech. Softwood species, particularly pine and fir, make poor firewood and due to their high resin content quickly create tar-like deposits in the chimney, necessitating frequent sweeping.

The Dimplex range of stoves includes five models that are Defra-exempted for wood-burning in UK Smoke Control Areas. An exempt appliance can be used to burn wood in designated Smoke Control Areas in which wood-burning would otherwise be illegal. Locations of Smoke Control Areas can be found on www. uksmokecontrolareas.co.uk

Many of the stoves in the Dimplex range are multi-fuel appliances which means that in addition to burning wood, they can also burn most manufactured smokeless fuels to increase flexibility in fuel supply and in most models, provide increased heat output.

All stove installations should be carried out by suitably qualified individuals and comply with relevant Building Regulations. Dimplex strongly recommends using a HETAS-registered installer; you can find details of your local installers on www.hetas.co.uk or by phoning 0845 634 5626. Many of the fireplace retailers who stock Dimplex stoves have their own HETAS-qualified installation teams and they can advise you on flue requirements and product suitability before purchase.

\*10 year warranty on all new Dimplex solid fuel stoves. Terms, conditions and exclusions apply.

See www.dimplex.co.uk/stoves for full details.

### After Sales Service

If you require after sales service please visit www.dimplex.co.uk/support

### **CF Mark**

Our products carry the CE mark complying with European safety standards and the European Standard for electro magnetic compatibility.

British Electrotechnical Approvals Board BEAB Approved The mark of the British Electrotechnical Approvals Board signifies that the appliance bearing it has been produced to the stringent safety requirements for domestic electrical appliances as laid down in BSEN60335.

All Dimplex electric fires are approved by BEAB or awaiting approval at time of printing.

### **Specifications**

Dimplex policy is one of continuous improvement; the Company therefore reserves the right to alter specifications without notice. Although every care has been taken in the reproduction of product finishes in this brochure, the colour photographs and the flame effects should be taken only as a guide. The information contained in this brochure is correct at the time of printing. You are advised to consult your dealer before purchasing. For a list of stockists please visit www.dimplex.co.uk/stockist

### The Dimplex Range

Dimplex offers the widest range of electric space and water heating products in the world – nearly 700 – to meet almost any heating need. In addition to this publication, we have a wide range of brochures for both domestic and commercial applications. Please visit our website for more information.











Quantum<sup>®</sup> brochure



Q-Rad electric radiator brochure



Towel rail brochure



Allwood Fireplaces Ltd. Units 3

Stockport, Cheshire SK1 2AE

Telephone: 0161 300 4363

Spark Business Park, Hamilton Road,

manufacturers.

**Danesbury Black** 

Aspen

Delius

Renewable heat for homes



**Dimplex Website** 

How to buy spare parts



X1 Black

Meribel

ST3 1PN

Our website is full of information which may be useful to you including:

Videos of the Opti-myst and Optiflame effects

Installation and operating instructions

Visit www.dimplex.co.uk/fires today!

ASP20

DLS20

DAN20BL

Information on our range of solid fuel fires

Selected surrounds featured in this brochure were supplied by the companies listed below. Any surround not listed is no longer available. Please note that

some of the surround designs listed may have been discontinued by their

Details of your local stockists – including where you can see a particular fire on display

SmartRad® cylinders



Danesbury Antique Brass DAN20AB

OER, Fireplace Works, Normacot Road

Longton, Stoke on Trent, Staffordshire

Telephone: 01782 319350

www.oerfireplaces.com

Hot water



X1B

MRB20

Commercial brochure



Telephone: 0191 455 3571

Horton

Horton

Wynford

Wynford

Solid fuel stove brochure

brochure

© Dimplex All rights reserved. Material contained in this publication may not be reproduced in whole or in part, without prior permission in writing of Dimplex.

Dimplex is a Registered Trade Mark in the United Kingdom. All Optiflame fires are protected by patent nos GB2230335, AU621713, USA4965707, JE63651 and NZ232435 Opti-myst and Opti-V effects are protected by multiple worldwide patents.

ting for a

brochure

All the products shown in this brochure are protected by intellectual property rights owned by Dimplex or members of the Glen Dimplex Group on an international basis. The Glen Dimplex Group of Companies will actively protect these rights.

Dimplex, Millbrook House, Grange Drive, Hedge End, Southampton, SO30 2DF. Tel: 0844 879 3588. Calls cost 7p per minute plus your telephone company's network access charge. Republic of Ireland enquiries: Tel +353 (0)1 8424 277, email sales@dimpco.ie or visit www.dimpco.ie For Northern Ireland, contact Glen Dimplex N.I. Limited, 5 Charlestown Avenue, Charlestown Industrial Estate, Craigavon, Co, Armagh BT63 5ZF Tel: 02838 337317

HTN20BR

HTN20BL

WYN20CH

WYN20BR

Be Modern Group, Western Approach

South Shields, Tyne & Wear NE33 5QZ

D1801/1016