Uniform 2 Large Doors Storage Cupboard

Size (mm): 800W x 350D x 1870H

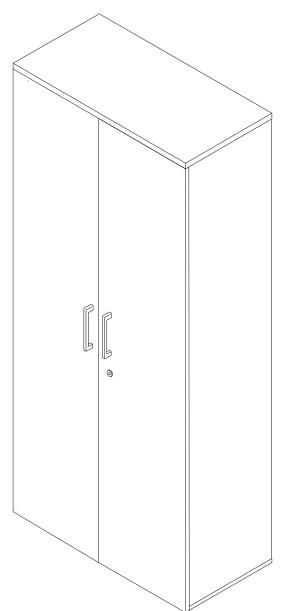
www.jasonl.com.au

Need help!

Call us on **1300 527 665**







Uniform 2 Large Doors Storage Cupboard


Size (mm): 800W x 350D x 1870H

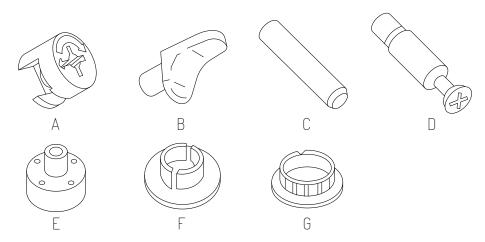
www.jasonl.com.au

Need help!

Call us on 1300 527 665

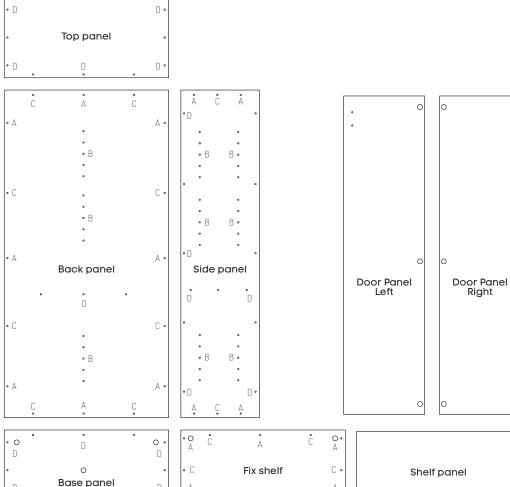






COMPONENTS

- Minifix Housing x21
- Collar Stud x15
- Rubber Wood Dowel M8 x40mm x21
- Minifix Connecting Bolt x21
- Adjustable Leveller N2880 x5
- Leveller N2880 Cap x5
- Deco Cap x5
- Top Panel x1
- Back Panel x1
- Side Panel x2
- Base Panel x1
- Shelf Panel x3
- Fix Shelf x1
- Door Panel x2
- Safety hook *



0 •

D

0 4

Uniform 2 Large Doors Storage Cupboard

Size (mm): 800W x 350D x 1870H

www.jasonl.com.au

Need help!

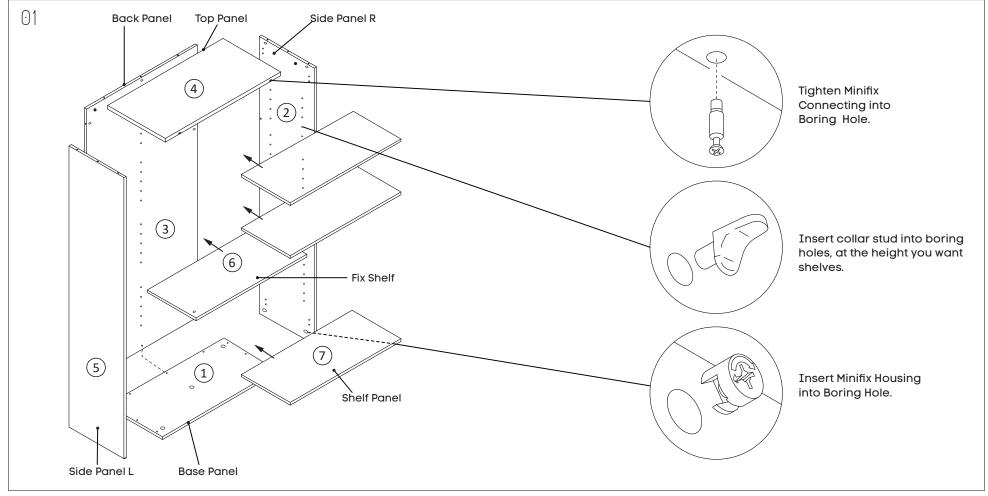
Call us on **1300 527 665**







Function of Klix Cam Turn for locking 75° Min - 195° Max Make sure the arrow is pointing upwards before inserting into the panel's hole.



Uniform 2 Large Doors Storage Cupboard

Size (mm): 800W x 350D x 1870H

www.jasonl.com.au

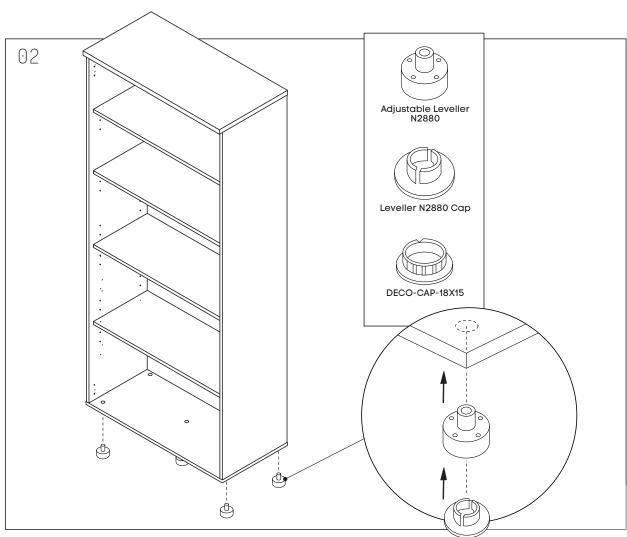
Need help!

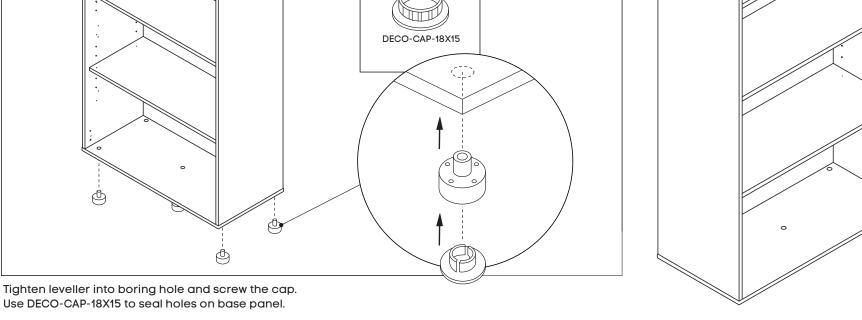
Call us on 1300 527 665





Page 4 of 5





Uniform 2 Large Doors Storage Cupboard

Size (mm): 800W x 350D x 1870H

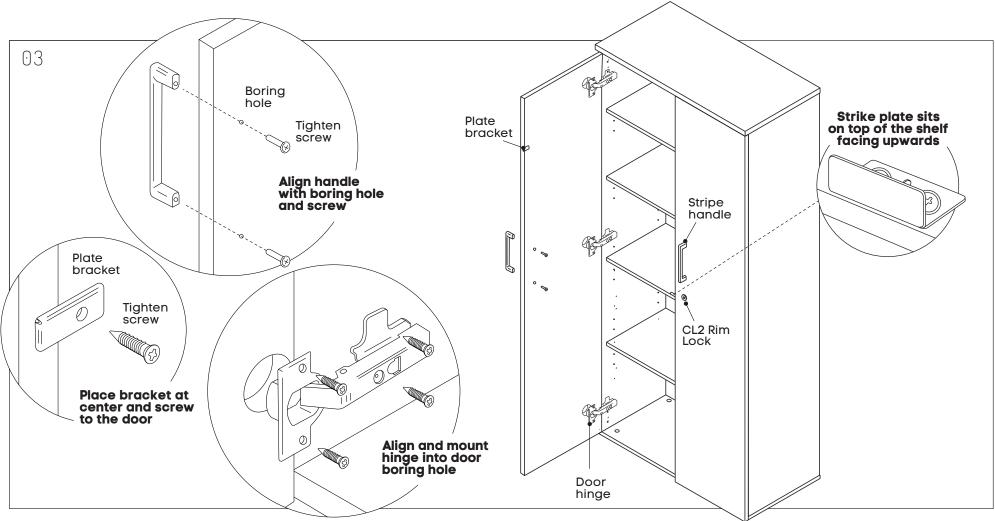
www.jasonl.com.au

Need help!

Call us on **1300 527 665**







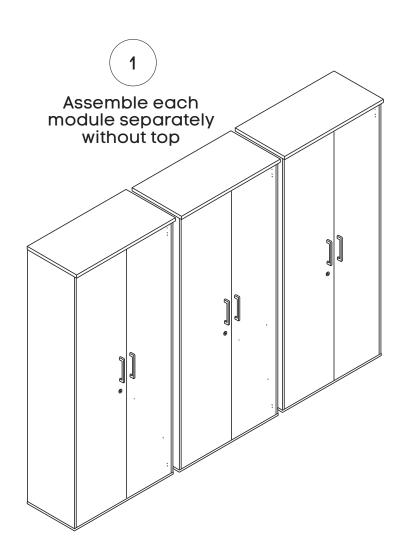
If you have purchased storage units that are 1600mm or 2400mm wide

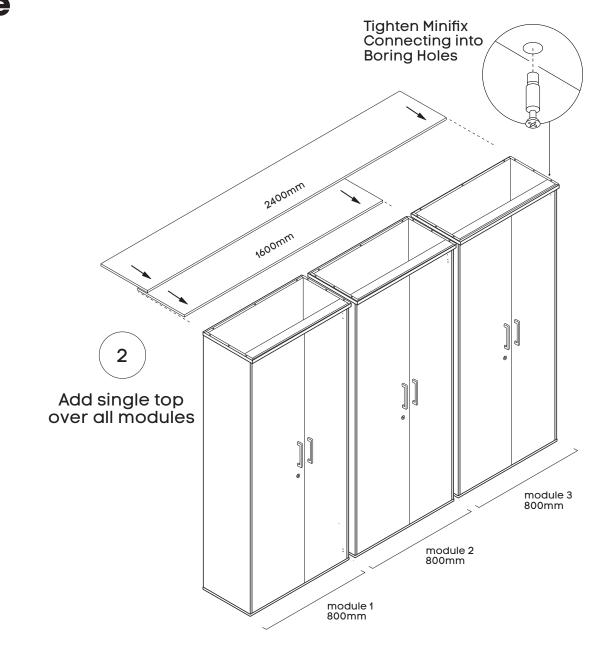
www.jasonl.com.au

Need help!

Call us on **1300 527 665**







Uniform 2 Large Doors Storage Cupboard

Size (mm): 800W x 350D x 1870H

www.jasonl.com.au

Need help!

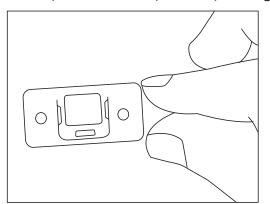
Call us on 1300 527 665



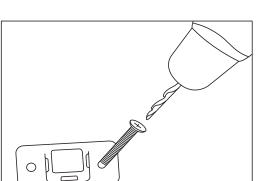


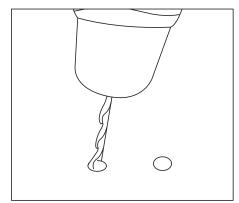
Safety hook *

Large furniture provides ample storage space while making your home look great. If you have kids at home, you should firmly secure your large and heavy furniture to prevent it from toppling.




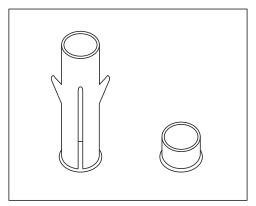
First set the location for install



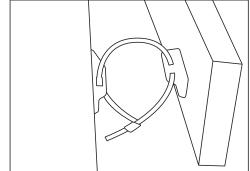


Select the location where the wall is installed and punch 08 mm





Install the screw expansion tube into the hole



Adjust the distance of the connecting belt and complete the installation

Mounting screws Choose a location that is fixed in the furniture JasonL strongly recommends that the safety hook will be utilized in all circumstances to prevent falls when the bookcase is installed on uneven ground, is unevenly packed or is interfered with by pets, children, or as a result of any other household or commercial activity. We disclaim all liability for any loss occasioned in the event that the safety hook is not used or has been improperly installed

