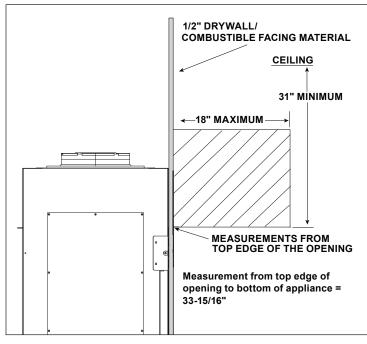


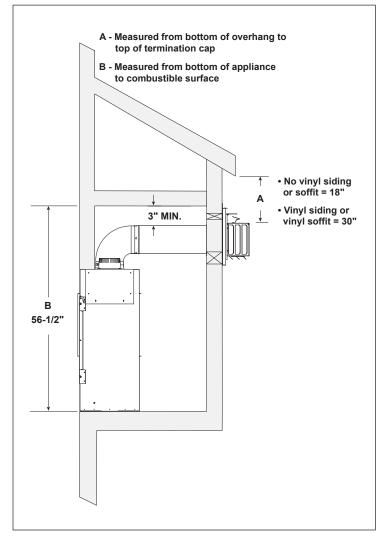
Reference install manual for additional venting scenarios

PRIMO-II-72

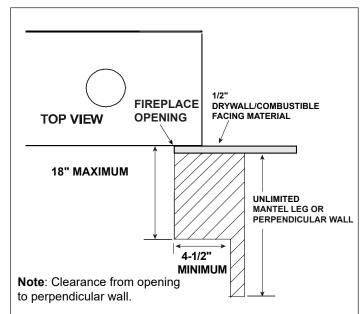
COMBUSTIBLE OR NON-COMBUSTIBLE MANTELS



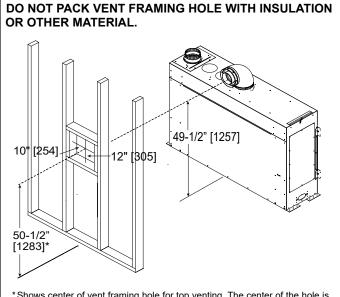
EXTERIOR CHASE MINIMUM HEIGHT REQUIREMENTS



COMBUSTIBLE OR NON-COMBUSTIBLE MANTEL LEGS OR WALL PROJECTIONS



WALL PENETRATION



* Shows center of vent framing hole for top venting. The center of the hole is one 1" (25mm) above the center of the horizontal vent pipe.

Note: Center of the horizontal vent pipe to the vertical measuring surface of a trap cap is 5" (127mm).

PRODUCT LISTING CODES	
US	ANSI Z21.50-2019
CAN	CSA 2.22-2019

Product information provided is not complete and is subject to change without notice. Product installation must adhere strictly to instructions accompanying product to avoid risk of fire and potential injury.



No one builds a better fire

Heat & Glo — A Brand of Hearth & Home Technologies 7571 215th Street West | Lakeville, MN 55044 877-486-9123 | heatnglo.com