# LT1

TALL LINEAR GAS FIREPLACE



pertained BON VOYAGE floor-sport floor-spo

LT1's V-Class burner delivers our most outstanding radiant fire yet.

Valor

Radiant Gas Fireplaces

## THE SCIENCE OF WARMTH<sup>TM</sup>

Since 1890, the Valor family has been pioneering radiant heat technology that generates constant, comfortable warmth within your home.

#### **RADIANT HEAT**

We put radiant heat into every fire, the most comfortable warmth we know. You can feel it.

#### **REALISTIC LOGS**

High definition, low mass fiber ceramic logs heat up and glow quickly, radiating warmth.

#### **HEATSHIFT**™

Select the finish you want, knowing that your artwork, TV and construction materials stay cooler and protected.

#### **SAFETY**

Our fires are put through rigorous safety testing in our in-house CSA approved lab.



#### **CONVECTIVE HEAT**

Convective heat is the secondary heat our fireplaces produce, redistributed thanks to HeatShift.

#### **ENHANCED FLAME**

Our V-Class burners create realistic, soothing flames and ambient glowing embers that radiate heat better than ever.

#### **EFFICIENCY**


Radiant heat and zone heating technology are up to 30% more efficient than central forced air systems.

#### **ADJUSTABLE HEAT**

Valor 10 remote control adjusts flame for constant, even warmth without having to cycle the fire on and off.

#### **CERAMIC GLASS**

Durable and robust ceramic glass improves radiant performance.





#### BIRCH

## 1 FIRE BEDS

Select a fire bed that suits your decor and personal style. Which fire bed will you enjoy most?

See videos of the LT1 fireplaces on our website: valorfireplaces.com/lt1





DRIFTWOOD



**ROCK AND SHALE** 



**SPLITWOOD** 



**MURANO GLASS** 





## **2** LINERS

Selecting a liner is an important choice, particularly in the LT1 fireplace where the liners feature prominently.


Visit a Valor dealer to see a sample in person or visit <u>valorfireplaces.com</u>

#### **FLUTED BLACK**





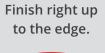
**PLAIN BLACK** 



REFLECTIVE GLASS









**LIGHT ON** 

Sits flush with wall and fireplace screen.




Enjoy a bright fireplace all year long with the LT1's overhead lighting feature—with the fire on or off. Looks great in the summer!

**LIGHT OFF** 

Covers rough wall edges.

#### 1" ADJUSTABLE TRIM (2575LFB)





Fireplace screen frame sits proud of wall.

## **3** TRIM


The LT1 offers two types of framing: the Clean Install kit and the 1" Adjustable Trim. Ask your Valor dealer which trim will work best with your renovation.

#### **CLEAN INSTALL KIT**

The Clean Install kits allows you to tile or finish right up to a clean edge of the fireplace. The fireplace screen frame sits inside the edge and flush with the CIK and wall.

#### 1" ADJUSTABLE TRIM

This trim covers 1" of your wall finish and is adjustable to accommodate various depths of finishes. The fireplace screen frame sits proud of the trim and wall.



## **ENERGY EFFICIENCY**

At Valor we use recognized
Canadian and US government
testing methods to determine our
energy efficiencies, and ensure our
products perform in your home
as rated. All our fireplaces are
available as natural gas or propane.

LT1	NG	LP
EnergGuide	70%	70%
High	34000	34000
Low	20000	22000
Max Output*	24446	24446

Find out more about Valor's energy efficiency: valorfireplaces.com/efficiency



\* EnerGuide ratings and outputs have been determined without a fan/blower, using the CSA P.4.1-15 test method. Certified to ANSI Z21.88/CSA 2.33 Vented Gas Fireplace Heater American National Standard. CGA-2.17-91 Gas Fired Appliances for use at High Altitudes.



## **HEATSHIFT**

Find out more online:



#### **IMPROVES PERFORMANCE**

Harnessing convective warmth, up to 60% of fireplace heat rises and flows through HeatShift and back into the room. The remaining radiant heat emanates from the fireplace, keeping you warm.

#### **KEEPS WALL COOLER**

Pioneered by Valor, our unique HeatShift System naturally circulates up to 125 cubic feet of convective heat per minute through hidden ducts and back into the room—avoiding surface areas above the fireplace.

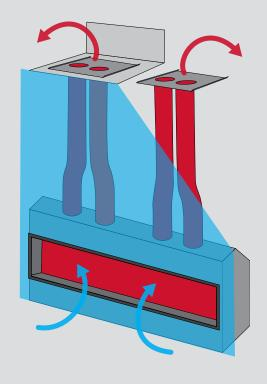
#### **HEATSHIFT IS REQUIRED WITH THE LT1.**

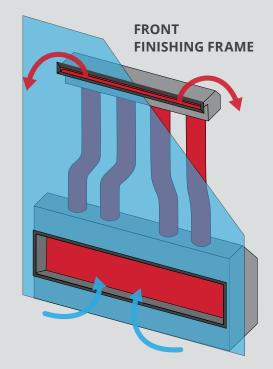
Choose from three HeatShift options, including front, side and top (hidden) outlet positions:

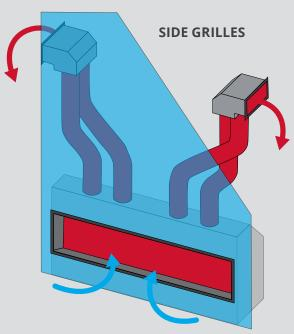
- The front finishing frame comes in three lengths: 30", 38" and 48".
- The side grilles offers a redirect of the heat to different areas of the room.
- The valance is discretely hidden near the top of the wall—architectural in style.

Whatever your choice, we have a HeatShift solution for you.

#### **TOP HIDDEN VALANCE**







#### NO ELECTRICITY REQUIRED

Heatshift circulates heat naturally using gravity and Valor product ingenuity—no need for a fan or electricity. No power—not a problem for a Valor.

#### **DESIGN FLEXIBILITY**

Run standard finishing materials right up to the fireplace surround, including drywall, wood, tile and stone. Install mantels lower than usual at a one-to-one ratio of depth to height from the fireplace surround.

#### **CONSTRUCTION MADE EASY**

Unlike many competing products, Valor fully ducts
HeatShift for clean, safe air quality. HeatShift is built and designed in North America for North American homes, meeting building code requirements.



## **VALOR 10: REMOTE**

Learn more about our remotes:

Standard with the LT1, the Valor 10 interactive remote control has up-to-the-moment information on the state of your fireplace—such as temperature and other customizable settings. To find out more, go to valorfireplaces.com/remote





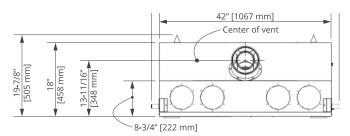
## **VALOR 10: APP**

The Valor 10 remote pairs with the Valor 10 App so you can control your fireplace with your smartphone. To find out more, go to valorfireplaces.com/valor10

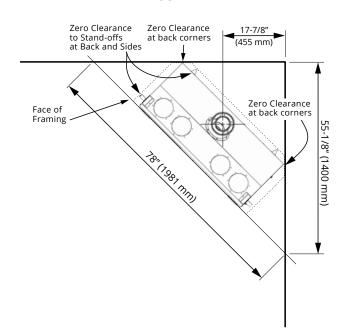


## **DIMENSIONS**

#### **TOP VIEW**

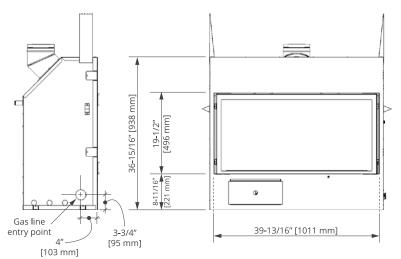


#### **CORNER VIEW**

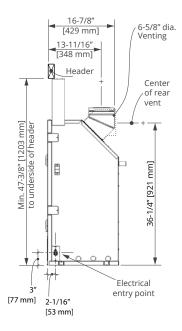


#### **LEFT VIEW**

#### **FRONT VIEW**



#### **RIGHT VIEW**



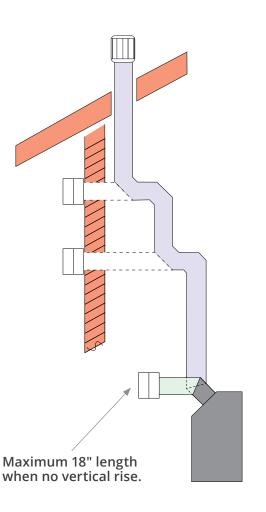
ALWAYS REFER TO THE INSTALLATION MANUAL FOR COMPLETE INSTRUCTIONS. valorfireplaces.com/manuals



**OWNER** 



**INSTALLER** 



## **OPTIONS**

#### LT1 DIRECT VENT ENGINE

Natural Gas	2500KN
Propane	2500KP

#### 1 FIRE BEDS

Birch	1505BLKV2
Splitwood	1505SWKV2
Driftwood	1505DWKV2
Rock and Shale	1514RSS
Murano Glass	1500DGM

#### 2 LINERS

Plain Black	2560PBL
Fluted Black	2515FBL
Reflective Glass	2525RGL

#### 3 TRIM

Clean Install Kit	2530CIK
Finishing Trim	2575LFB

#### **HEATSHIFT** (required)

Included with LT1	LDK6
Choose from options below:	
48" Plenum + optional white Finishing Frame	LDK1 + LDK2
38" Plenum + optional white Finishing Frame	LDK4 + LDK5
30" Plenum + optional white Finishing Frame	LDK9 + LDK10
14" Plenum (2), including white Grilles	LDK3
Top hidden valance	LDK7

#### **OPTIONAL**

WiFi kit	GV60WIFI
Outdoor Conversion Kit	GV60CKO
Colinear Adapter	1156CLA
Remote Blower (LDK1 and LDK4 only)	1270RBK

#### **△ WARNING**

This product can expose you to chemicals including Benzene, which is known to the State of California to cause cancer and birth defects or other reproductive harm.

For more information go to www.P65Warnings.ca.gov

Designed and manufactured by Miles Industries Ltd. 2023 Copyright Miles Industries Ltd. 2023









