

2014-2020 Ram 2500 Train Horn Mount

877-209-8179

Sales@hornblasters.com

ATTENTION

:::::BEFORE POWDER-COATING YOUR MOUNT:::::

*****BEFORE INSTALLING HORNS ON YOUR MOUNT****

TEST FIT THE MOUNT TO THE TRUCK

THERE ARE VARIATIONS THAT ARE NOT COMMEN, BUT ARE A POSSIBILITY WITH TRUCK MANUFACTURING.

THESE VARIATIONS MAY EFFECT HOW THE MOUNT FITS ON THE TRUCK.

HORNBLASTERS DOES NOT COVER POWDER-COATING FEES ON HORN MOUNTS

2014-2020 Ram 2500 Goliath Horn Mount





Remove spare tire Remove heatshield Remove spare tire crank assembly




Cut down half circle as far as you can Using a sawzall or cutoff wheel.

2014-2020 Ram 2500 Goliath Horn Mount







Attach bracket to factory threaded holes using provided hardware. If you have a factory 5th wheel, this bracket will not be used.

2014-2020 Ram 2500 Goliath Horn Mount





