




Official Distributor

800-971-1442 | orders@aquablumosaics.com www.AquaBluMosaics.com



- 3 Patterns, 8 Colors, 2 Finishes
- · Repeating, interlocking sheets





Marina Natural

Marina Mixed

Stellar Natural


Stellar *Mixed*



- 3 Patterns, 8 Colors, 2 Finishes
- · Repeating, interlocking sheets



1½ x 3" Brick







Pastoral Mixed

Sandbar Mixed









Morning Sky Natural

Morning Sky Mixed


Blue Stream Natural

Blue Stream Mixed









Marina Natural Marina Mixed

Stellar Natural


Stellar Mixed



- 3 Patterns, 8 Colors, 2 Finishes
- · Repeating, interlocking sheets



Splash

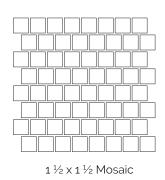


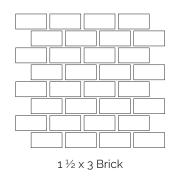


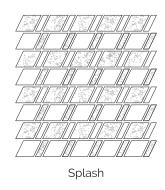
- · 3 Patterns, 8 Colors, 2 Finishes
- · Repeating, interlocking sheets



Just like your choices in fashion or friends, your pool design is a reflection of your personality. Reflections glass mosaics use color and texture to tell your design story. These float-glass tiles showcase a palette and style inspired by modern design—the clean, straight lines give you reason to pause and exhale. Choose the Natural finish for an elegant and tranquil look, and the Mixed finish for bolder expression with its blend of textured and smooth glass tiles. Your pool should reflect who you are, so find your reflection…and dive in.









Official Distributor

800-971-1442 | orders@aquablumosaics.com www.AquaBluMosaics.com

Technical Specifications

SIZES	SHEET SIZE	SHEET COVERAGE	
1½ x 1½ " Mosaic	11.89" × 11.89"	0.98 SQ/FT	
1½ x 3" Brick	11.89" × 11.89"	0.98 SQ/FT	
Splash	11.14 " × 11.89"	0.92 SQ/FT	
RECOMMENDED (JSAGE		
		SUITABLE	
WALLS / BACKSPLASHE	S	✓	
SHOWER WALL		✓	
STEAM SHOWER		✓	
POOL WATER LINE		✓	
POOL, SPA OR WATER FEATURE (FULLY SUBMERGED)			
FIRE FEATURES		√ *	
FLOOR APPLICATI	ONS		
	TEST METHOD	BOT-3000 SUITABLE	
INTERIOR DRY	N/A	✓	
INTERIOR WET	≥ 0.42	X	
EXTERIOR WET	≥ 0.60	X	
EXTERIOR SLOPED AREA	S ≥ 0.65	X	
PLEASE CONTACT US FOR USE IN COMMERCIAL APPLICATIONS.			
LEGEND			
✓ - SUITABLE FOR USA	AGE		
X - NOT SUITABLE FOR	RUSAGE		

- ACCEPTABLE FOR USE NEAR OPEN FLAME OR HEAT SOURCE; PLEASE SEE

INTERIOR PAGES FOR SUITABILITY OF SPECIFIC BLENDS.

GROUT JOINT RECOMMENDATION		SHADE VARIATION
1/8" (3 mm)		V1 - V2 SLIGHT VARIATION
TESTING		
BREAKING STRENGTH	ASTM C-648	≥ 650 PSI
WATER ABSORPTION	ASTM C-373	IMPERVIOUS ≤ 0.01%
CHEMICAL RESISTANCE	ASTM C-650	UNAFFECTED
FREEZE / THAW	ASTM C-1026	UNAFFECTED
THERMAL SHOCK	ASTM C-484	PASSED

NOTES

Since variations are common in artistic glass tile, we recommend final selection be made from an actual tile mock-up. To achieve optimal results in shading, layout and design, tile should be randomly selected from multiple boxes during installation. We recommend a minimum of 10% overage on all orders. On dimensional patterns, using a grout bag is the best method to target competent and successful grout application. Grout floats should not be used due to the luster glaze. please take care when grouting and protect surface from abrasion. Installation constitutes acceptance. We advise retaining control samples to aid in color matching if additional material is required (match not guaranteed).

TILE SHEETS ARE PAPER-FACE MOUNTED.

FOR FURTHER TECHNICAL DATA OR INSTALLATION GUIDELINES, PLEASE VISIT: www.MurrineMosaics.com