





# **GLOW MOSAICS CATALOG**

# **MOSAIC TYPE DEFINITIONS**

PAGE 3

### **DOLPHINS**

**PAGES 4 & 5** 

### **FISH**

PAGES 6 & 7

## SEA CREATURES

**PAGES 8 & 9** 

### **SEASHELLS**

PAGES 10-13

### **SEATURTLES**

PAGES 14 & 15

# **NUVO-GLO™ EXCLUSIVES**

PAGES 16 & 17

# **TRUE-GLO™ MOSAICS**

PAGES 18 & 19

# **FAQS ABOUT GLOW MOSAICS**

PAGE 20

# INSTALLATION INSTRUCTIONS

PAGE 21

# **OUR GLOW MOSAIC CATALOG IS EXPANDING!**

Adding Element Glo Glow Mosaics to your pool can be an exciting adventure. Proper planning is important, especially if you're particular about how each mosaic is going to be placed in your pool and the glow continuity after dark.

At Element Glo, we are continually thinking of ways to serve our customers better by providing new and innovative options. We will be introducing variations to existing mosaics and developing new and exciting designs. The definitions of the types of mosaics we have below will provide details of what is to come.

# TYPES OF MOSAICS FROM ELEMENT GLO™



### **ELEMENT-GLO™ MOSAICS -** (Every page except 16—19)

Colorful mosaics that glow in a range of cool tones on the color spectrum. Each ELEMENT-GLO Mosaic is bright and colorful by day and add consistency of color at night via a range of glow colors from electric blues to neon greens.

For every mosaic added to the Element Glo Catalog, there will be an "ELEMENT-GLO" version of each mosaic.

### **AFTER-GLO™ MOSAICS**

Glow mosaics that can be installed (glued) to the surface of any existing pool that is filled with water. The types of pools AFTER-GLO mosaics can be installed in include fiberglass pools, vinyl pools, traditional pool surfaces, and more. Each mosaic is thinner than the other types of mosaics currently available and contain smooth, beveled upper corners to make them non-intrusive to the touch.

TRUE-GLO™ MOSAIC - (PAGES 18 & 19)

Mosaics with TRUE-GLO™ technology contain proprietary glow formulas that allow the mosaics to glow the same color as the day color. The Clownfish mosaic in this catalog is a great example of the first glow mosaic available in a TRUE-GLO™ version. The ELEMENT-GLO™ version of the Clownfish glows beautiful greens and blues, while the TRUE-GLO™ version glows the same colors as the day colors, orange and white.



### **NUVO-GLO™ EXCLUSIVE MOSAICS - (PAGES 16 & 17)**

Mosaics that are NOT sold separately and can only be purchased when purchasing the NUVO-GLO $^{\text{\tiny{M}}}$  UV Lighting System for your pool.

MORE INFORMATION HERE.



SOLPHINS



# PLAYFUL DOLPHIN

Who doesn't love Playful Dolphins? These dolphins are bright and look amazing individually or you can couple two of them together to form a perfect playful circle. **16 tiles** and glows blue at night. **Available left or right-facing.** 

### SIZE:

NIGHT

SMALL - 12" x 6" - \$85





# NIGHT

# LARGE PLAYFUL DOLPHIN

Out of popular demand, we created this **NEW** larger version of the Playful Dolphin, which is featured in our super large YIN YANG DOLPHIN design. **38 tiles** and glows blue and turquoise at night. **Available ONLY right-facing.** 

### SIZE:

LARGE - 33" x 18" - \$595

**BUY NOW** 



# DAY


# JUMPIN' DOLPHIN

The Jumpin' Dolphin is huge and is perfect for a large circular pattern on the bottom of your pool or you can combine this dolphin with our Dancing Dolphin to create a wave of dolphins. See "WAVE DOLPHINS." **51 Tiles** and glows shades of blue at night. **Available left or right-facing.** 

### SIZE:

LARGE - 30" x 13" - \$425





# DANCING DOLPHIN


Add a little rhythm to your pool with our NEW Dancing Dolphin. At 30" long, this dolphin is bright and is sure to be a conversation piece at your next pool party. This dolphin goes perfect with our Jumpin' Dolphin. See "WAVE DOL-PHINS." **56 tiles** and glows shades of turquoise and blue at night. **Available left or right-facing.** 

### SIZES:

LARGE - 30" x 10" - \$375







# YIN YANG DOLPHIN

At 39" from flipper to flipper, this is the largest mosaic in the Element Glo collection. This mosaic features two Large Playful Dolphins swimming in a circular pattern around a yin yang wave.


140 tiles that glow a combination of contrasting blues and greens at night. ONLY available with dolphins swimming clockwise.

### SIZES:

LARGE - 39" x 39" - \$1495

**BUY NOW** 





# **WAVE DOLPHINS**

This dolphin combination features our Jumpin' dolphin and Dancing Dolphin designs that form a perfect wave. Place them on the walls or in a creative pattern on the bottom of your pool. **107 tiles** and glows shades of turquoise and blue at night. **Available left or right-facing.** 


### SIZES:

LARGE - ~60" x 24" - \$796









# **ANGELFISH**

With a rainbow of brilliant colors by day, and beautiful cool blue and green tones by night, the Glow in the Dark Angelfish Pool Mosaic is sure to make your pool the talk of the block.


19 tiles. ONLY available right-facing.

### SIZES:

SMALL - 12" x 9" - \$125 MEDIUM - 16" x 12" - \$205 LARGE - 20" x 15" - \$365







# **BUTTERFLYFISH**


As one of the original designs that kicked off the popularity of Element Glo Mosaics, the Butterfly Fish is cute, brilliant and playful! **17 Tiles** and glows shades of blue at night. **ONLY available right-facing.** 

### SIZES:

SMALL - 13" x 8" - \$85 MEDIUM - 17" x 10" - \$165 LARGE - 21" x 13" - \$245

**BUY NOW** 





# MOORISH IDOL FISH

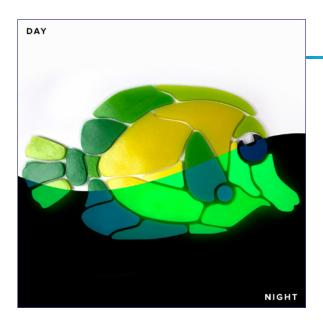
"Sharkbait HOO-HA-HA!"

Now one of the most popular fish in the ocean can light up your pool at night in green and blue hues. 21 Tiles. **ONLY available left-facing.** 

### SIZES:

SMALL - 13" x 12" - \$175 MEDIUM - 17" x 15" - \$265 LARGE - 20" x 19" - \$405





# YELLOW TANG


Who wouldn't love a school of Yellow Tangs swimming alongside you and your family in your pool? Purchase all three sizes to complete your school! **24 Tiles** and glows shades of blues and greens at night. **ONLY available right-facing.** 

### SIZES:

SMALL - 12" x 7" - \$85 MEDIUM - 17" x 10" - \$185 LARGE - 20" x 11" - \$275







# **CLOWNFISH**


As one of the most familiar fish in the ocean, this **NEW** Clownfish glow in the dark pool mosaic is super bright and colorful and is also available with **True-Glo™** Technology (see "Mosaic Types" on page 3). **17 tiles** with green and blue glow. **Available left or right-facing.** 

### SIZES:

LARGE - 11" x 6" - \$70





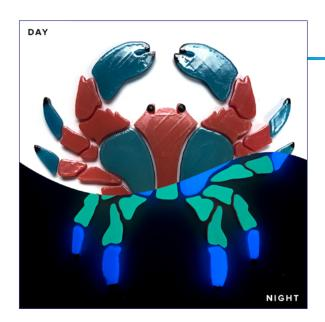


# **BLUE TANG**

COMING SOON! The Clownfish, Moorish Idol Fish, and the new Blue Tang all have a special place in our hearts. The Blue Tang will be out February 2021 and will glow vibrant in brilliant blue hues and will be available in a **True-Glo**™ version as well.







# **CRAB**

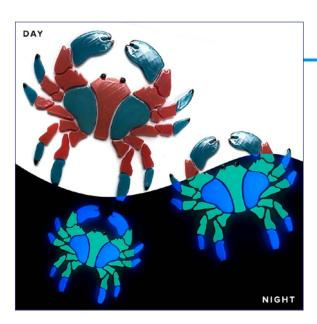
Always a top-seller, these playful crabs come in three different sizes and are accented with glossy black tips on the ends of the claws and small button eyes. **33 tiles** for each size. Glows blue and aqua.

### SIZES:

SMALL - 6" x 6" - \$40 MEDIUM - 8" x 8" - \$60 LARGE - 10" x 10" - \$110







# **CRAB FAMILY**


Addicted to crabs or perhaps it's your astrological sign? This crab family is perfect for beach entries, the steps in your pool or spa or just solitarily grazing on the bottom of your pool. This Crab Family contains one each of the large, medium, and small crabs.

### SIZES:

SMALL, MEDIUM, and LARGE - \$200

**BUY NOW** 





# **BUBBLY STARFISH**

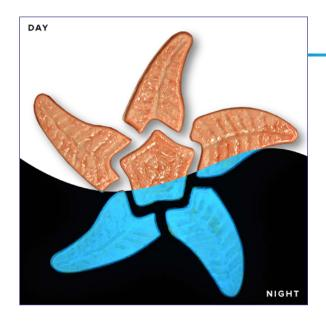
As an official Element Glo top-seller, this starfish is proudly displayed in hundreds of pool across the nation. The Bubbly Starfish is just one 6" textured tile of brightness at night and makes an excellent marker in your pool.

### SIZES:

MEDIUM - 6" x 6" - \$35







# **STARFISH**

This articulated starfish is natural-toned with a thinly coated Firefly (gree) patina to add to its dimension. Each tile is textured and provides a smooth relief to the touch. **6 tiles** that glow blue and green at night.

### SIZES:

LARGE - 8" x 8" - \$65







# LARGE RED SEAHORSE


The Large Seahorse is BIG and is sure to be a spotlight in your pool. Available in two daytime variances, red and blue, this seahorse can fit any underwater glow in the dark seascape your mind can imagine. **29 tiles. Available left or right-facing.** 

### SIZES:

LARGE - 11" x 24" - \$335

**BUY NOW** 





# LARGE BLUE SEAHORSE

Now you can have the best of both worlds; the Large Blue Seahorse covers the cooler color spectrum, while the Large Red Seahorse above is perfect for those who enjoy warmer tones. 29 tiles. Available left or right-facing.


### SIZES:

LARGE - 11" x 24" - \$335









# **SMALL SCALLOP SHELL**

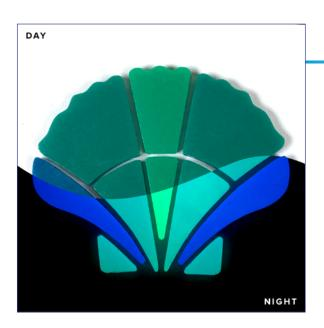
As the first design in the Element Glo Mosaic Catalog, you can find this Small Scallop Shell installed in hundreds of pools all around the world. These cute and bold seashells make perfect step markers, tile ornaments, and so much more! **7 tiles** that glow beautiful blue, aqua, and green tones.

### SIZE:

SMALL - 5" x 5" - \$25







# MEDIUM SCALLOP SHELL


This slightly larger version of our Scallop Shell features more tiles and a larger surface area to prolong the glow. Purchase the **Scallop Shell Family** to feature all variances in your pool. 12 tiles

### SIZE:

MEDIUM - 8" x 7" - \$50

**BUY NOW** 





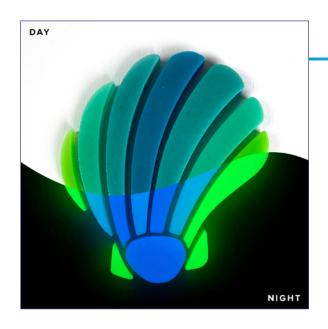
# LARGE SCALLOP SHELL

A super BIG Scallop Shell with multi-shades of cool tones that glow for a long time at night. This is the largest version of our Scallop Shell has more articulations, larger tiles, and makes a big statement in your pool. **16 tiles** that glow in beautiful shades of greens and blues.

### SIZE:

LARGE - 10" x 9" - \$105





# SMALL CURVED SCALLOP

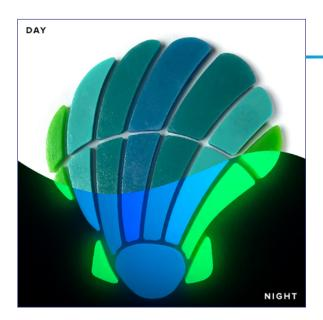
The Curved Scallop gives the illusion of an angled Scallop Shell just as you would see it in the ocean. It features **ten (10) colorful tiles** with each separate by 1/8" spaces in between for consistent plaster application. Purchase the **Curved Scallop Family** to apply all sizes and variances of this design.

### SIZE:

SMALL - 5" x 5" - \$25

**BUY NOW** 





# MEDIUM CURVED SCALLOP


The Medium Curved Scallop is a larger, slightly varied design of the original Small Curved Scallop Shell. More articulations and almost double the amount of tiles creates a prolonged glow effect at night. **17 tiles** ranging in glow shades from blues to greens.

### SIZE:

MEDIUM - 7" x 8" - \$65

**BUY NOW** 





# LARGE CURVED SCALLOP

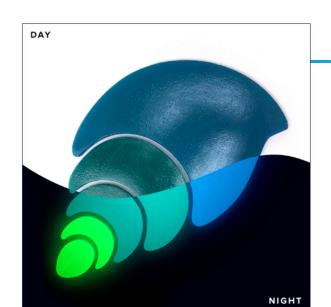
This Scallop Shell is BIG and an excellent accompanying mosaic to any large mosaics in the Element Glo catalog. **28 tiles**.

### SIZE:

LARGE - 10" x 11" - \$135







# **NUTMEG SHELL**

Now you can bring this familiar seashell to your pool. The Nutmeg Shell is an abstract formation of **5 tiles** that makes this seashell recognizable to anyone, even from a distance.

### SIZES:

SMALL - 5" x 3" - \$20 MEDIUM - 8" x 5" - \$40 LARGE - 10" x 7" - \$70







# **CERITH SHELL**

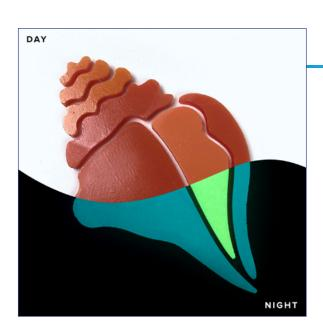
Just like the Nutmeg Shell, the Cerith Shell Mosaic brings together **six (6) abstract tiles** to create one of the most recognizable seashells in the ocean. These seashell mosaics make excellent step liners.

### SIZES:

SMALL - 2" x 5" - \$15 MEDIUM - 3" x 8" - \$25 LARGE - 4" x 10" - \$45

**BUY NOW** 





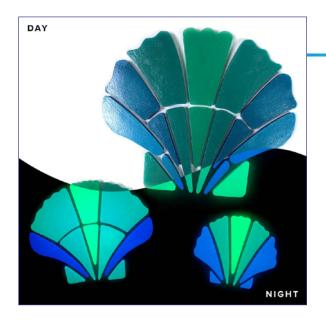
# **CONCH SHELL**

You may not be able to hear the ocean in these Conch Shells but you will definitely see them. These beauties of the deep are colorful by day and vibrant at night. **7 tiles.** 

### SIZES:

EXTRA SMALL - 3" x 4" - \$10 SMALL - 4" x 6" - \$22 MEDIUM - 5" x 8" - \$40 LARGE - 6" x 10" - \$65





# SCALLOP SHELL FAMILY

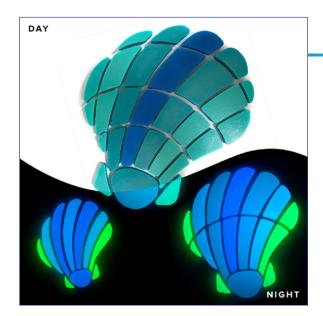
You can now purchase the entire collection of the original Scallop Shell Family so you're able to enjoy all the sizes and variations.

### SIZES:

SMALL, MEDIUM, and LARGE - \$180







# **CURVED SCALLOP FAMILY**

This collection includes all three sizes and variances of our Curved Scallops. Each design presents differences in the number of tiles and articulations.


### SIZES:

SMALL, MEDIUM, and LARGE - \$225









# SMALL SWIMMING TURTLE

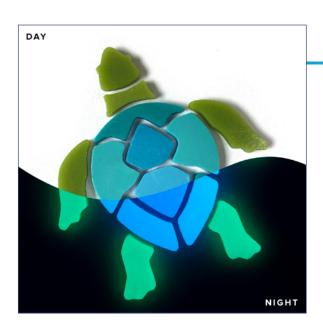
As one of the top-selling Element Glo Mosaics, this little guy can be found in hundreds fo pools across the nation. This Small Swimming Turtle emits the maximum brightness at night. **10 tiles.** 

### SIZES:

SMALL - 6" x 6" - \$25







# MEDIUM SWIMMING TURTLE


The Medium Swimming Turtle is the perfect buddy to the Small and Large Swimming Turtle. This midsize version of the popular small version has a few more tiles and features a wider variety of day color tiles. **13 tiles.** 

### SIZES:

MEDIUM - 8" x 7" - \$45

**BUY NOW** 





# LARGE SWIMMING TURTLE

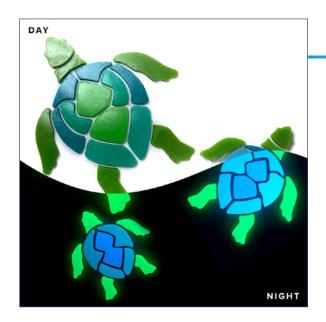
This guy is the largest version of the Swimming Turtle Collection. Because of the size of the tiles, this mosaic is super bright when charged to 100%. Purchase all three sizes of Swimming Turtles to form your small bale of turtles swimming along the bottom of your pool. **16 tiles.** 

### SIZES:

LARGE - 11" x 12" - \$110







# **SWIMMING TURTLE FAMILY**

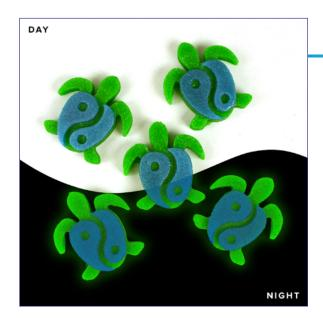
This combo features all three sizes of the Swimming Turtle Family. Group them together or apart in your pool. Each turtle has super bright legs and the rippling water in your pool makes these mosaics look as if they are truly swimming in your pool.

### SIZES:

SMALL, MEDIUM, and LARGE - \$190







# MINI TURTLES

These popular turtles are perfect for beach entries, Baja shelves, or the steps in your pool to make them appear to be newly hatched turtles being released into the ocean.

### SIZES:

INDIVIDUAL - 2" x 2" each - \$8 5-PACK - \$35 10-PACK - \$65 20-PACK - \$120






# NUVO-GLO™ MOSAICS

NUVO-GLO<sup>™</sup> is a state-of-the-art nicheless UV Lighting System that is installed on a separate circuit in your pool. This system includes NUVO-GLO<sup>™</sup> UV Lights that light up your glow in the aggregates, mosaics, and tiles with the flip of a switch. With the NUVO-GLO<sup>™</sup> UV Lighting System you can swim with the stars and your glow mosaics and they will always be lit to 100%, almost as though they are electric.

NUVO-GLO™ Glow in the Dark Mosaics are sold exclusively with the NUVO-GLO™ UV Lighting System and not separately.

For more information on the NUVO-GLO™ UV Lighting System go **HERE** or call (888) 883-1308.




# **NUVO - SEAHORSE**

The NUVO-GLO™ Seahorse is a true collectors edition that is only sold when the NUVO-GLO™ UV Lighting System is installed in your pool. Like the larger Element-Glo™ version of this mosaic, this seahorse features beautiful shades of blues and teals in both day colors and night glow. 17 tiles. Available left or right-facing.

**SIZE:** SMALL **-** 6" x 12" - \$90

ONLY SOLD WITH NUVO-GLO UV LIGHTING SYSTEM




# **NUVO - SEATURTLE**

It's hard not to fall in love with the NUVO Seaturtle. The legs of this turtle are bright and vibrant at night and the waves in your pool make this Seaturtle appear as if it really swimming in your pool. This mosaic goes well no matter where you put it in your pool. 13 tiles. Available left or right-facing.

**SIZE:** SMALL - 6" x 5" - \$35

ONLY SOLD WITH NUVO-GLO UV LIGHTING SYSTEM



# **NUVO - BUTTERFLYFISH**


This little guy is intricate and for the its small size, there are a lot of tiles. The NUVO Butterflyfish's stripes are contrasted so at night this fish is highly distinguishable no matter where you place it in your pool. **19 tiles** that glow green and blue at night. **Available left or right-facing.** 

SIZE:

SMALL - 10" x 9" - \$95



ONLY SOLD WITH NUVO-GLO UV LIGHTING SYSTEM



# **NUVO - DOLPHIN**

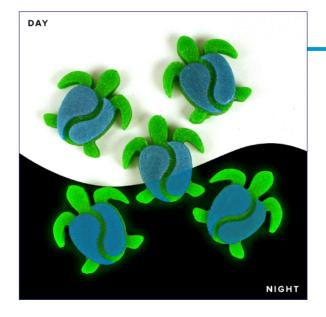
This cute dolphin may be small but it packs a huge brightness punch. Combine two NUVO-GLO™ Dolphins together to create two playful dolphins swimming in a circle. **15 tiles. Available left or right-facing.** 

SIZE:

SMALL - 12" x 6" - \$90



ONLY SOLD WITH NUVO-GLO UV LIGHTING SYSTEM



# **NUVO - MINI TURTLES**

NUVO-GLO™ Mini Turtles are everything cute in the world and make great tile markers, step liners, or beach entry companions. . Available in 10-Packs when you purchase the NUVO-Glo UV Lighting System for your pool.

### SIZE:

EXTRA-SMALL (10-Pack)2" x 2" each - \$65



ONLY SOLD WITH NUVO-GLO UV LIGHTING SYSTEM

PAGE




# TRUE-GLO™ MOSAICS

TRUE-GLO<sup>™</sup> is state-of-the-art technology that features more pronounced mosaic vividness during the day and the brightness of the glow at night. TRUE-GLO<sup>™</sup> Mosaics are super-charged and unbelievably bright, but what separates them from our traditional ELEMENT-GLO<sup>™</sup> Mosaics is they glow the same colors as they appear during the day.


For example, the TRUE-GLO™ Clownfish below is orange and white during the day when the sun is up and, at night, the fish also glows orange and white. This feature contrasts traditional ELE-MENT-GLO Mosaics, which glow shades of blues and greens at night. (See comparison below)

### TRUE-GLO™





### **ELEMENT-GLO™**



VS



# NIGHT


# CLOWNFISH (TRUE-GLO™)

Introducing the first glow mosaic featuring TRUE-GLO™ Technology. This Clownfish is a beautiful bright orange and white by day and glows the same bright brilliant colors at night. TRUE-GLO™ mosaics take day and night brightness to a new level. 17 tiles. Available left or right-facing.

**SIZE:** LARGE - 11" x 6" - \$95







# STARFISH (TRUE-GLO™)


### **COMING SOON!**

America's Favorite, the Bubbly Starfish, will soon be available in a bright orange glow and bright blue bubblies.

SIZES:

SMALL - 6" x 6" - \$60





# BLUE TANG (TRUE-GLO<sup>TM</sup>)

### **COMING SOON!**

We're excited to announce the second TRUE-GLO™ mosaic will be the Blue Tang, which will be released February 2021 and be available in at least two sizes.







# TEN THINGS TO KNOW ABOUT GLOW MOSAICS

- 1. Your mosaics are designed and hand-made by professional artists.
- **2. No two tiles are the same** You may notice slightly variable day colors and night glow. We go through great lengths to ensure consistent glo throughout each tile, but the day color and night glow may vary slightly from tile to tile.
- **3. Your mosaic tiles are resin-based** This quality is distinctly different from glass or ceramic. Because they are resin-based makes them susceptible to surface damage. Ironically, muriatic acid is okay and so is water, while alcohol is not.
- **4.** Because Element Glo Mosaics are resin-based and susceptible to surface damage during the troweling process, 95% of Element Glo Mosaics are shipped to you with a vinyl adhesive on the surface of each tile. Please leave this adhesive on the surface during the troweling process. Once workers are done installing your mosaics and they are completely done troweling, remove the vinyl adhesive just before the pool is acid washed (if applicable) and filled with water.
- **5. Thin striations on your mosaic tile surfaces** Some of your mosaic tiles have very thin striations from the hardening process. These striations are not visible when viewing them in the dark and will not be visible once under water.
- **6.** The mesh helps your application Some contractors like to leave the mesh that we have applied to the back because it helps to adhere the tiles to your surface. The mesh helps keep each individual tile in the appropriate place for application.

We recommend trimming the mesh to the desired size, which your contractors can do, and leaving the mesh on the back during application so that tiles do not get misplaced.

- **7. Disregard rough mosaic tile sides and bottoms** Any deviations you see on the sides and bottoms of your tiles help promote adhesion to your surface. They will not be visible after application.
- **8. Broken mosaic tiles replacement** Please inspect your glow mosaics when you receive them. If any tiles are broken, please call us immediately so we can send you a replacement of the broken tile.
- 9. Your tiles can be replaced at no charge in the first year.
- **10.** Glow Mosaics are powered by natural oxides derived from the earth that are activated by a particular wavelength of light. A UV Light Source is recommended to recharge your mosaics when their power fades. **NOTE:** Glow Mosaics are **NOT** electric and need to be priodically recharged.
- **11.** The glow of your mosaic tiles can be enhanced exponentially by periodic exposure to light or UV light. Various UV lights are available at Amazon. Search "365 NM 100-WATT UV FLOOD LIGHT."
- **12.** Once applied, your mosaic tiles will withstand all weather conditions and glow every night.

# **GLOW MOSAIC INSTALLATION INSTRUCTIONS**

### **IMPORTANT!**

Some or all of your mosaics require a vinyl protective adhesive to be adhered to your mosaic tiles' surface prior to installation. During the pool plastering process, mosaics will be troweled over many times. Element Glo mosaics are resin-based and susceptible to scratches during the troweling process. The vinyl adhesive that is included with your mosaic will protect the surface of your mosaic tiles from getting scratched while your new pool surface is being installed.

- If your mosaic came with the vinyl adhesive included, please take a moment to stick the vinyl to the mosaic tiles BEFORE you give them to your contractor to install. Please instruct them to leave the vinyl on the mosaic until they are done troweling.
- If your mosaic already has the vinyl attached to the surface, please instruct your contractors to leave the vinyl on the mosaic tiles until they are done troweling.
- If your mosaic does not have vinyl included and it is not attached, it does not require a vinyl adhesive before installation. The mosaic surface is textured for installation.

NOTE: The vinyl adhesive application is to protect the integrity of each mosaic tile's surface. If the vinyl is not placed on the mosaic before installation, it's okay. When the pool is filled with water, the scratches dissipate, are hardly noticeable, and will not detract from the glow of your mosaic.

## **INSTALLATION INSTRUCTIONS**

- **1.** Please leave the vinyl protection layer on the surface during the application process as it will protect mosaic tiles from getting scratched. Once you have completed the troweling, you can remove the vinyl using your fingertips or light pulling it up using any pointed tool to reveal the mosaic top.
- **2.** Adhere mosaic to the surface (wall or ground) using the base plaster you will be installing at least one day before the final plaster or pebble finish. Note: Trim the mesh of the mosaic to size, but do not remove it. The mesh keeps the mosaic together and makes installation much easier both in labor and time.
- **3.** Apply and trowel plaster or pebble surface as usual, but stay mindful where your glow mosaics are located as some smaller mosaics may be difficult to identify under the plaster. To assist in finding the mosaics after plaster is applied, some installers have placed a tape tab on the center piece of the mosaic. The tape tab sticks up giving the installers a visual reference to the mosaic's location.
- **4.** When troweling is complete, remove the vinyl protective layer to reveal the colorful mosaic tiles
- **5.** While rinsing and applying an acid wash on the entire surface, there is no need to avoid the mosaic. Apply the acid wash and rinse naturally. DO NOT wipe the mosaic while acid is applied only rinse the top with water.

### **WATCH AN INSTALLATION VIDEO HERE!**

