

Attainment's Aligning Life Skills to Academics Worksheet Directory



650 transition worksheets

Ellen McPeek Glisan, Ph.D



Aligning Life Skills to Academics is a collection of 650 worksheets that support life skill activities and align with math, science/health, social studies, and language arts curriculum areas. Depending on an individual student's needs, these materials can be used to supplement regular class activities or can provide the core material for an academic class focused primarily on life skill transition objectives.

Author: Dr. Ellen McPeek Glisan, Ph.D Cover and book design: Jo Reynolds Production coordinator: David Nelson

> Aligning Life Skills to Academics ISBN 1-57861-668-9 ©2008 Attainment Company, Inc. All rights reserved. Printed in China

This material may be electronically distributed or printed for personal and educational use.



Attainment Company, Inc.

P.O. Box 930160 Verona, Wisconsin 53593-0160 USA 1-800-327-4269 www.AttainmentCompany.com

I

Introduction to the *Aligning Life Skills to Academics Program* 10 Using the *Aligning Life Skills to Academics* Worksheets 11 Software Instructions 12 *Life Skill Lessons* Guided Activity Plans 14 About the Author 15

Math

Allotting Adequate Time	19
Applying for a Loan	19
Approximating Measurements	19
Arranging Furniture So It Is Attractive and Useful (A)	19
Arranging Furniture So It Is Attractive and Useful (B)	20
Being Punctual	20
Budgeting	20
Buying the Best Deal	20
Calculating Quantities	21
Checking to See What Will Fit In a New Home	21
Choosing a Lid That Will Fit Based on Shape	21
Choosing Appropriate Box Sizes.	21
Choosing Clothes That Look Good Together	22
Choosing Clothes That Look Nice On You.	22
Choosing Measurement Instruments.	22
Choosing the Right Kind of Screwdriver	22
Collecting Tax Information and Filing Taxes	23
Controlling Credit Card Levels	23
Correlating Room Numbers and Floors.	23
Counting From 1-30	23
Counting Money.	24
Counting Ply	24
Counting Using the Skip Method	24
Creating a Comparison Shopping Chart	24
Deciding If a Temperature is Too High	25
Deciding on Level of Tip	25
Determining Miles From a Mileage Chart	25
Differentiating Between Relative Traits	25
Dividing Into Equal Sections.	26
Doing Your Banking.	26
Estimating to Check Expectations.	26
Estimating Travel Time	26
Evaluating Purchasing Power	27
Exploring Banking Options	27
Figuring Ages	27
Figuring Elapsed Time	27
Figuring Tips.	28
Finding an Address	28
Finding Fun Activities That Are Inexpensive or Free	28
Finding the Desired Newspaper Page	28

Finding Your Car in a Parking Lot	29
Folding Laundry.	29
Having Good Attendance	29
Identifying Basic Object Characteristics Such as Size, Color, and Shape.	29
Identifying Coins and Bills	30
Identifying Interest and Principal.	30
Identifying Months By Numbers	30
Judging Comparative Sizes	30
Judging Mailing Time.	31
Knowing Months in Order and Number of Days in Month	31
Knowing the Days of the Week in Order	31
Knowing Where to Find Other Area Codes	31
Knowing Where to Find Other Zip Codes.	32
Knowing Your Area Code and Phone Number	32
Knowing Your Clothing and Shoe Sizes	32
Knowing Your Height and Weight	32
Making a Bed	33
Making a Savings Plan	33
Making Accurate Reservations	33
Making Change	33
Making Payment Choices	34
Making Sure You Wake Up On Time.	34
Measuring for a Recipe.	34
Measuring for Curtains, Frames, Etc.	34
Mending Clothes	35
Mixing Proper Amounts	35
Monitoring Miles Per Gallon.	35
Ordering at a Restaurant On a Budget	35
Ordering at a Restaurant When Someone Else is Paying.	36
Packing for a Trip	36
Planning Around Daylight Savings Time	36
Planning Around Time Zones	36
Planning to Remember Birthdays of Friends and Relatives	37
Projecting Needed Time for an Activity	37
Providing Quality Work.	37
Putting Names in a Cell Phone Address Book	37
Putting Things in Order.	38
Reading and Writing Dates	38
Reading and Writing Numbers	38
Reading Charts, Tables, and Graphs	38

Reading Roman Numerals	39
Reading the Speedometer and Gas Gauge	39
Recognizing Letter and Legal Sizes	39
Recognizing Standard Measurements	39
Scheduling Errands	40
Scoring Sports	40
Setting the Alarm on a Clock	40
Setting the Time on a Clock	40
Sewing by Hand	41
Shopping for Clothes	41
Sizing Recipes	41
Telling Time	41
Translating a Phone Number From Words to Numbers	42
Translating Sales Percents Into Dollars	42
Understanding A.M. and P.M	42
Understanding Costs of Owning a Car	42
Understanding Costs of Personal Hygiene Products	43
Understanding Counterclockwise.	43
Understanding Credit History	43
Understanding Household Meters and Gauges	43
Understanding How to Use Credit	44
Understanding Interest Rates	44
Understanding Logical Sequences	44
Understanding Measurement Equivalents	44
Understanding Net and Gross Pay	45
Understanding Quantity Relationships	45

Social Studies

Adjusting Behavior For Different Situations	55
Apologizing When You Hurt or Inconvenience Others	55
Asking a Person for a Date	55
Assembling a First Aid Kit	55
Becoming Familiar with a New Community	56
Behaving Appropriately for the Weather	56
Being Honest	56
Being Part of a Team	56
Being Responsible at Work	57
Being Sensitive to Others	57
Calling 911	57
Carrying Money Safely	57
Choosing an Apartment	58
Choosing People to Ask for References.	58
Choosing the Best Route	58
Choosing to Have Fresh Breath	58
Comparing Leases, Floorplans, etc.	59
Crossing the Street Safely	59
Dealing with Conflict	59
Dealing with Job Issues	59
Differentiating Between Obvious Male and Female Names.	60

Understanding Ratios	45
Understanding Sports Statistics.	45
Understanding Types of Taxes	46
Understanding Years and Decades	46
Using a Calculator	46
Using a Calendar as a Reminder to Pay Bills	46
Using a Debit Card Wisely	47
Using a Grid to Arrange Furniture	47
Using a Microwave	47
Using a Padlock	47
Using an Oven	48
Using an Oven Timer	48
Using Burners	48
Using Counting Words	48
Using Non-Traditional Measuring Devices	49
Using Prescription Medication Properly	49
Using Rulers, Yard Sticks, and Meter Sticks	49
Using Shapes	49
Using Tallies	50
Using Tax Tables	50
Watching for Good Shopping Deals.	50
Watching Refrigerator and Freezer Temperatures	50
Working at a Rate That Shows Effort	51
Working With a Bus Schedule	51
Wrapping a Gift	51
Writing Money Amounts in Numbers and Words	51

Dis aussiana Commant Frankt	~ ^
Discussing Current Events	60
Drawing Directions	60
Evaluating Your Own Attitude	60
Explaining Why Hitchhiking is Not Safe	61
Finding Weather Reports for Varying Locations.	61
Following Neighborhood Guidelines	61
Following Through	61
Getting a Birth Certificate	62
Getting Along with a Roommate	62
Getting Along with Others.	62
Getting Ready to Go to Bed	62
Giving Directions to a Driver.	63
Handling Peer Pressure.	63
Having a Working Knowledge of the 50 States	63
Identifying Actions That are Criminal.	63
Identifying Cities	64
Identifying Directions (North, South, East, West).	64
Identifying Ethnic Foods	64
Identifying Foreign Countries on a Map	64
Identifying Jobs that are Well-Matched to Personal Strengths	65
Identifying Nearby Cities.	65

Identifying Realistic Job Possibilities	65
Interacting in the Community.	65
Keeping Commitments.	66
Keeping Hands in Appropriate Places When in Public	66
Knowing and Following Driving Rules	66
Knowing Family Relationships	
Knowing Holiday Dates and Traditions.	67
Knowing How Current Events Relate to You	67
Knowing Languages Spoken in Different Countries	
Knowing Left and Right	67
Knowing People at School	
Knowing Personal Choices	
Knowing Personal Facts	
Knowing Recent U.S. Presidents	
Knowing the Area Where You Live	
Knowing What You Will Do After High School	
Knowing When and How to Use Travelers Checks	
Knowing Your Legal Rights	
Knowing Your Mother's Maiden Name.	
Knowing Your Neighbors.	
Listing Pros and Cons.	
Maintaining Quality Work for Eight Hours.	
Making and Carrying Out Plans	
Making Assumptions	
Making Decisions	
Making Friends	
Making Leisure Choices.	
Making Safe Choices When Out at Night.	
Making Travel Decisions Based on Typical Climate	
Naming Elected Officials	
Naming Major Local Intersections	
Packing to Move.	
5	
Parenting	73 73
Planning a Picnic	
Planning a Vacation.	
Preparing to Get Married.	
Protecting Your Identity	
Providing Identification	
Putting Utilities in Your Name.	
Reacting to Strangers.	
Reading a Map	
Reading a Map While in the Car.	
Recognizing Area Types	
Recognizing Areas of Town or City by Street Categories	
Recognizing Colors in Your World	
Recognizing Famous People.	
Recognizing Geographical Differences	
Recognizing House Styles	
Respecting Cultural Diversity	
Respecting Individuals with Physical/Mental Challenges	77

Respecting Others' Privacy	78
Respecting Others' Property	78
Searching for Service Providers	78
Serving on a Jury	78
Showing a Positive Attitude	79
Showing Country Loyalty	79
Showing Family Loyalty	79
Showing Good Sportsmanship	79
Showing Public Courtesy	80
Showing Self Control	80
Showing Two IDs	80
Sorting Bodies of Water	80
Sorting Land Types	81
Sorting Societal Structures	81
Storing Important Papers Safely	81
Taking Action When Lost	81
Taking Care of Things You Borrow	82
Taking Part in Leisure Activities	82
Taking Responsibility for One's Own Actions	82
Talking to Bereaved Friends and Relatives	82
Talking to the Boss	83
Understanding About Candidates and Voting.	83
Understanding Alcohol/Drugs and Driving	83
Understanding and Dealing with Inappropriate Words and	
Touches from Others	83
Understanding General History Timelines	84
Understanding Good Customer Service	84
Understanding Living Location Options	84
Understanding Local, State, and National	84
Understanding Parking Options	85
Understanding Registrations and Licenses	85
Understanding Special Needs Assistance Options	85
Understanding the 3-day Right to Rescind a Contract	85
Understanding the Skills Needed to Perform a Desired Job $\ldots \ldots$	86
Understanding U.S. Road Systems	86
Understanding Wants Versus Needs	86
Understanding Why the U.S. Government Needs Taxes	86
Understanding Your Values	87
Using a Globe	87
Using a Mall Directory	87
Using a Map Legend	87
Using a Road Map or Atlas	88
Using Community Resources	88
Using Mailing and Shipping Services	88
Using Proper Eating Manners	88
Using Public Transportation	89
Volunteering in the Community	89
Waiting in Line Calmly	89
Walking and Driving in Parking Lots	89
Working in a Group	90

Science/Health

Adapting to Workplace Conditions	. 93
Adjusting Ring Sizes	. 93
Asking for Gardening Advice	. 93
Avoiding Bug, Bee, Snake, Mosquito, and Spider Bites	. 93
Avoiding Unplanned Pregnancies.	. 94
Being a Responsible Driver/Car Owner.	. 94
Being Patient with Expectations of Self and Others	
Being Socially Aware	
Believing in Yourself (Work and Personal).	
Breathing as a Way to Deal with Pain or Anger	
Caring for Children	
Caring for Hair and Teeth.	
Caring for Pets.	
Caring for Self When Sick	
Checking Fuses and Breakers	
Chewing Food Adequately.	
Choosing a Car.	
Choosing Appropriate Clothing for the Occasion	
Choosing a Protective Place During a Storm.	
Choosing Comfortable Clothes	
Choosing Cooking Methods	
Choosing Correct Battery Sizes	
Choosing Microwave Containers	
Choosing Not to Be Taken Advantage Of.	
Choosing Not to Pollute	
Choosing Workplace Options	
Clearing Ears in Pressurized Situations.	
Comparing Snacks	
Conserving Electricity.	100
Considering Weather When Packing	100
Counting Calories	100
Dealing with Ants, etc. in a Home	100
Dealing with Death	101
Dealing with Garbage and Recycling.	101
Dealing with Leftover Food	101
Dealing with Stress	101
Dealing with Teasing	102
Dealing with Unusual or Dangerous Odors	102
Deciding When to Open Eyes in Water	102
Describing a Person.	102
Describing Yourself	103
Detecting the Source (Direction) of Noises and Voices.	103
Dieting Sensibly.	103
Differentiating Between Water and Permanent Markers	103
Differentiating Between Wild and Tame Animals.	104
Doing Laundry.	104
Dressing Appropriately for the Weather	104
Drinking Enough Water.	104

Eating a Balanced Diet	105
Exercising	105
Feeling Differences in Temperatures	105
Feeling Differences in Thicknesses	105
Freezing Foods Properly and Safely.	106
Getting Enough Sleep	106
Getting Stains Out	106
Getting the Roots When Pulling Weeds	106
Giving Medical Histories	
Guessing People's Ages.	107
Handling Electricity Safely.	
Having Well Check-Ups	107
Identifying and Using Serrated- and Smooth-Bladed Knives	108
Identifying Smells.	108
Identifying Things By Touch	
Identifying Things You Shouldn't Touch	
Identifying Your Hair as Oily or Dry	
Interpreting Weather Reports	
Judging the Safety of a Surface When Walking, Running, or Driving $% \mathcal{L}_{\mathcal{A}}$.	
Keeping a Car Clean and Tuned	
Keeping a Home Tidy	
Keeping a Yard in Good Shape	
Keeping Clothes from Shrinking	
Keeping the Bathroom Mirror from Fogging Up	
Keeping Your Fingernails Clean and Trimmed.	
Keeping Yourself Clean	
Knowing and Following Safety Rules at Work.	111
Knowing Foods that are High in Proteins, Fats, Carbs,	111
or Calories	
Knowing Kinds of Dairy Foods.	
Knowing Kinds of Grain Foods.	
Knowing Kinds of Meat and Fish	
Knowing Main Car Parts	
Knowing Parent and Baby Animal Names.	
Knowing Parts of a Routine Physical	
Knowing the Difference Between Over-the-Counter and	115
Prescription Medications	113
Knowing the Names of Fruits and Vegetables.	
Knowing When to Get a Tetanus Shot	
Knowing When You Need Medical Help	
Knowing Where Magnets Will Stick	
Knowing Your Body Parts	
Leaving Things You See in Public Places	
Letting Scabs Heal	
Loading Electrical Outlets Properly.	
Making a Regular Exercise Plan	
Making Choices When Pregnant	
Making Health Decisions.	

Making Non-driving Weather-related Decisions	116
Noticing Changing Moles	117
Performing Basic First Aid	117
Planning Yard and Garden Work	117
Predicting Whether an Item Will Float	117
Preparing Food	118
Preparing for Season Changes.	118
Preventing Athlete's Foot	118
Preventing Household Problems	118
Protecting a Kitchen Counter	119
Protecting Against Frost Bite	119
Protecting Your Ears From Loud Noises.	119
Protecting Your Skin	119
Putting Batteries in Correctly	120
Reacting When Something Breaks or Spills	120
Reading a Thermometer	120
Recognizing a Safe Tire Tread	120
Recognizing Common Baking Ingredients.	121
Recognizing Durable Materials	121
Recognizing Noise Overload.	121
Recognizing Proper Posture	121
Respecting Nature	122
Responding to Emergencies	122
Ridding Hair and Clothes of Static Electricity	122
Searching for a Reason a Flashlight Will Not Work	122
Setting and Following a Routine	123
Starting to Eat After Having Been Sick	123
Storing Food	123
Taking a Child for Proper Medical Care	123
Taking Action in Response to TV and Radio	
Weather Warnings	124
Taking Care of Indoor Plants	124
Taking Medication on Time	124
Taking Medication Safely	124
Thawing Frozen Foods Safely	125
Treating Insect Bites	125
Trying Not to Spread an Illness	125
Turning Car Off at Gas Pump or Inside Garage.	125

Language Arts: Expressive Literacy

Addressing a Problem with a Purchase	139
Addressing an Envelope	139
Anticipating Consequences	139
Apologizing Gracefully	140
Applying for Registrations and Licenses	140
Arranging Babysitters	140
Asking a Pharmacist for Advice	140
Asking for Help When Needed	141
Asking for Help with Activities	141

Understanding Causes of Stress.	126
Understanding Common Illnesses and Diseases	126
Understanding Heredity	126
Understanding Hospital Conditions	126
Understanding How to Practice Safe Sex	127
Understanding Light Bulbs	127
Understanding Optical Illusions.	127
Understanding Puberty and Aging	127
Understanding Talking and Traveling	128
Understanding the Diet Implications of Eating at Home Versus	
at Restaurants.	128
Understanding the Four Seasons	128
Understanding the Importance of Washing Your Hands	128
Understanding the Nature of Illnesses	129
Understanding the Pregnancy Process and Related Issues	129
Understanding Types of Doctors	129
Using a Lawn Mower	129
Using a Seat Belt	130
Using a Vacuum Cleaner	130
Using an Iron	130
Using Appropriate Cleaning Solutions	130
Using Basic Appliances and Tools	131
Using Bleach Safely	131
Using Coasters to Protect Furniture.	131
Using Dew Levels to Predict Rain	131
Using Good Posture	132
Using Kitchen Appliances	132
Using Taste Words	132
Using the Freezer to Keep Non-freezer Foods Fresh	132
Using Vending Machines.	133
Using Your Teeth Properly	133
Visiting a Hospital Patient	133
Washing Dishes	133
Washing Fresh Produce.	134
Washing Hands Before Eating.	134
Watching Car Oil and Temperature Gauges	134
Watching for Drug Side Effects	134
Watching for Use-by Dates When Grocery Shopping.	135

Asking Questions for Clarification.	141
Being Persistent with Important Issues	141
Being Positive	142
Being Tactful	142
Brainstorming with a Group	142
Calling About a Job Opening	142
Calling Directory Assistance	143
Choosing Appropriate Discussion Topics	143
Choosing Internet Search Words	143

Communicating with Fellow Employees.	143
Completing a College/Trade School Application	144
Completing a Job Application	144
Compromising	144
Controlling Emotional Reactions	144
Conversing on Topics Chosen by Others	145
Creating a Computer Password You Can Remember	145
Describing a Problem to a Lawyer	145
Describing Symptoms to a Doctor	145
Enunciating Clearly	146
Exploring Situation-appropriate Speech/actions	146
Expressing Self with Feeling Words.	146
Filling or Refilling a Prescription	146
Filling Out Personal Information Forms	147
Following Food Preparation Directions	147
Giving "How to" Directions.	147
Giving an Opinion on a Movie	147
Giving Compliments	148
Giving People Enough Physical Space	148
Giving Verbal Clarification	148
Handling Personal Issues at Work.	148
Handling Unexpected or Difficult Situations	149
Having a Conversation	149
Identifying Interests and Abilities	149
Interviewing for a Job	149
Introducing Others	150
Keeping an Ongoing Grocery List	150
Keeping Private Information Private	150
Knowing the Front Side of a Piece of Paper	150
Knowing When to Use and Avoid Slang	151
Knowing When to Use Your Signature	151
Knowing Your Initials	151
Labeling Files	151
Labeling Moving Boxes.	152
Leaving a Job	152
Leaving a Message on a Machine	152
Mailing a Letter	152
Making a General Shopping List	153
Making a Grocery List.	153
Making Appointments	153
Making Copies.	153
Making Restaurant Reservations	154
Marking Bills Paid	154
Naming Cards in a Card Deck	154
Negotiating a Sale or Purchase	154
Ordering Form Catalogs	155
Ordering from Menus.	155
Ordering Items Over the Telephone.	155
Planning a Surprise	155

Reacting to Mistakes	156
Recognizing Slang	156
Recording an Answering Machine Message	156
Requesting Adaptations/Accommodations	156
Responding in Your Best Interests When Treated Unfairly	
by a Coworker	157
Responding to Strengths and Weaknesses	157
Returning an Item You Bought	157
Saying Thanks (Orally or in Writing)	157
Scheduling a Job Interview	158
Sending an E-mail	158
Sending Greeting Cards	158
Setting Goals	158
Setting Priorities	159
Solving Problems	159
Sorting Into Categories.	159
Spelling Names Correctly	159
Spelling the Days of the Week Correctly	160
Summarizing Movies and TV Shows	160
Taking Notes.	160
Talking in Simple Sentences.	160
Talking on the Phone with Someone You Do Not Know	161
Talking to a Supervisor About Personal Problems	161
Talking to Authority Figures	161
Talking to Children	161
Telling Jokes	162
Using a Calendar to Keep a Schedule.	162
Using a Computer for Basic Needs	162
Using a Confident Voice	162
Using a Planner	163
Using Abbreviations	163
Using Appropriate Tones and Volume Levels	163
Using Change-of-address Forms	163
Using Effective Phone Skills	164
Using Electric Hole Skills	164
Using Good Judgment When Talking to Strangers	164
Using Manners in Conversations	164
Using TO DO Lists	165
Volunteering to Help a Friend or Neighbor	165
Writing a Basic Resume	165
Writing a Business Letter.	165
Writing a Friendly Letter	165
	166
Writing E-mail Subject Lines	166
Writing For Sale Ads	
Writing On a Gift Tag	166
Writing Phone Messages.	167
Writing School Excuses.	167
Writing within Given Space	167
Zigzagging Through a Crowd	167

Language Arts: Receptive Literacy Accepting Compliments

	_	
Accepting Compliments		168
Asking for Reading Help if Needed		168
Asking for Verbal Clarification		168
Blocking Out Distracting Background Noise.		169
Buying an Airline Ticket Online		169
Choosing E-mail Options.		169
Choosing Papers and Things to Keep		169
Choosing Possible Jobs Through Help-Wanted Ads.		170
Choosing Recipes for a Meal.		170
Dealing with Criticism		170
Dealing with Speeding Tickets		170
Feeding Parking Meters		171
Filing Papers and Bills		171
Finding a Book in the Library		171
Finding a File in a Computer or on a CD		171
Finding Appliance Repair Numbers and Addresses.		172
Finding Emergency Numbers		172
Finding Ways to Remember Facts.		172
Following Multiple Oral Directions		172
Following Written Directions		173
Handling an Automated Phone System		173
Handling Gossip.		173
Identifying Sources of Occupational Training		173
Interpreting Idioms.		174
Interpreting What People Say		174
Keeping Up with the News		174
Knowing Basis for Voting Decisions.		174
Knowing What Type of Material You Like to Read or Watch		175
Knowing Where to Turn for Advice		175
Listening Actively		175
Listening to an Interviewer		175
Listening to Others' Opinions		176
Listening When Others Talk		176
Making Choices Based on Advertising		176
Making Conclusions About What You Hear		176
Making Insurance Choices		177
Making Leisure Choices from the Newspaper		177
Managing Your Mail		177
Monitoring Your Academic Progress		177
Paying Attention to Noises and Comments Around You		178
Paying Attention to Written Notes and Signs		178
Programming a VCR or DVD Player		178
Proofreading for Others		178
Proofreading Your Writing		178
Putting Files in Order.		179
Reacting to Others' Moods.		179
Reading a Movie Schedule.		179
πεαιτη α πονιε σεπευθέε		117

Reading Abbreviations	180
Reading Arrows	180
Reading Cash Register Receipts	180
Reading Clothing Labels	180
Reading Food Nutrition Labels	181
Reading Food Preparation Charts.	181
Reading Job Ads.	181
Reading Medicine Labels	181
Reading Menus	182
Reading Non-Edible Product Labels	182
Reading Pictures	182
Reading Signs	182
Reading Symbols and Icons	183
Recognizing and Accepting Authority	183
Recognizing Important Information	183
Searching for Job Options	183
Securing Legal Documents	184
Seeing Letter and Idea Sequences	184
Separating Fact from Fiction.	184
Signing Contracts Knowledgeably	184
Understanding a Lease.	185
Understanding a Warranty.	185
Understanding and Following Your Cell Phone Plan.	185
Understanding Basic Cell Phone Functions.	185
Understanding Cooking and Baking Words	186
Understanding Insurance	186
Understanding Job Benefits.	186
Understanding Job Ditles.	186
Understanding Jokes	187
Understanding Nonverbal Communication	187
Understanding Titles That Go with Names.	187
Understanding Utility Bills.	187
Using a Dictionary	188
Using a Newspaper	188
Using a Phone Book.	188
Using a Program to Understand an Event	188
Using a Table of Contents	189
Using a TV Program Guide	189
Using an ATM Machine.	189
Using an Electronic Voting Machine	189
Using an Index.	190
Using Manners in Meetings	190
Using the Internet for Personal Needs	190
Using the Internet to Find Interview Information	190
Watching and Reading Airport Signs and Screens.	190
Willingly Following Instructions	
Zooming in on Coupon Dates and Requirements	191 191

Introduction to the Aligning Llfe Skills to Academics Program

Incorporating life skills into academic classes helps students understand the connection between school and their daily lives. Having such an understanding often helps students find school more meaningful and helps them see a bigger picture in which many daily-living functions take on a logical order. Students who are comfortable with this bigger picture are more likely to successfully manage their personal lives.

The 650 functional life skills addressed by the *Aligning Life Skills to Academics Program* smoothly integrates life skill activities into a subject-based academic curriculum through the concept of "functional academics." Each life skill is supported by both the worksheets catalogued in this book and by the interactive lesson plans in the companion *Life Skill Lessons* book. Both collections are aligned with math, social studies, science/health, and language arts curriculum areas. Curriculum alignment means that these worksheets and lessons are optimized for integration with departmentalized academic programs. Depending on an individual student's needs, these materials can be a quick daily addition to a regular academic class or can provide the core material for a life skills-based core functional academic class.

To maintain student interest and to meet the objective of the widely varied 650 skills, the *Life Skill Worksheets* include many types of activities, including matching, cut-and-paste, multiple choice, checklists, fill-in-the-blank, drawing, short answer, listing, chart completion, banking forms, and calendar notations. The *Life Skill Lessons* are guided activity plans that support the same life skill topics. Both the worksheets and the guided activities focus on giving students an understanding of a specific skill as well as providing opportunities to practice the skills.

Students with minimal disabilities in mainstream classrooms

For students with minimal disabilities who are part of a mainstream classroom environment, successful transition planning depends on a balanced relationship to curriculum. The *Life Skill Worksheets* can be used in regular-level academic classrooms as well as special needs classrooms. From the top gifted child down to the student with the most struggles, all students in a regular-curriculum classroom can benefit from life skill awareness activities. For example, a regular math class might start out each day with a quick life skill activity.

Alternate assessment students

Students who qualify for alternate achievement standards, usually involving cognitive disabilities, especially need instructional material that aligns with general education – the worksheets and lessons provide a method of integrating life skills without disrupting a school's academic requirements or daily structure. The *Life Skill Worksheets* can be used as the basis for a classroom experience focused on transition planning while also coordinating with academic subjects.

If working with worksheets is too difficult for students, the *Life Skill Lessons* provide learning materials that support the same life skill topics with teacher-guided activities. Both the worksheets and the teacher-guided activities can be adapted and modified to suit each student and teacher.

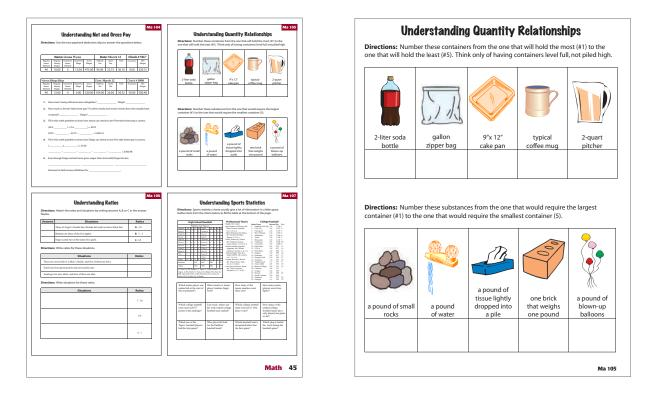
The IEP team

The Individuals with Disabilities Act (IDEA) requires that a student's Individual Educational Plan (IEP) include a coordinated set of transition activities. Life skill training is a key component in assuring that each student has a reasonable chance of a smooth movement from school to post-school activities.

The instructional domains mandated by the IDEA initiative represent a broad set of student needs. The *Life Skill Worksheets* and *Life Skill Lessons* were created to help teachers and IEP teams address those needs with outcome-oriented, process-specific objectives.

Using the Aligning Life Skills Worksheets

Use the printed directory to find and preview worksheets, then use the document software to save worksheet PDF documents to your computer. The worksheets may be used as either color or black and white pages. An answer key version of each worksheet is also available.



Each worksheet has a companion activity lesson plan (see page 14) that addresses the same life skill theme. These guided activities are available as PDF documents or as MS Word files that can be edited.

The 650 Aligning Life Skills to Academics worksheets are available as PDF documents for printing. Adobe Acrobat Reader software is required to display and print the worksheets (Acrobat Reader is available from the installation disk).

Software Instructions



System Requirements

• Mac OS 10.2 or higher

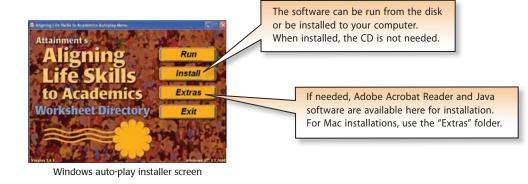
Adobe Acrobat Reader

• 32 MB RAM

Java

• Windows 2000 or higher

The *Aligning Life Skills to Academics* worksheets are available as PDF files to be printed out for student use. Find and save files to your computer by using the provided document management software tool.




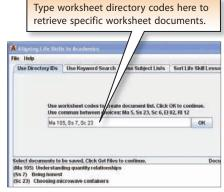
STEP ONE: Find the worksheets that you want to use.

The document software provides three ways to find worksheets:

Use the directory identifier codes

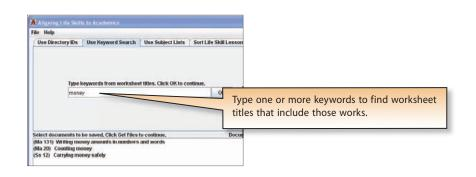
Each worksheet has a directory ID code. One or more of these IDs can be entered to pull up those worksheet titles to the file selection list.





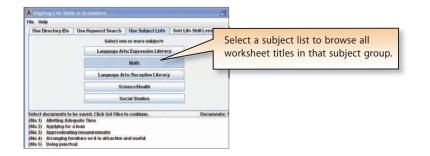
Use title keywords

One or more keywords can be entered to find worksheet titles that contain those keywords.



Choose from complete subject lists

Browse through a complete subject group of worksheet titles.



STEP TWO: From the listing of worksheet titles, select the ones to be saved and then click the "Get Files" button.

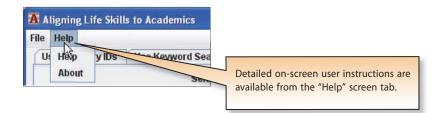
	Select documents to be saved. Click Get Files to continue.	Documents: 131 (3)
Select the worksheet files	(Ma 2) Applying for a loan (Ma 3) Approximating measurements (Ma 4) Arranging furniture so it is attractive and useful	
found titles.	TMa 5) Being punctual (Ma 6) Budgeting (Ma 7) Buying the best deal	
	(Ma.9) Calculating auantitiee Get Files	Click the "Get Files" button after choosing the worksheets to be saved.

STEP THREE: Choose which document formats are to be saved. Files will be saved to your desktop unless you select a different folder location.


	Save files	Documents will be saved to the
	Files will be saved here: C:Documents and Settings'David'Desktop	desktop unless you choose a different folder location.
	Choose or create a different file location	
	Life Skill Worksheet PDF	
	Vorksheet Answer Key PDF	
	✓ Life Skill Lesson PDF	
Complete the file-savin process by clicking the "Save Files" button.		

STEP FOUR: Click the "Save Files" button. The documents are now ready to print or send as an email attachment.

NEED HELP? Detailed user instructions are available from the software.



Life Skill Lessons Guided Activity Plans



Each of the worksheet life skills is supported by an activity plan from *Life Skill Lessons*. The 650 activities in this book each take only a few minutes to complete, and cover different tasks, ideas, and skills that adults use in their daily lives.

Ma 46: Identifying mon	nths by numbers	FUTR Tool: no PACT: yes
Supplies: None		
and ask volunteers to give the nun times. When students are good at t	eir numbers in order. (Example: 1–January nbers. Begin with the first three and last th those six months, work on the middle six saying of all 12 months and their numbers	ree months and call each out several months. Finally, work on 12 months
Objective: Student will identify the	e months by their order numbers.	
Dbjective: Student will identify the Subject: Math	e months by their order numbers. Readiness Factor: [2] Daily Livir	ng
	-	0

Related to the same life skill themes as the worksheets, the activity lessons are further categorized by learning styles, training zones, and readiness factors. The software uses these classifications to allow you to find activities most appropriate for your students. The lesson documents are available as PDF files and also MS-Word files that can be edited for individual needs.

				Use this tab to use subject and type c appropriate lesson	ategories to find
Aligning Life Skill	s to Academics				
ile Help Use Directory IDs	Use Keyword Se	earch	Use Subject Lists	Sort Life Skill Les	sons
Subject Training Zone Learning Style Readiness Factor Readiness Factor Category		Math			-
		[A] Analysis		•	
		Drawing		•	
		[2] Da	aily Living		
		[d] Ho	ousehold Care and/or	Chores	-
Select documents to	be saved. Click Ge	t Files	to continue.	D	ocuments: 2 (0)
(Ma 62) Measuring f (Ma 130) Wrapping a	553.M				10