

# Speaker Stands Designed for Sonos Era 300 Speakers - 2 Pack

SKU: STAND-SP300

Instruction Manual



# A CAUTION! A

If you do not understand these directions, or if you have any doubts about the safety of the installation, please contact our product support team at 309-278-5303 or help@vivo-us.com for further assistance. Check carefully to make sure there are no missing or defective parts. Improper installation may cause damage or serious injury. Do not use this product for any purpose that is not explicitly specified in this manual. Do not exceed weight capacity. We cannot be liable for damage or injury caused by improper mounting, incorrect assembly or inappropriate use.



#### **WARNING: CHOKING HAZARD**

SMALL PARTS - NOT FOR CHILDREN UNDER 3 YEARS. ADULT SUPERVISION IS REQUIRED.



#### DO NOT EXCEED WEIGHT CAPACITY

FAILURE TO DO SO MAY RESULT IN SERIOUS INJURY.



#### **TIPOVER WARNING**

SERIOUS OR FATAL CRUSHING INJURIES CAN OCCUR FROM TIPOVER. TO HELP PREVENT TIPOVER:

- · NEVER ALLOW CHILDREN TO CLIMB, STAND, HANG, OR PLAY ON ANY PART OF TV OR TV CART
- · USE TIPOVER RESTRAINT OR ANCHOR STAND TO WALL

USE OF TIPOVER RESTRAINTS MAY ONLY REDUCE, BUT NOT ELIMINATE RISK OF TIPOVER.

#### We're Here for You

Open Monday - Friday 7:00am - 7:00pm CST,

our dedicated support team can offer immediate assistance with rapid response times. If any parts are received damaged or defective, please contact us. We are happy to replace parts to ensure you have a fully functioning product.



Give us a Call:

309-278-5303

AVG. RESOLUTION TIME (within office hrs): 5M 4S



Chat Us:

www.vivo-us.com

AVG. RESOLUTION TIME (within office hrs): < 15 M



Email Us:

help@vivo-us.com

AVG. RESPONSE TIME (within office hrs): 1HR 8M

- 23% within < 15m
- 38% within < 30m
- 61% within < 1hr
- 83% within < 2hr
- 92% within < 3hr

# **Package Contents**



**A** (x1) Base



**B** (x1) Mounting Plate



**C** (x1) Stand

#### **Included Hardware & Tools**



S-A (x4) M5x12mm Screw



**S-B** (x4) M5x16mm Screw



S-C (x6) M5x15mm Round Hear Screw



**T-A** (x1) 3mm Allen Wrench

#### **Tools Needed:**



Phillips Screwdriver

# **Weight Capacity:**



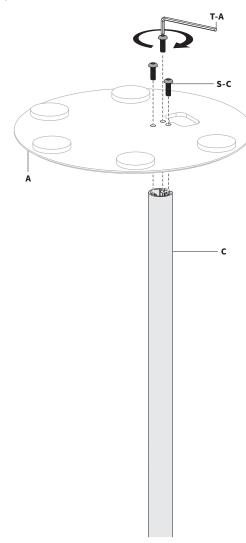
#### **ASSEMBLY STEPS**

# STEP 1

Install Base (A) onto the round end of Stand (C) using M5x15mm Round Head Screws (S-C) and 3mm Allen Wrench (T-A).





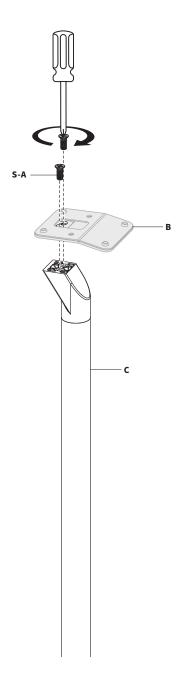


# STEP 2

Install Mounting Plate **(B)** onto the square end of Stand **(C)** using M5x12mm Screws **(S-A)** and a Phillips screwdriver.





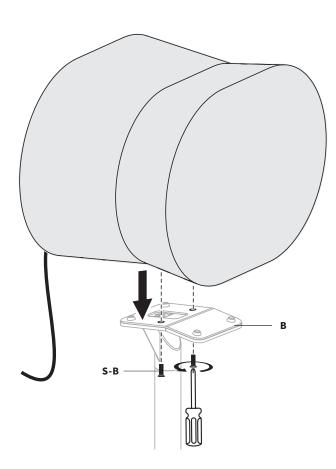


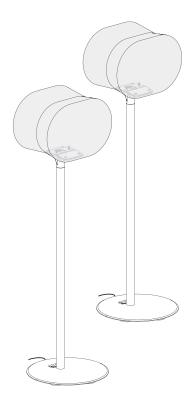
# STEP 3

Install your Sonos Era 300 Speakers [not included] onto Mounting Plates **(B)** using M5x16mm Screws **(S-B)** and a Phillips screwdriver.









Assembly Complete!

v1.0



# **Need Help? Get In Touch**

Monday-Friday from 7:00am-7:00pm CST



help@vivo-us.com www.vivo-us.com Chat live with an agent!



309-278-5303



