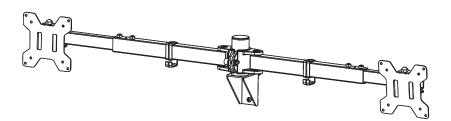


Telescoping Dual Monitor Wall Mount

Instruction Manual



SKU: MOUNT-TS32B



Scan the QR code with your mobile device or follow the link for helpful videos and specifications related to this product.

https://vivo-us.com/products/mount-ts32b

GET IN TOUCH | Monday-Friday from 7:00am-7:00pm CST



help@vivo-us.com



www.vivo-us.com Chat live with an agent!



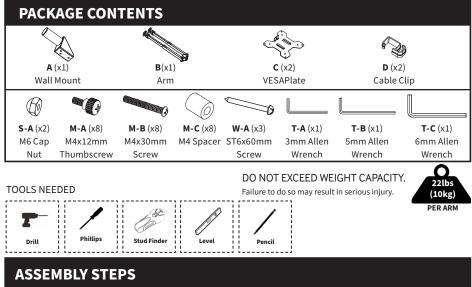
309-278-5303

<u> warning!</u>

If you do not understand these directions, or if you have any doubts about the safety of the installation, please call a qualified technician. Check carefully to make sure there are no missing or defective parts. Improper installation may cause damage or serious injury. Do not use this product for any purpose that is not explicitly specified in this manual. Do not exceed weight capacity. We cannot be liable for damage or injury caused by improper mounting, incorrect assembly or inappropriate use.

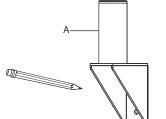
🗥 WARNING: CHOKING HAZARD

SMALL PARTS - NOT FOR CHILDREN UNDER 3 YEARS. ADULT SUPERVISION IS REQUIRED.

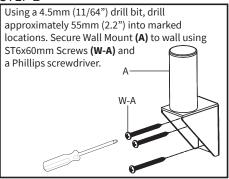


STEP 1

Stud mounting is required. Use of a stud finder and level is recommended. Place Wall Mount **(A)** in the desired location, and use a pencil to mark drilling locations.

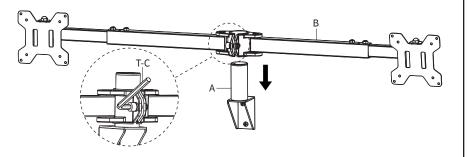


STEP 2



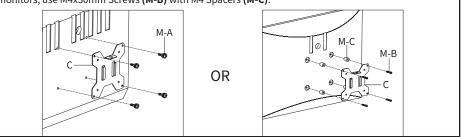
STEP 3

Slide Arm (B) onto Wall Mount (A) and secure using 6mm Allen Wrench (T-C).

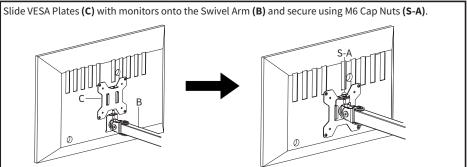


STEP 4

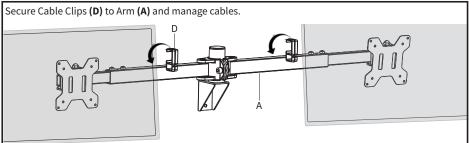
Assemble VESA Plates (C) to the back of the monitors using M4x12mm Thumbscrews (M-A). For curved monitors, use M4x30mm Screws (M-B) with M4 Spacers (M-C).



STEP 5

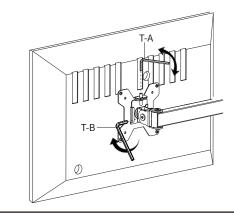


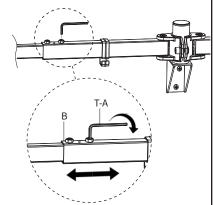
STEP 6



STEP 7

Adjust the tilt using 5mm Allen Wrench **(T-B)**. The monitors can be leveled using 3mm Allen Wrench **(T-A)**. Adjust the length of Arm **(B)** using 3mm Allen Wrench **(T-A)**.







Open Monday - Friday 7:00am - 7:00pm CST,

our dedicated support team can offer immediate assistance with rapid response times. If any parts are received damaged or defective, please contact us. We are happy to replace parts to ensure you have a fully functioning product.

Ċ	309-278-5303	AVG. RESOLUTION TIME (within office hrs): 5M 4S
С <u>т</u>	www.vivo-us.com Chat live with an agent!	AVG. RESOLUTION TIME (within office hrs): < 15 M
	help@vivo-us.com	AVG. RESPONSE TIME (within office hrs): 1HR 8M - 23% within < 15m - 38% within < 30m - 61% within < 1hr - 83% within < 2hr - 92% within < 3hr