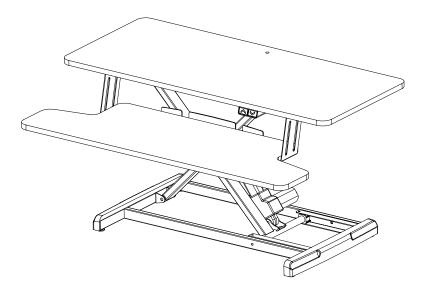
Black Electric Desk Riser

Instruction Manual



SKU: DESK-VE36B



Scan the QR code with your mobile device or follow the link for helpful videos and specifications related to this product.

https://vivo-us.com/products/desk-ve42b

GET IN TOUCH | Monday-Friday from 7:00am-7:00pm CST



help@vivo-us.com



www.vivo-us.com Chat live with an agent!

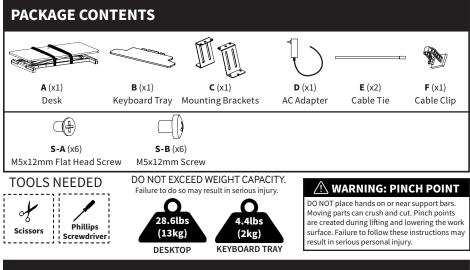


\mathbb{A} WARNING!

If you do not understand these directions, or if you have any doubts about the safety of the installation, please call a qualified technician. Check carefully to make sure there are no missing or defective parts. Improper installation may cause damage or serious injury. Do not use this product for any purpose that is not explicitly specified in this manual and do not exceed weight capacity. We cannot be liable for damage or injury caused by improper mounting, incorrect assembly, or inappropriate use.

/!\WARNING: CHOKING HAZARD

SMALL PARTS - NOT FOR CHILDREN UNDER 3 YEARS. ADULT SUPERVISION IS REQUIRED.



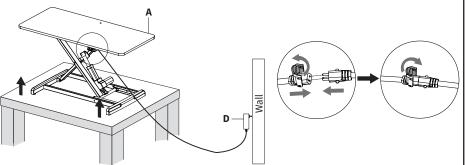
ASSEMBLY STEPS

STEP 1

Remove Desk (A) from packaging and place onto a table. Remove the shipping strap.

STEP 2

Plug AC Adapter (D) into the control panel on the desktop and a power outlet. Raise Desk (A) to its highest position.



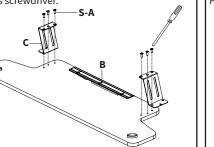
STEP 3

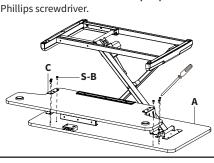
Install Mounting Brackets (C) to Keyboard Tray (B) using M5x12mm Flat Head Screws (S-A) and a Phillips screwdriver.

STEP 4

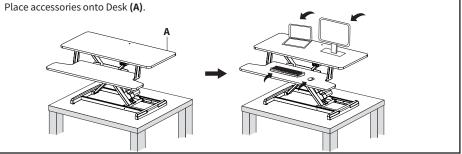
Attach Mounting Brackets (C) to Desk (A) using M5x12mm Round Head Screws (S-B) and a Phillips screwdriver.

S-A



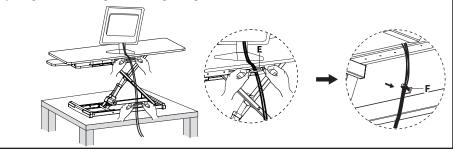


STEP 5

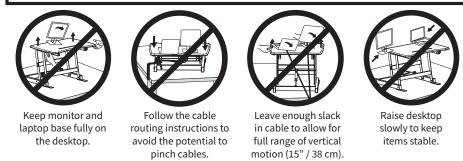


STEP 6

Manage cables using Cables Ties (E) and Cable Clips (F). Make sure there is enough cable slack when adjusting the desk throughout the height range.



ACAUTION!



Failure to follow these instructions may result in property damage and/or personal injury.



Open Monday - Friday 7:00am - 7:00pm CST,

our dedicated support team can offer immediate assistance with rapid response times. If any parts are received damaged or defective, please contact us. We are happy to replace parts to ensure you have a fully functioning product.

B	309-278-5303	AVG. RESOLUTION TIME (within office hrs): 5M 4S
	www.vivo-us.com Chat live with an agent!	AVG. RESOLUTION TIME (within office hrs): < 15 M
	help@vivo-us.com	AVG. RESPONSE TIME (within office hrs): 1HR 8M - 23% within < 15m - 38% within < 30m - 61% within < 1hr - 83% within < 2hr - 92% within < 3hr