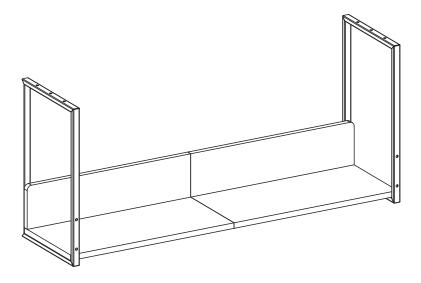
Black 30" Under Desk Shelf

Instruction Manual



SKU: DESK-SHELF30-UB



Scan the QR code with your mobile device or follow the link for helpful videos and specifications related to this product.

https://vivo-us.com/products/desk-shelf30-ub

GET IN TOUCH | Monday-Friday from 7:00am-7:00pm CST



help@vivo-us.com



www.vivo-us.com Chat live with an agent!



309-278-5303

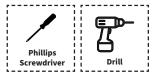
MARNING!

If you do not understand these directions, or if you have any doubts about the safety of the installation, please call a qualified technician. Check carefully to make sure there are no missing or defective parts. Improper installation may cause damage or serious injury. Do not use this product for any purpose that is not explicitly specified in this manual. Do not exceed weight capacity. We cannot be liable for damage or injury caused by improper mounting, incorrect assembly or inappropriate use.

🕂 WARNING: CHOKING HAZARD

SMALL PARTS - NOT FOR CHILDREN UNDER 3 YEARS. ADULT SUPERVISION IS REQUIRED.

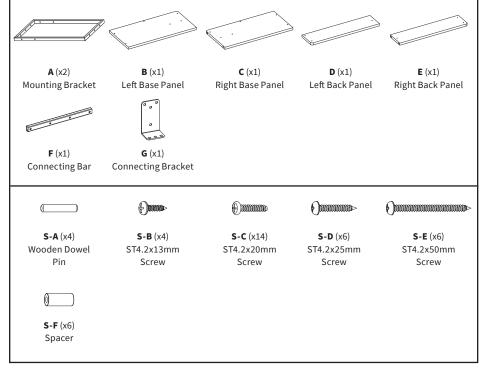
TOOLS NEEDED



DO NOT EXCEED WEIGHT CAPACITY. Failure to do so may result in serious injury.

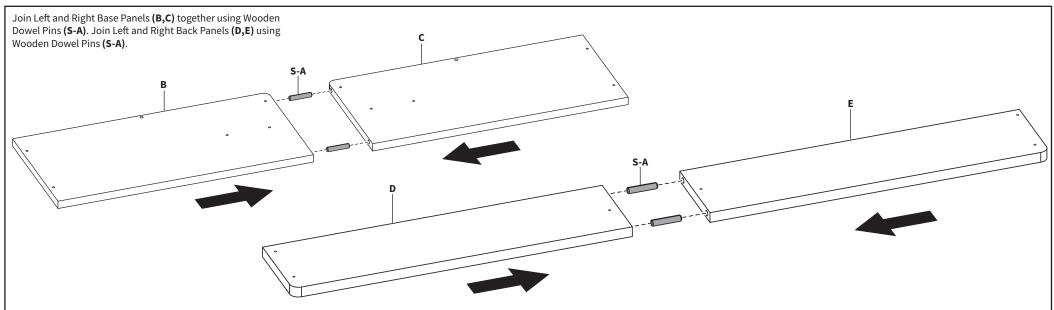


PACKAGE CONTENTS

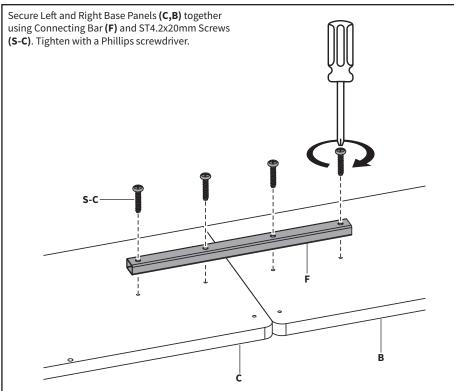


NOTE: SOME HARDWARE INCLUDED MAY NOT BE USED

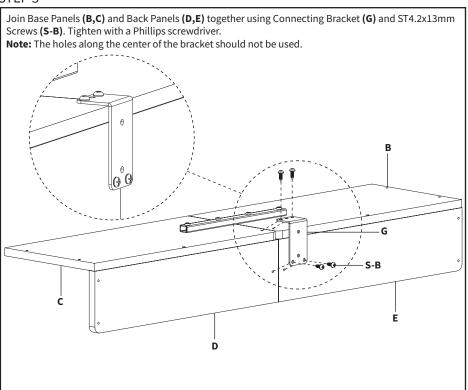
STEP 1



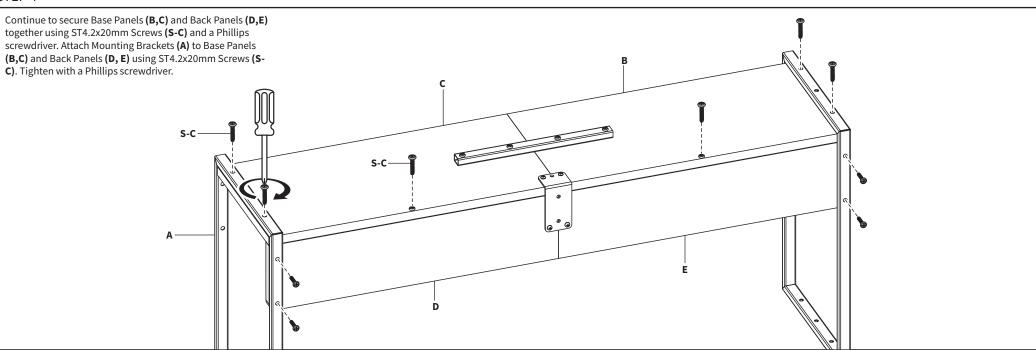
STEP 2



STEP 3

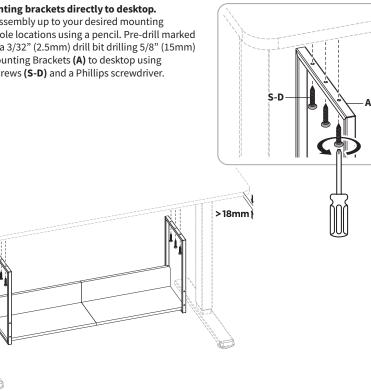


STEP 4



STEP 5 (Option A)

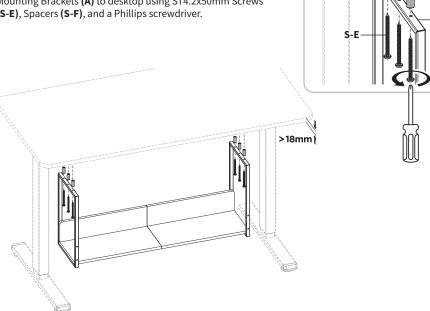
Installing mounting brackets directly to desktop. Hold the shelf assembly up to your desired mounting location mark hole locations using a pencil. Pre-drill marked locations using a 3/32" (2.5mm) drill bit drilling 5/8" (15mm) deep. Attach Mounting Brackets (A) to desktop using ST4.2x25mm Screws (S-D) and a Phillips screwdriver.



STEP 5 (Option B)

Spacing mounting brackets off desktop to help clear possible obstructions.

Hold the shelf assembly up to your desired mounting location mark hole locations using a pencil. Pre-drill marked locations using a 3/32" (2.5mm) drill bit drilling 5/8" (15mm) deep. Attach Mounting Brackets (A) to desktop using ST4.2x50mm Screws (S-E), Spacers (S-F), and a Phillips screwdriver.





Open Monday - Friday 7:00am - 7:00pm CST,

our dedicated support team can offer immediate assistance with rapid response times. If any parts are received damaged or defective, please contact us. We are happy to replace parts to ensure you have a fully functioning product.

