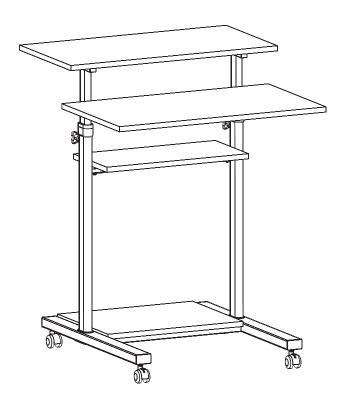


Black Mobile Computer Workstation

SKU: CART-V02DB

Instruction Manual





ASSEMBLY VIDEO AVAILABLE:

Follow along step-by-step with our video walk through by scanning the QR code with your mobile device or by following the product link: vivo-us.com/products/cart-v02db

Contact Us First!

DO NOT RETURN ITEM

Our friendly product support team is here to help!



PERSONABLE CUSTOMER SUPPORT

7AM - 7PM

Monday-Friday



Give us a Call: **309-278-5303**



Chat Us: www.vivo-us.com



Email Us: help@vivo-us.com

We're Here for You!

Our customer-minded support team is here for YOU, Monday-Friday 7am-7pm CST.

We offer immediate assistance with rapid response times from customer service agents and product technicans to help you every step of the way!



Missing a Part?

If any parts are received damaged / defective OR you are missing a part, please reach out to us within 30 days of product delivery to have it replaced at no cost.

We are happy to replace parts to ensure you have a fully functioning product

PRE-ASSEMBLY | BEFORE YOU BEGIN



If you do not understand these directions, or if you have any doubts about the safety of the installation, please call a qualified technician. Check carefully to make sure there are no missing or defective parts. Improper installation may cause damage or serious injury. Do not use this product for any purpose that is

not explicitly specified in this manual. Do not exceed weight capacity. We cannot be liable for damage or injury caused by improper mounting, incorrect assembly or inappropriate use.

WARNING: CHOKING HAZARD

SMALL PARTS - NOT FOR CHILDREN UNDER 3 YEARS. ADULT SUPERVISION IS REQUIRED.

TIPOVER WARNING

SERIOUS OR FATAL CRUSHING INJURIES CAN OCCUR FROM TIPOVER. TO HELP PREVENT TIPOVER:

- NEVER ALLOW CHILDREN TO CLIMB, STAND, HANG, OR PLAY ON ANY PART OF TV OR TV CART.
- USE TIPOVER RESTRAINT OR ANCHOR STAND TO WALL

USE OF TIPOVER RESTRAINTS MAY ONLY REDUCE, BUT NOT ELIMINATE RISK OF TIPOVER.

WEIGHT CAPACITY

DO NOT EXCEED WEIGHT CAPACITY. Failure to do so may result in serious injury.



PER SHELF



Product Warranty

For the most up to date details on your product's warranty, please visit the product's listing on our website or reach out to customer support. vivo-us.com/products/cart-v02db



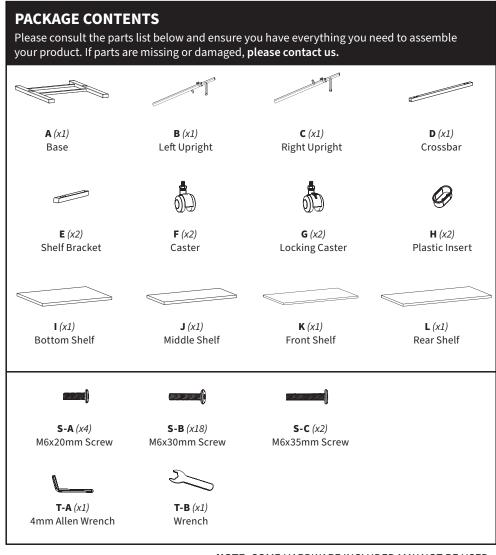
Returns | Product Didn't Work Out?

We offer a hassle-free 30 day return on all products. Contact customer support at 309-278-5303 or help@vivo-us.com. Please note: For items ordered in error or no longer needed, the return shipping charges will be at the buyer's expense.

TOOLS NEEDED:



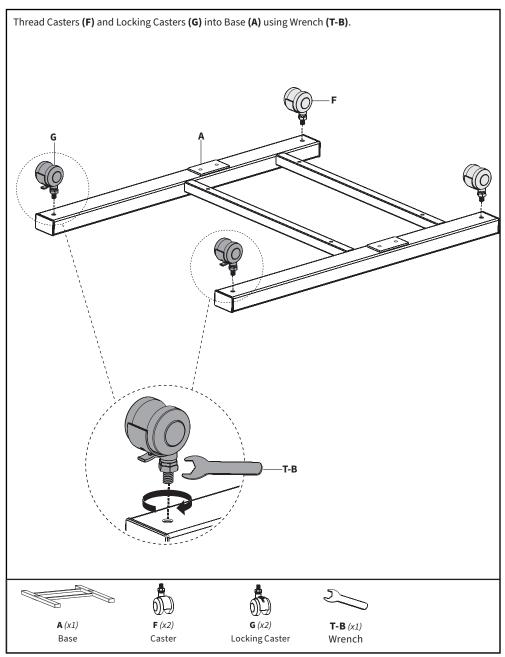




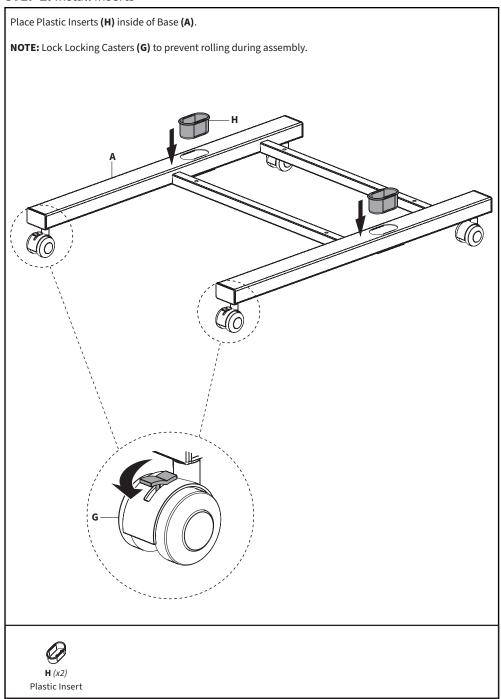
NOTE: SOME HARDWARE INCLUDED MAY NOT BE USED

ASSEMBLY STEPS

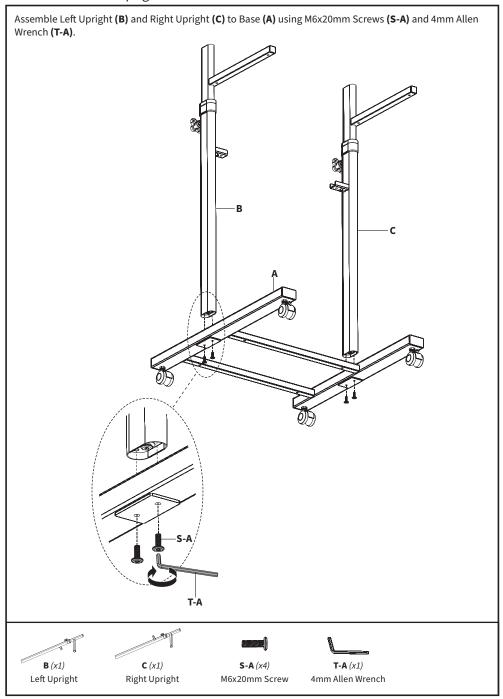
STEP 1: Install Casters



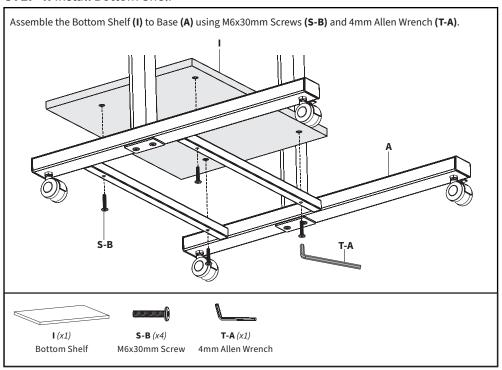
STEP 2: Install Inserts



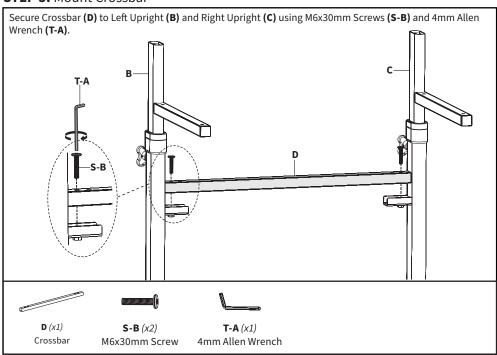
STEP 3: Assemble Uprights



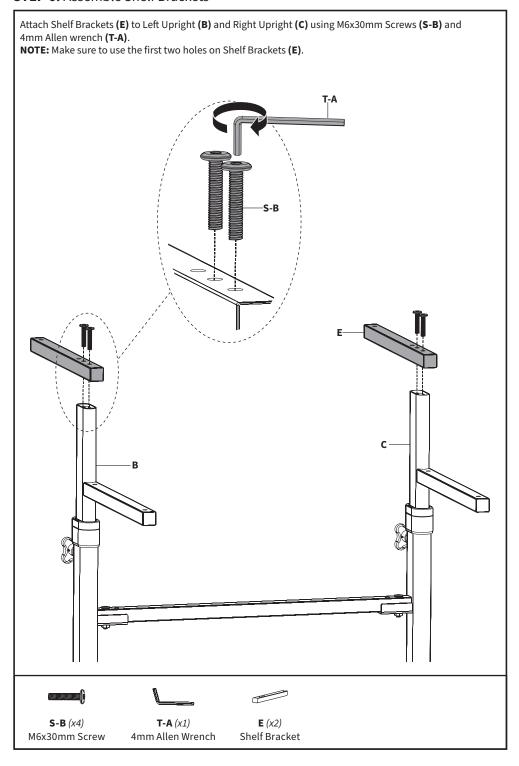
STEP 4: Install Bottom Shelf



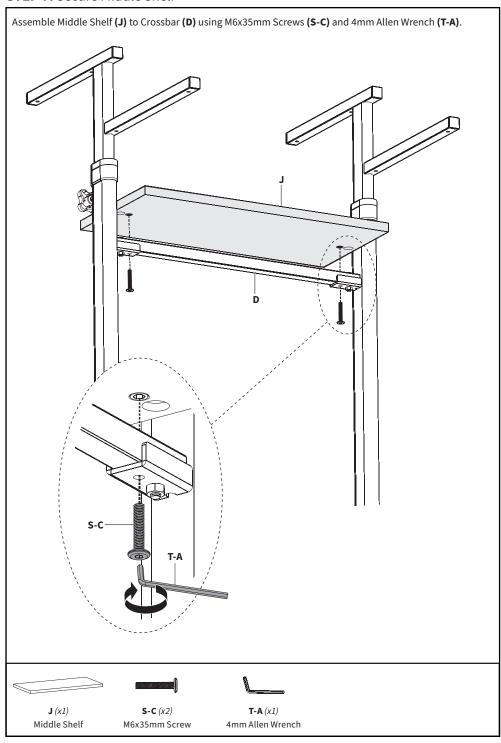
STEP 5: Mount Crossbar



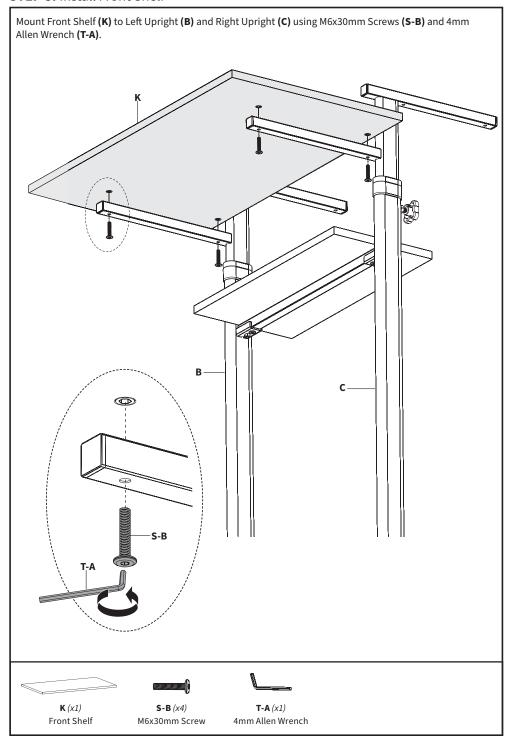
STEP 6: Assemble Shelf Brackets



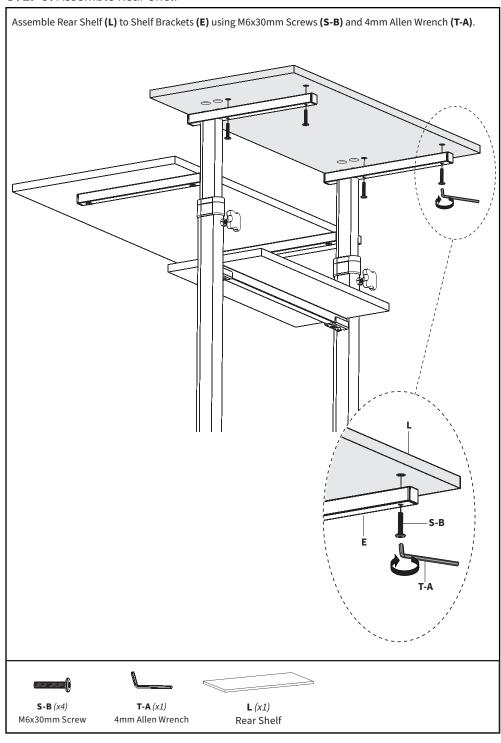
STEP 7: Secure Middle Shelf



STEP 8: Install Front Shelf



STEP 9: Assemble Rear Shelf



STEP 10: Adjust Height

Wrench

Loosen the knobs on the back Left Upright (B) and Right Upright (C). With your foot holding down Base (A), pull up evenly on the desktop until the legs lock at the desired height and tighten the knobs. Loosen the knobs and pull beyond the max height to lower the desk to the lowest position. If the cart does not sit flat, level Casters (F) and Locking Casters (G) using Wrench (T-B). T-B (x1)

CHECK OUT OTHER GREAT PRODUCTS FROM



EXPLORE MORE AT VIVO-US.COM

We offer a wide array of home & office products to fit your needs. From height adjustable desks to monitor mounts to keyboard trays and more!







SPEAKER MOUNTS & STANDS

Whether you're mounting a soundbar or surround sound system, we've got a mounting solution to fit your needs.



HEIGHT ADJUSTABLE DESKS

We offer electric & manual crank standing desks, corner frames, desk & top combos, and more!



MONITOR MOUNTS

From single monitor mounts to hex mount, gromment or clamp-ons, we've got a mounting solution for your setup.



WHO WE ARE



VIVO is more than a brand of ergonomic office furniture. We are a team of creative and innovative indivuduals working together to offer high quality, affordable ergonomic solutions. We think and work outside of the box to serve you, our customer, to the best of our ability.



Need Assistance?

We Would Love to Help!



Personable Customer Support | Mon-Fri 7am-7pm

We offer immediate assistance with rapid response times from customer service agents and product technicans to help you every step of the way!



Call Us: 309-278-5303

Average Resolution Time: 5m 4s



Chat Us: www.vivo-us.com

Average Resolution Time: < 15m



Email Us: help@vivo-us.com

Average Resolution Time: 1HR 8M

23% within < 15m

38% within < 30m 61% within < 1hr

83% within <2hr

92% within < 3hr



LOVE YOUR NEW VIVO SETUP?

Ready to share that new amazing setup? Want to brag about that amazing new ergonomic solution?

Tag us in your photo!





VIVO-us @vivo_us

FOR MORE GREAT VIVO PRODUCTS, CHECK OUT OUR WEBSITE AT: WWW.VIVO-US.COM