ROOMFLEX 50KG

FOR SLIDING TIMBER DOORS

MAXIMUM DOOR WEIGHT 50kg EACH

Roomflex has been designed to create and enhance flexible living environments whilst keeping an open plan feel by fully opening up interior walls.

The system operates with effortless ease and combines the space saving benefits of folding doors without compromising on style or function.

APPLICATIONS

- ▶ Residential and commercial timber folding application
- ▶ End folding timber doors folding to one of both sides

DOOR SPECIFICATION

For Individual door leaves

Maximum Leaf Height3000mmMaximum Leaf Weight50kgMaximum Leaf Width926mmMaximum Leaf Thickness35-44mm

The folding unit is partially hinged to the post and part pivoted in the top track. All door leaves are equal width.

Sill and frame should be constructed in accordance with the Roomflex fitting instructions.

Neither hangers nor hinges require rebating.



GEAR SPECIFICATION

Roomflex kit I

Two door kit (RF50K1)

1x Bag A - Pivot set

 $\ensuremath{\mathsf{Ix}}$ Bag C - Hinge handle set

Ix Bag D - End hanger set

Ix I I 0mm Flush bolt

Roomflex kit 2

Three door kit (RF50K2)

Ix Bag A - Pivot set

Ix Bag E - Offset handle hinge set

Ix Bag B - Intermediate hanger set

2x 110mm Flush bolt

Roomflex kit 3

Three plus one door kit (RF50K3)

2x Bag A - Pivot set

Ix Bag E - Offset handle hinge set

Ix Bag B - Intermediate hanger set

2x 110mm Flush bolt

Roomflex kit 4

Swing door kit (RFK4)

I x Bag A - Pivot set

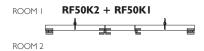
Door Hardware Configuration







ROOM 2





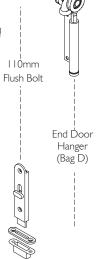


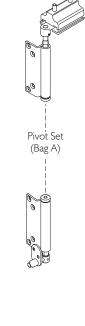
Required Extra

Track180 Anodised aluminium Std. lengths 2000,2500,3000,3500,4000,5000 & 6000mm

Optional Extras

Seals AQ63B Door Perimeter Seal - Brown
AQ21B Frame Perimeter Seal - Brown
BS10 Track Seal - Black







Hinge Handle Set

(Bag C)

ROOMFLEX 50KG

FOR SLIDING TIMBER DOORS WITH A MAXIMUM DOOR WEIGHT OF 50kg EACH

