## HAACK<sup>®</sup> GOLF CHIPPER XL FOLD UP INSTRUCTIONS


Our video instructions provide the best guidance for setting up your Haack<sup>®</sup>Golf Chipper XL. They can be viewed online at



RukketSports

Please call us if you have any questions or concerns at **1-855-4RUKKET** Please read our product safety warnings before setup

**INCLUDED EQUIPMENT** 



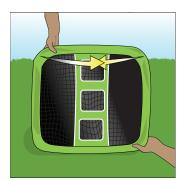
## HAACK<sup>®</sup> GOLF CHIPPER XL FOLD UP INSTRUCTIONS

Our video instructions provide the best guidance for setting up your Haack<sup>®</sup>Golf Chipper XL. They can be viewed online at

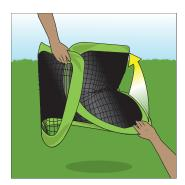




Please call us if you have any questions or concerns at **1-855-4RUKKET Please read our product safety warnings before setup** 



**1.** After removing, folding, and storing the two fiberglass poles, fold the Golf Chipper flat and grasp opposite corners.



**2**. Fold inward with one edge going underneath the other. The net will form itself into three circles.



**3**. Hold the top circles in place and fold the bottom circle onto them before placing into the carry bag.

## WARNING:

Adult supervision is required
Take care when opening, because the spring steel opens forcefully
No one should be standing near this product when it is in use
This product should be set up far away from people, vehicles, and structures
Failure to follow these precautions could result in serious injury or damage to property.

QUESTIONS? GIVE US A CALL! (1-855)-478-5538

