# KTM 790 ADV 2019 -









#### • REMOVE BATTERY COVER



• PULL OF REAR PLASTIC COVER



#### • REMOVE TANK PROTECTION




## • DISCONNECT TANK AND TURN OFF VALVE (REMOVE HOSE)






#### • REMOVE TANK SCREW ON BOTH SIDE




#### • PULL OFF TANK CAP AND DISCONNECT HOSE




• UNLOCK FUEL LINE AND REMOVE GAS TANK




## • INSTALL COOBER HARNESS




## • INSTALL THROTTLE BODY CONNECTOR (TPS)




#### • ROUTE CYLINDER 2 INJ AND IGN TO OTHER SIDE



#### • CONNECT CYL 1 IGNITION AND INJECTION



#### • CONNECT CRANK SIGNAL




#### • CONNECT CYL 2 IGNITION AND INJECTION




#### • CONNECT CYL 2 IGNITION AND INJECTION



#### • CONNECT GROUND



#### **PUT ALL THE PARTS BACK, CONNECT THE ECU, START IT, RIDE IT**



## WARNING / ACHTUNG



Fix the Harness and Connectors with zip tie