SCHOOLHOUSE



AIRFLOW/ENERGY EFFICIENCY INFO (120V):

Fan Speed	High	Medium	Low
Max RPM	1200	1100	920

Table Fan

ELECTRICAL REQUIREMENTS:

Requires a grounded electrical supply line of 120 volts AC, 60 Hz, 15 amp circuit.

MOTOR SPECS:

 $71\,x\,14\,AC$ motor is designed for optimal performance with this fan.

CONTROL/SPEED:

Features a 4-position rotary switch control (high, medium, low and off).

FEATURES:

- Includes 8 ft power cord
- Four blades
- Vary angle blade pitch

LOCATION USE:

Fan is rated for dry locations only

NET WEIGHT:


6.83 lbs

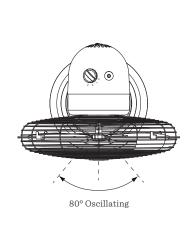
AVAILABLE FINISHES:

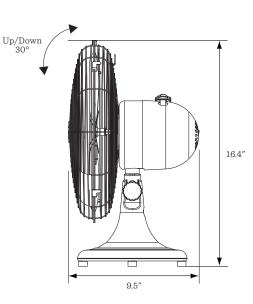




Brushed Bl Nickel







Portland Flagship 2181 NW Nicolai Street, Portland, OR 97210 503-230-7113 New York 27 Vestry Street, New York, NY 10013 212-226-6113 Trade Sales trade@schoolhouse.com 1-844-209-7735