

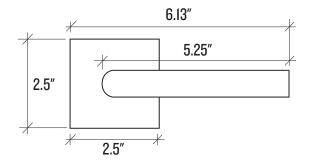
Backset	2-3/8" or 2-3/4"
Compatible Door Thickness	1-3/8" - 1-3/4"
Door Prep	Standard
Backplate Dimensions	2.5″ W x 2.5″ H
Backplate Thickness	0.375″
Lever Dimensions	5.25″ x 0.75″ Dia
Clearance Dimensions	1.63″
Projection	2.38″
Overall Width	6.13″

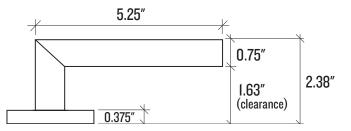
# Berlin Door Set with Otto Lever—Passage

Passage sets are non-locking and are primarily used on interior doors or on exterior doors paired with a coordinating deadbolt.

Made-to-order and custom assembled to your specifications, the v is designed and crafted to stand the test of time. Made from solid brass parts and featuring premium finishes and mechanisms, each piece is built by hand to exacting quality standards.

- Made by Emtek, a respected manufacturer with decades of door hardware experience
- Covered by Manufacturer's Lifetime Limited Warranty
- Assembled in the USA of domestic and imported parts
- Ships direct from the manufacturer
- Requires standard door preparation and installation
  - Single 2-1/8" bore hole and 1" edge bore
- Features 28° latch
- Features concealed fasteners
- Sold as a complete set
- Includes:
  - Latch plate
  - Full-lip strike plate
  - $\cdot ~ {\rm Inside ~ passage ~ half ~ spindle} \\$
  - + Concealed fastener installation kit
- This is made to order and non-returnable





**Finish Options** 



(SB) (FB) Nickel (SN)

Portland · Pittsburgh | (800) 630-7113 | customersupport@schoolhouse.com


# SCHOOLHOUSE





Backset	2-3/8" or 2-3/4"
Compatible Door Thickness	1-3/8" - 1-3/4"
Door Prep	Standard
Backplate Dimensions	2.5″ W x 2.5″ H
Backplate Thickness	0.375″
Lever Dimensions	5.25″ x 0.75″ Dia
Clearance Dimensions	1.63″
Projection	2.38″
Overall Width	6.13″

#### **Finish Options**

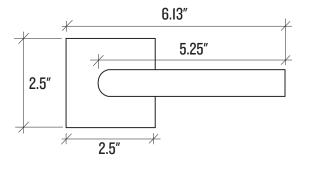


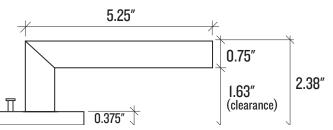
### Berlin Door Set with Otto Lever—Privacy

Privacy sets lock with a privacy pin and are primarily used on bedroom and bathroom doors.

Made-to-order and custom assembled to your specifications, the Berlin Door Set with Otto Lever is designed and crafted to stand the test of time. Made from solid brass parts and featuring premium finishes and mechanisms, each piece is built by hand to exacting quality standards.

- Made by Emtek, a respected manufacturer with decades of door hardware experience
- Covered by Manufacturer's Lifetime Limited Warranty
- Assembled in the USA of domestic and imported parts
- Ships direct from the manufacturer
- Requires standard door preparation and installation
  - + Single 2-1/8" bore hole and 1" edge bore
- Features 28° latch
- Features concealed fasteners
- Sold as a complete set
- Includes:
  - $\cdot$  Latch plate
  - Full-lip strike plate
  - Privacy pin (with Privacy function)
  - Inside passage half spindle
  - + Concealed fastener installation kit
- This is made to order and non-returnable





 Portland Flagship
 New York
 Trade Sales

 2181 NW Nicolai Street, Portland, OR 97210
 27 Vestry Street, New York, NY 10013
 E: Trade@schoolhouse.com

 PointAazob-71P3ttsburgh
 (800)
 630-71P2312-226-6113
 customersupport@schoolhouse.Pdn844-209-1735
 schoolhouse.com



Backplate Dimensions	$2.5'' \mathrm{W} \mathrm{x}  2.5'' \mathrm{H}$
Backplate Thickness	0.375″
Lever Dimensions	5.25″ x 0.75″ Dia
Clearance Dimensions	1.63″
Projection	2.38″
Overall Width	6.13″

# Berlin Door Set with Otto Lever–Dummy, Pair

Dummy sets are non-turning and balance the look of double doors.

Made-to-order and custom assembled to your specifications, the Berlin Door Set with Otto Lever is designed and crafted to stand the test of time. Made from solid brass parts and featuring premium finishes and mechanisms, each piece is built by hand to exacting quality standards.

- Made by Emtek, a respected manufacturer with decades of door hardware experience
- Covered by Manufacturer's Lifetime Limited Warranty
- Assembled in the USA of domestic and imported parts
- Ships direct from the manufacturer
- Surface-mounted; No bore hole required
- Sold as a complete set
- Includes Dummy mounting kit
- This is made to order and non-returnable

