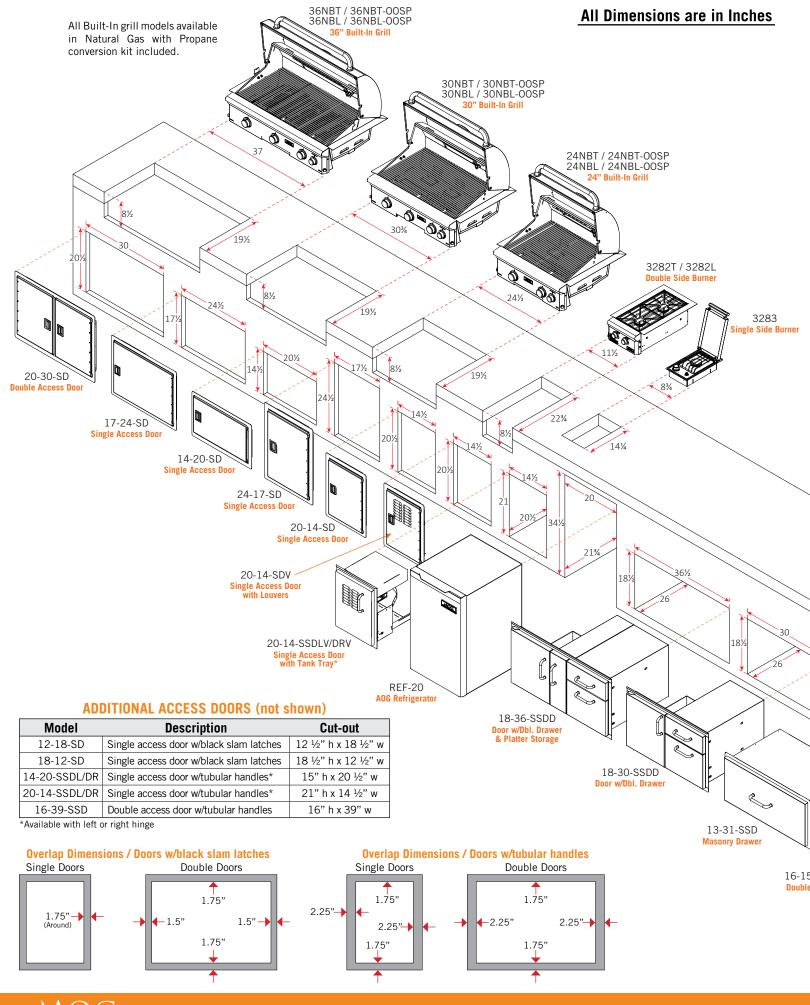




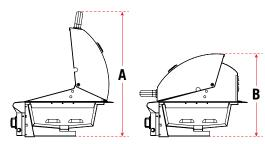
American Outdoor Grill® Product Specifications





Product Cut-Out Dimensions

(/A(



Built-In Grills Height Dimensions

Description	Hood Open (A)	Hood Closed (B)					
24NBT/24NBL	30½"	20"					
30NBT/30NBL	30½"	20"					
36NBT/36NBL	30½"	20"					

Grill Insulating Liners (must be used when installing in a combustible island)

Description

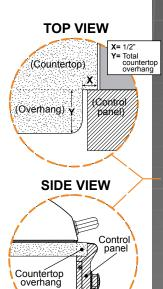
24" Grill Insulating Liner

30" Grill Insulating Liner

Model

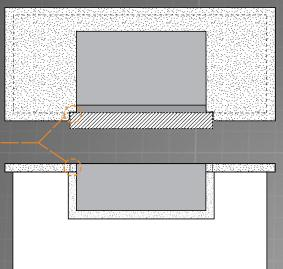
24-IL-B

30-IL-B

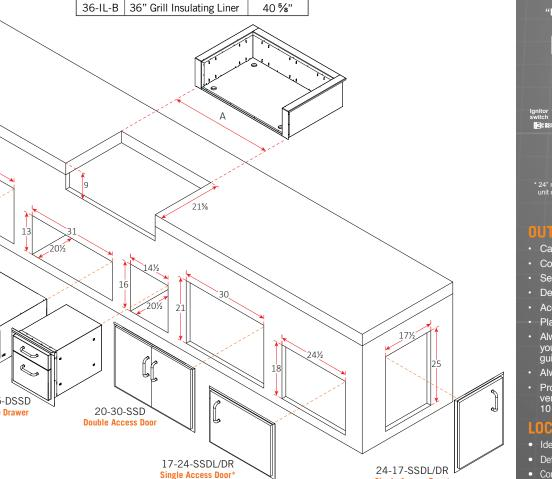


SLAND COUNTERTOP OV

The control panel is designed to sit flush against the enclosure front wall. If the enclosure countertop extends beyond the front wall, creating a countertop overhang, it must be cut flush with the front wall for the width of the control panel or a gap will be created exposing the forward portions of the left and right side grill fire walls. See illustrations below.



- "L" Series grills require **120VAC** power to operate
- Power supply rating 120VAC / 0.3A / 60 Hz
- Oven lights rating 12V / 10 watt halogen bulb



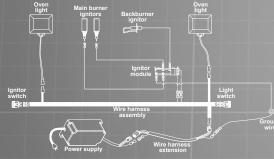
"A" Cut-out

28 %

34 %"

Single Access Door

"L" SERIES BUILT-IN GRILL WIRING DIAGRAM*



* 24" model shown. unit can be found wire vary betwee

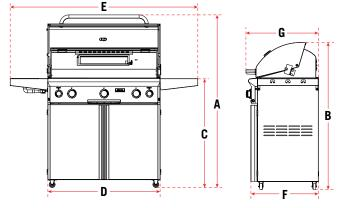
- · Carefully consider grill size & accessories needed
- Combustible construction requires insulating liner
- Select Natural or Propane (LP gas)
- Determine total gas consumption for supply line size
- Access required to gas connections and shut off valve
- Plan location of propane tank away from grill and appliances
- Always refer to the installation and operating instructions of your American Outdoor Grill® and/or accessories for installation guidelines & safety warnings before starting your project
- Always check all gas connections for leaks
- Provide ventilation in island for gas vapors. Allow at least four ventilation openings (two at floor level and two 16" above floor 10 in² each) at opposing ends/sides

LOCATION

- Identify outdoor area where grill will be installed
- Determine the utilities needed (gas, water, electricity, drainage etc.)
- Consider element exposure (sun, wind direction, weather etc.)

MATERIALS

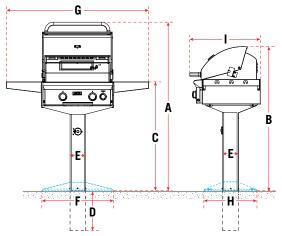
- Foundation concrete
- Base brick, stone, stucco, concrete
- Counter top tile, granite, marble, concrete



Grill Model	Height			Width		Depth		
	Hood Open	Hood Closed	Floor to Top of Shelf	Cart Base	Shelf to Shelf	Cart Base	Max. Outer	
	(A)			(D) (E)		(F) (G)		
24PCT/24PCL	59"	48½"	37"	25"	50"	22¼"	24¾"	
30PCT/30PCL	59"	48½"	37"	31"	56"	22¼"	24¾"	
36PCT/36PCL	59"	48½"	37"	37¼"	62¼"	22¼"	24¾"	

PORTABLE GRILLS SPECIFICATIONS

All Portable grill models available in Natural or Propane gas. (Natural Gas change the "P" in the model number to an "N").



POST / IN-GROUND MOUNT GRILLS SPECIFICATIONS

	Height*			Width			Depth		
Grill Model	Hood Open	Hood Closed	Floor to Top of Shelf	Floor to bottom of extension below ground	Post	Post Base	Shelf to Shelf	Post Base	Max. Outer
	(A)	(B)	(C)	(D)	(E)	(F)	(G)	(H)	(I)
24NGT/24NGL	59"	48½"	36½"	18"	5½"	-	51"	-	24¾"
24NPT/24NPL	59"	48½"	37"	-	5½"	26"	51"	18½"	24¾"

*In-Ground Mount grill height dimensions are approximate from ground level once installed.

Post / In-Ground mount grill models available in Natural Gas with Propane conversion kit included.

AMERICAN OUTDOOR GRILL® WARRANTY HIGHLIGHTS

FIFTEEN YEAR WARRANTY

American Outdoor Grill® stainless steel burners are warranted for Fifteen (15) years.

TEN YEAR WARRANTY

All other American Outdoor Grill[®] parts (excluding ignition systems, accessories, infrared burner, and vaporizer panels) are warranted for **Ten (10)** years.

THREE YEAR WARRANTY

Infrared burners and vaporizer panels are warranted for Three (3) years.

ONE YEAR WARRANTY

Ignition systems (excluding batteries) and accessories (including side burners, motors, and thermometers) are warranted for **One (1)** year.

AMERICAN OUTDOOR GRILL® RESERVES THE RIGHT TO AMEND PRODUCT SPECIFICATIONS WITHOUT PRIOR NOTICE.

The information provided in this document is for reference purposes only. Detailed instructions & specifications unique to the product purchased can be found in the Owner's Manual. Read those instructions carefully and completely before attempting installation of any American Outdoor Grill[®] products.





www.americanoutdoorgrill.com Phone (800) 332-3973