

# 607 high-frequency words from A - Y minus X



by Sarah Major

# Table of Contents

A words	3	M words	67
B words	10	N words	72
C words	19	O words	75
D words	26	P words	80
E words	31	Q words	86
F words	35	R words	87
G words	43	S words	91
H words	48	T words	106
I words	55	U words	116
J words	59	V words	118
K words	60	W words	118
L words	61	Y words	127
		Index of words by set 131	



SnapWords<sup>™</sup> Spelling Dictionary

© 2012 Sarah Major

ISBN: 978-1-936981-46-5

Printed in the United States of America

All rights reserved. The reproduction of any part of this book for any purpose is strictly prohibited. No form of this work may be photocopied, reproduced, transmitted, or recorded without written permission from the publisher.

To request more information regarding the copyright policy, contact:

Child1st Publications

800-881-0912 (phone)

888-886-1636 (fax)

info@child1st.com

www.child1st.com



#### **ANSWER**

Motion: pretend to hustle up a hill, searching with your eyes to find who is yelling for help. Language: "ANSWER. We all hurried to ANSWER his cries for help."



#### ANY

Motion: hold up both hands. Language: "ANY. I don't have ANY."



#### **ANYTHING**

Motion: turn your mouth down pitifully and raise your arms, palms up, as the boy in the picture is doing. Language: "ANYTHING. He has a purple thing, but I don't have ANYTHING!"



#### ARE

Motion: point to the large R in the middle of the word. Language: "ARE. We ARE sure R goes in the middle."



#### AROUND

Motion: make circular motions in front of you. Language: "AROUND. Walk AROUND the rug."

#### BEGIN

Motion: pretend to settle into a chair and open a book to read.

Language: "BEGIN. Please BEGIN at the beginning and go on to the end."



#### **BEHIND**

Motion: pretend to be behind a tree, peeking out from behind the trunk.
Language: "BEHIND. I don't think he'll see me because I am hiding
BEHIND the tree."



#### BEING

Motion: pretend to throw a tantrum like Henry. Language: "BEING. I'm afraid that Henry is BEING obnoxious."



#### BELIEVE

Motion: look shocked and astonished, hand on the side of your face. Language: "BELIEVE. Eve just can't BELIEVE how many E's there are!"



#### **BFLOW**

Motion: crouch down a little bit and look up carefully as though you are under a table and don't want to bump your head. Language: "BELOW. We love to play on the rug BELOW the table."



#### COMPANY

Motion: pretend to sit on a couch.
Language: "COMPANY. Our COMPANY
sits on the couch."



#### COMPLETE

Motion: motion to a pretend building, looking concerned. Language: "COMPLETE. We must COMPLETE this job!"



#### COULD

Motion: shrug shoulders. Language: "COULD. I COULD pick up my stuff."



#### COULDN'T

Motion: point to your eyes, looking shocked. Language: "COULDN'T. I COULDN'T believe my eyes!"



#### COUNTRY

Motion: make a horizontal sweeping motion with your arm to signify a big field. Language: "COUNTRY. There is a lot of room in the COUNTRY."



#### FOOD

Motion: extend your left hand vertically, squeezing fingers together and "peel the banana" with your right hand.

Language: "FOOD. My favorite FOOD is the banana!"



#### FOR

Motion: hold out both palms facing up and move towards child. Language: "FOR. This is FOR you."



#### **FORGET**

Motion: nod your head and pretend to sprinkle fish food. Language: "FORGET. Dad said, 'Don't FORGET to feed the fish.'"



#### FORM

Motion: pretend to grab a hunk of clay and form it into a shape. Language: "FORM. We tried to FORM a turtle from the clay."



#### **FOUND**

Motion: hold up an object in your hands. Language: "FOUND. I FOUND the ball!"






#### INTO

Motion: make a hollow with your left hand. Point inside with your index finger.

Language: "INTO. It went INTO the box."



#### IS

Motion: hold both hands palms up as though holding two things you want to relate to each other. One hand will represent the noun, the other, the adjective.

Language: "IS. The ball IS round."



#### **ISLAND**

Motion: with your right arm, make a wide sweeping motion while pretending that your left hand is a little cupped island.

Language: "ISLAND. Two sharks are

Language: "ISLAND. I wo sharks are swimming around the ISLAND."



#### IT

Motion: point purposefully at an imaginary thing.
Language: "IT. That's IT!"



#### **ITS**

Motion: bend over and hand something as though to a puppy. Language: "ITS. Here, I have ITS bone."

#### MORE

Motion: hold open palms as if reaching for more.

Language: "MORE. Let's get MORE."



#### MORNING


Motion: mirror the rising sun with your hands starting together and spreading out.

Language: "MÖRNINĞ. It is a beautiful MORNING, and the sun is coming up."



#### MOST

Motion: look down as though at something left behind. Language: "MOST. I got MOST of it."



#### MOTHER

Motion: pretend to cradle a baby in your arms.

Language: "MOTHER. My MOTHER holds the baby."



#### MOVE

Motion: pretend to grasp and turn a

steering wheel.

Language: "MOVE. We will rent a truck

when we MOVE."





### SEVEN Motion: hold up seven fingers. Language: "SEVEN. I am SEVEN years old."



# SEVERAL Motion: pretend to peer searchingly into the pond, looking for a shark. Language: "SEVERAL. It took SEVERAL of us to spot the little fishy!"



# SHALL Motion: look around you and nod agreeably. Language: "SHALL. We SHALL all be happy to help you."



# SHE Motion: point to your left. Language: "SHE. SHE is my friend."



# SHIP

Motion: motion with both arms outstretched to show the hugeness of the ship. Language: "SHIP. The huge SHIP just

dropped anchor in the sea."

STUDY

Motion: pretend to open a book and focus on reading it.

Language: "STUDY. The girls decided to STUDY together."



STUFF

Motion: pretend to hurriedly put your stuff into a wagon.

Language: "STUFF. I am trying to hurry and STUFF my STUFF into our wagon."



STUMBLED

Motion: pretend to trip.
Language: "STUMBLED. We STUMBLED
over the rocks"



SUCCEED

Motion: with your hand flat on top of your head, look beside you as if at a really tall person.

Language: "SUCCEED. We needed to be

Language: "SUCCEED. We needed to b the same height, but we did not SUCCEED."




SUCH

Motion: frown and shake your head

disbelievingly.

Language: "SUCH. Abbie told a big story, and Anna said, 'I've never heard of SUCH a thing!"





#### WORLD

Motion: make a huge globe with your arms up and over your head.

Language: "WORLD. The WORLD has oceans and continents."



#### WORM

Motion: wiggle your index finger. Language: "WORM. The WORM is happily eating the leaf."



#### WORRY

Motion: look very worried as if gazing at Humpty Dumpty. Language: "WORRY. Don't WORRY, Humpty Dumpty. We will fix you."



#### WOULD

Motion: bend slightly from the waist and move arms as if inviting someone in. Language: "WOULD. WOULD you like to come in?"



#### WOULDN'T

Motion: shake your finger from side to side and pretend to look worriedly at the fallen O.

Language: "WOULDN'T. I WOULDN'T want that to happen to us!"