SPECIFICATION SHEET

CURVE 1700 FREESTANDING BATH

CODE: 7822

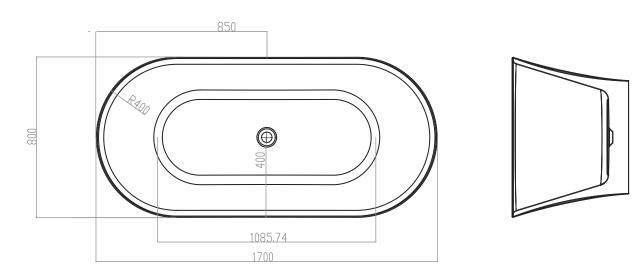


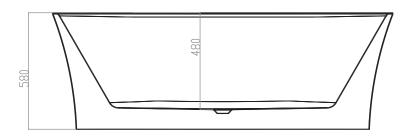
Features

- Made from easy to clean sanitary grade acrylic
- Fibreglass laminate reinforced for optimum strength
- Adjustable feet for levelling.
- Requires a 40mm waste (not included) [See products 2280, 2202]
- Top fix bath waste & low profile bath trap is recommended [See product 2204]
- Dimensions: L1700 X W800 X D580

Technical Details

Note: All measurements shown are in millimetres. Sizes are nominal.







Head Office: 281 Heads Road, Wanganui Auckland Office: 525 Great South Road, Penrose, Auckland 06 349 0194 | 0800 728 662 www.newtech.co.nz

SPECIFICATION SHEET

CURVE 1500 FREESTANDING BATH

CODE: 7820

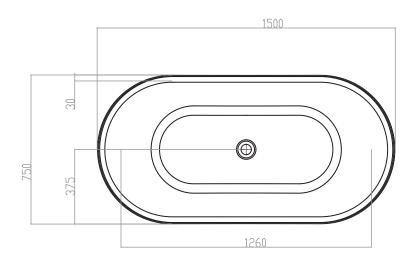


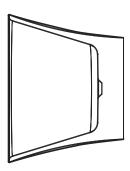
Features

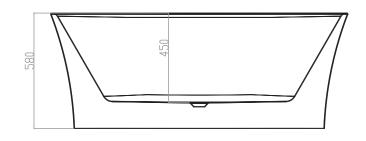
- Made from easy to clean sanitary grade acrylic
- Fibreglass laminate reinforced for optimum strength
- Adjustable feet for levelling.
- Requires a 40mm waste (not included) [See products 2280, 2202]
- Top fix bath waste & low profile bath trap is recommended [See product 2204]
- Dimensions: L1500 X W750 X D580

Technical Details

Note: All measurements shown are in millimetres. Sizes are nominal.









Head Office: 281 Heads Road, Wanganui Auckland Office: 525 Great South Road, Penrose, Auckland 06 349 0194 | 0800 728 662 www.newtech.co.nz