

DEUTZ-FAHR Agrotron M 600 - 620



### **AGROTRON M - IN**

Sloping, streamlined cowling for excellent view of the front-mounted implements and cultivation area. Safe working and manoeuvring, even in confined spaces.

Tilting glass roof hatch with sunshade, ideal for working with a front loader.

Four integrated working lamps.

The very latest DEUTZ turbo diesel engines with DEUTZ common-rail technology (DCR). Depending on model with two and four-valve technology and externally cooled exhaust gas recirculation for reduced fuel consumption, plenty of torque and fast acceleration.

Pivot-mounted front mudguards as standard. A high degree of manoeuvrability and small turning circles are also guaranteed with a maximum front tyre size of 34".

The integrated front powerlift, with a lifting force of up to 4,500 kg and the electro-hydraulically operated 1,000 rpm front PTO, make the Agrotron a full-system tractor for combined applications. Mounting of front implements is simple.





Exclusively at DEUTZ-FAHR: 24 months warranty for all Agrotron tractors from 132 hp.



DEUTZ Common-Rail: The exclusive technology for minimal fuel consumption and the quickest possible response characteristics.



External exhaust gas recirculation reduces consumption.



Approval for 100 % bio-diesel: Saves costs and protects the environment.

### **FULL COMMAND.**



High-performance hydraulic system with a lift capacity of up to 9,200 kg. Electronic Hitch Regulation (EHR) with integrated diagnostic system as standard. Separate hydraulic circuit for the steering. Up to six electrical remote valves and convenient operation with buttons on the PowerComS, scroll wheel or joystick.

Four PTO speeds are standard. The economical ECO PTOs (540E and 1,000E) give real fuelsaving benefits for all applications. In combination with the standard ASM drive control management, the PTOs, 4 wheel drive and differential locks are controlled automatically.

> **Powershuttle, Powershift** transmission with 4 Powershift stages. APS with two program memories (ProfiLine). Modern, practical transmission technology with excellent ratios and shifting characteristics.

Driving safety and comfort is considerably enhanced by the integrated suspension design with perfect coordination of hydropneumatic suspension on the front axle and mechanical or pneumatic suspension on the cab.



Fuel-efficiency even at 40 km/h thanks to the reduced engine speed.



One transmission, two optional top speeds: 40 or 50 kph.



With 4 PTO speeds as standard: 540/540 E/1,000/1,000 E




Thanks to their innovative engine technology, **DEUTZ-FAHR** tractors save up to 15% on diesel fuel.

### SUPERB POWER AND ECONOMY.

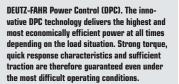


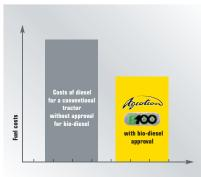
- Modern, high-propulsion and fuel-efficient DEUTZ 2-valve turbo diesel engines with electronic engine control (EMC) for low consumption and compliance with TIER III exhaust gas emissions regulations
- The correct power and economy for any situation using the innovative DPC system (DEUTZ-FAHR Power Control)
- DEUTZ Common-Rail (DCR) high-pressure injection, up to 1,600 bar via two injection pumps
- Air filter with ejector dust separation and long maintenance intervals
- DEUTZ-FAHR is the first manufactorer granting approval for bio-diesel fuel (B100) incl. warranty for 24 months. Expensive after sales solutions or additional assurances are not necessary. Savings from the first moment on.



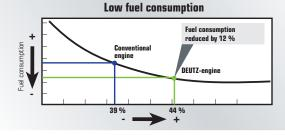
Ontimum fuel combustion thanks to four valves and 7-hole injection nozzles.

# P (hp) P (hp)





Every litre of bio-diesel saves hard cash.
At a fuel consumption rate of 30,000 l/year
and an average price saving of 15 ct/l, the
overall saving over five years would be
22.000 Euro.



### Powerful, economic and environmentally friendly

Many can construct engines. But the real task is to build strong and efficient engines which comply with the effective emission standards and still set their own trend. The DEUTZ engine philosophy comes down to power, economy and environmentally friendliness.

### We develop for agriculture

DEUTZ-FAHR uses a whole host of intelligent technologies for this, aimed at increasing performance, lowering fuel consumption and reducing harmful emissions. This bio diesel initiative is only one of several forward-looking projects.

Particularly, the changing applications in agriculture require extraordinary know-how and longtime experience in engine construction. But there is one thing all those applications have in common: power has to be available when it's needed.

And the consumption has to be reduced at the same time. Although this sounds paradoxical, the engineers at DEUTZ-FAHR have managed to achieve it with the innovative DPC (DEUTZ-FAHR Power Control). By combining the electronic engine control (EMC) and the DEUTZ Common-Rail-Technology, a complex but very efficient engine control system has been developed.

### Powerful, strong, efficient

The 6 cylinder high-tech DEUTZ turbo diesel engines in the Agrotron M come with innovative DEUTZ Common-Rail Technology (DCR) as standard. And thanks to the DPC the engines deliver constant power, high overpower and maximum torque. The driver can therefore relax while working with minimal gearshift changes because the engine offers sufficient reserves of power, good elasticity values and reduced fuel consumption at all times.

At the top speed of 50 km/h the engine only reaches a speed of 2,100 rpm and at 40 km/h it is just 1,680 rpm. That saves fuel and protects the driver's ears.

### TAKING THE BURDEN OUT OF SHIFTING.



In the Agrotron we use the reliable and track-proven ZF 7200 series transmission. The fully synchronised transmission comprises three main components: 4-stage Powershift, 6-stage main transmission with wet multi-plate clutch and 4-speed creeper gear group.

Due to the position of the large-dimensioned wet multi-plate clutch, between the main and Powershift transmission, wear on the clutch and the effort needed for gear shifting are both considerably reduced. This results in smooth and fluid shifting with maximum clutch reliability. The clutch can either be controlled using

the pedal or a knob on the gearshift lever. Voith hydrodamp vibration absorbers enhance smooth starting and reduce the load peaks when the Powershift stages are actuated.

### **Graduation and speeds**

With 40 forward/reverse speeds the transmission has very close ratios to suit all practical requirements. The possible speed range – depending on the type and tyres – is from 390m/h to 50km/h. In the working range alone from 4-15km/h the transmission has 10 speeds. The top standard speed is 50km/h and can be reduced if required with the electronic

engine control EMC to a top speed of 40km/h. The engine speed reduction at 40 km/h reduces fuel consumption and engine noise considerably. The driver can make full use of the tractor for ploughing, in second gear for example, solely by utilising the 4 Powershift stages, together with the full engine performance and constant power characteristics enabling speeds of 4.5 to 10km/h to be achieved without having to change gear. With the Powershift the respective working speeds are increased by approximately 20 percent or lowered by approximately 17 percent. Third gear, for example, covers a range of 9 to 16km/h for fast tilling, again without interrupting

- ZF 7200 series transmission: Simple and reliable transmission design
- Easy shifting
- Pulling off, stopping and changing direction without the clutch pedal
- Comfort clutch fitted as standard
- Speed matching for automatic adjustment of the powershift settings on all models
- Transmission ratios perfectly matched with the engine performance therefore no unnecessary additional Powershift stages
- Fast, clear information for the driver with integrated diagnostics
- No momentary loss of drive as you change through the Powershift range.

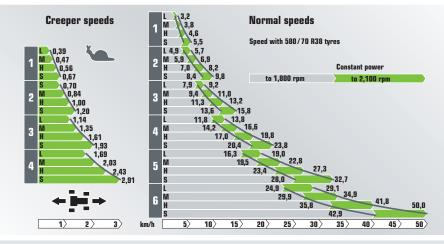




Changing the direction of travel without actuating the clutch: the standard Powershuttle .



Everything in view: The central display of the Powershift stages in the A-strut.



Economical in each speed: Additional Powershift stages are unnecessary due to the perfect coordination of engine and transmission. The driver can drive without constant shifting and still save fuel.

the power flow.

### **Powershift**

The Powershift allows all four gears to be selected electro-hydraulically at the touch of a button on the armrest or on the PowerCom S control lever without pressing the clutch. The Powershift settings automatically adjust to the speed when the gear is changed (SpeedMatching).

### Shuttle transmission

With the shuttle transmission it is possible to pull off from a stationary position or change the direction of travel (reverse/forwards) without actuating the clutch.

The Powershuttle lever, with the positions forwards, neutral and reverse is located on the left within easy reach below the steering wheel. The engaged speed and Powershift stage are retained when the direction is changed. The Powershuttle is of particular advantage when working on the headland or with the front loader, as the driver's right hand is free to operate other function controls.

### **FULL HYDRAULIC POWER.**



You can never have enough hydraulic power. With this in mind the Agrotron M is fitted as standard with closed center loading sensing hydraulic system which satisfies the very highest demands with a delivery rate of 120 l/min and a system pressure of 200 bar.

### Load-Sensing hydraulic system

A pressure and volume-controlled loadsensing and hydraulic system is supplied as standard. The system runs with an axial piston variable displacement pump that is controlled by the respective implement. When the consumer draws off oil, the system pressure drops and only then does the variable displacement pump instantly provide more oil so that the pressure required by the consumers is maintained. The consumer with the highest pressure requirements determines the current system pressure. The delivery rate may be up to 1201/min; the removable oil volume is 40 litres.

### Smooth road travel

During fast road travel, vibrations and oscillations can occur in the hydraulic system caused by bouncing of the implement. These can have a considerable detrimental effect on driving safety and comfort. The Agrotron has, as standard

a vibration absorber, which automatically registers all vibration at speeds of more than 8 km/h, and compensates and reduces these by selective and fast counteraction by the powerlift.

### **Tremendous lifting power**

Large-dimension lift cylinders provide a tremendous lifting force of up to 9.2 t. Fast, sure and safe implement coupling and uncoupling is also possible by additionally actuating the powerlift buttons on the rear mudguard. The coupling of heavy implements is easier with Cat. II/II fast couplers.

- Very high efficiency
- On-demand oil supply
- Load sensing system reduces heat and load on the transmission and hydraulic components
- Very high flow rate of 1201/min removable oil volume of 40 l
- Four mechanical or electrical (ProfiLine)
  remote valves as standard
- The remote valves are integrated into the control management system
- Vibration damping and non-pressurized return as standard
- Direct connection of third-party devices
   (Power-Beyond) as an option
- Very high lifting force of 9,2 t
- Mechanical lower link stabilization in work; automatic lateral stabilization when raised






Up to six remote valves can be operated.



The rear controls on the ProfiLine versions can include controls for an additional remote valve to order.



To order the Agrotron M can be fitted with Power-Beyond connectors for the direct connection of third-party devices.



Clear layout: the hydraulic connections at the rear.

### **Electronic control**

All Agrotron M tractors are equipped with an electronic powerlift control (EHR) as a standard feature. Its functions and sensors are continuously monitored by an integrated diagnostic system. When the powerlift is activated, the system automatically runs a self-check with this diagnostic programme. The actuator of the EHR is integrated within easy reach in the armrest or the PowerComS control lever. The following functions are automatically monitored: draft and position control, mix control, free floating, fast penetration, slip control (with fitted radar sensor), vibration damping, transport locking, external

control switches, lifting height limitation, lowering speed control.

### Six additional remote valves to order

The Agrotron M is equipped as standard with four mechanical single and double-acting remote valves, each with four functions. They are controlled using cross levers (1+2) and single levers (3+4) and have four functions (lift, lower, neutral and float setting). The ProfiLine versions are fitted with up to six electrical remote valves. These are controlled either using the PowerComS control lever, the joystick or the scroll wheels in the side console.

### **Power-Beyond**

With the power beyond connection an uninterrupted flow of oil can be routed from the axial piston pump directly to a consumer. Implements, which have a separate load-sensing capable control unit, can be connected at this point. As a result devices such as a potato harvester, air-seeder or self-loading forage wagon can be directly supplied with oil from the axial piston pump, uninterrupted by other remote flow requirements.

### **ECONOMICAL: THE 4-STAGE PTO.**



The Agrotron is one of the few tractors in its class to have a four speed rear PTO as a standard feature: (540/540 E/1,000/1,000 E rpm) effectively covering a wide range of applications.

The PTO can be operated from the cab and also with pushbuttons on the rear mudguard. The electrohydraulic control

ensures modulated, low-wear PTO startup. When the rear powerlift is raised the PTO is automatically switched off. In the ProfiLine version the PTO is also automatically switched on when the hydraulic system is lowered. This prevents operation faults and reduces wear on the implements.

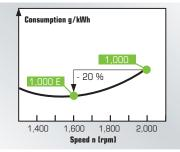
### Savings are standard – for all jobs

With the lower engine speeds the economy PTOs (540 E and 1,000 E) not only lower fuel consumption but also the strain on the engine and noise emission. This also has a positive effect on the driver and the environment. Perfectly matched to the transmission, the working range of the economy PTO is always

- Automatic deactivation when the rear powerlift is raised and automatic activation when it is lowered; switching points can be adjusted by the driver
- Standard rear PTO with four speeds, two of which are ECO PTO's with reduced engine speed
- Economy PTO's with lower engine speed
- Simple adaptation to different cardan shaft profiles
- Modulated start-up



### Specifications of the rear PTO -Agrotron M Clutch Multi-plate clutch, oil-immersed Actuation electrohydraulic In the cab from driver's seat Speed selection Output shaft 6 or 21 section profile 13/8" Speeds Corresponding engine speed (rpm) 540 2,005 540 E 1,608 1,000 1,995 1,000 E 1,600



With the economy PTO the Agrotron runs in the optimum consumption range of 1,600 rpm. The speed is lowered by 20% and the consumption by around 12%.



Safe operation: Speeds are selected from the cab.

within the lowest fuel consumption range and is — due to the DEUTZ engine characteristic curve — still at a very high power and torque level. The economy PTO therefore provides sufficient power for all but the heaviest assignments.

### Front PTO

The optional front 1,000 rpm PTO is driven directly by the engine and electrohydraulically activated at the touch of a button, working independently of the rear PTO. Due to the modulation of the wet multiplate clutch, implement start-up is always smooth and independent of the load.



Fast replacement: The screw-connection PTO stub.

## COMFORT FOR LONG WORKING DAYS.

### THE CAB AND SUSPENSION CONCEPT MAKE THE AGROTRON M UNIQUE.



### Front axle suspension

In the 50 km/h version the Agrotron has front axle suspension as a standard feature (40 km/h on request). Driving safety and comfort are considerably enhanced by the suspension. The front axle is a swing axle supported in a rocker arm and uses two hydraulic cylinders to give

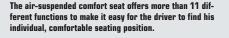
the suspension movement. Suspension is hydro-pneumatic. Two pressure shock-absorbing reservoirs are provided in the closed circuit. The swing and steering angles of the front axle are not affected by the suspension. Suspension and swing angle are independent of one another. Importantly the suspension is


progressive, i. e. its effect is heightened with an increase in speed.

- Improvement in driving safety and enhancement of driving comfort
- Reduces unhealthy vibration for the driver
- Reduction of the torsion and rolling motion and therefore less strain on the cab and drive train
- Automatic rapid reaction, high speed suspension adaptation to all the road, field or load conditions
- Shift of the tractor's centre of gravity towards the front
- Closed-circuit low-maintenance suspension system
- Non-wearing damping system

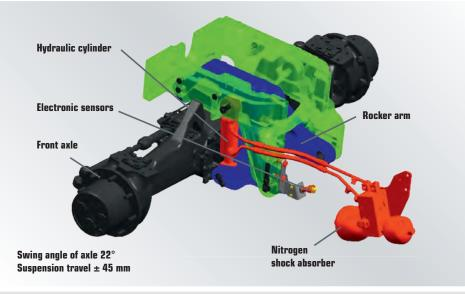








The finest travelling comfort — superb cab suspension.



Comfortable and safe: The Agrotron M has hydro-pneumatic front axle suspension.

### Mechanical cab suspension (std)


With the mechanical cab suspension the vibration stress for the driver is reduced by one third and the vibration and jolting which negatively affects the driver's health is also reduced.

### INVITING IN ALL RESPECTS.



- Extensive cabin glazing of 6,5m<sup>2</sup>; unique panoramic view of 320°
- The glass roof hatch permits an unobstructed view when working with front loaders
- Up to 13 working headlights at the front and rear for safe illumination of working areas
- Xenon headlights to order
- Overhanging cab roof for improved shade, effective drip protection when doors and windows are opened and less screen soiling
- Cable lead-in when rear windscreen is closed

- Air conditioning as standard feature
- Pressurised cab with two filters for dust and contaminants







A cab design that still sets standards: With a panoramic view of 320° and cab glazing of 6,5 m2 the spacious panoramic cab of the Agrotron is one of the largest available.

A total of 14 adjustable air nozzles ensure quick demisting and a pleasant atmosphere in the cab.

Relaxed and productive work requires room for movement and a clear arrangement of all operating elements. With the spacious panorama cab DEUTZ-FAHR has created a real trendsetter that, in addition to the unique all-round view, provides all creature-comforts, making work a real pleasure.

Simple and safe anti-slip, galvanised steps and wide-angle door opening range ensure safe mounting and dismounting. The interior exudes an atmosphere of comfort and a feeling of spaciousness that once more sets standards in tractor design. The orthopaedic, low-frequency seat and the optional pneumatic cab suspension are only two of the important design features of the modern cab.

### Lighting

The cab and entrance area are illuminated automatically when the door is opened so that the driver can enter and exit safely in the dark. The effective Agrotron lighting also enhances safety and confidence, increasing productivity with improved illumination for night work. A maximum of 15 main and work-

ing headlights on the front and rear illuminate an area of up to  $500 \, \text{m}^2$  around the tractor.

### Instructor's seat

The standard, folding instructor's seat is perfectly integrated into the cabentrance, a safety bar, handle and child lock in the door make this seat also extremely safe. An integrated compartment in the seat backrest provides room for documents.

### Noise silencing

With its low interior noise level the Agrotron is one of the quietest tractors in its class. This is achieved with basic design features such as engines with low noise emission and consistent exclusion of noise-emitting and noise-transferring components from the cab. An additional insulating wall between the engine compartment and the single-cell, full-body cab considerably improves noise insulation.

### Impressive air conditioning

The powerful 4-stage heating and ventilation fan of the Agrotron cab has a capacity of up to 580 m³/h and ensures a constant and pleasant working atmosphere in next to no time. Fresh air

is drawn in through filtered intake openings in the left and right-hand B-struts. Short, insulated air ducts distribute the air selectively through 14 adjustable nozzles. The Agrotron is equipped with an environmentally-friendly compact air conditioning system that guarantees fast temperature adjustment; you can switch over from fresh to circulating air and defrost the windows with dehumidified air. A slight overpressure in the cab also prevents the ingress of dust or contaminants. Tinted windows and roller blinds on the front and rear windscreens protect the driver from excessive exposure to the sun's rays. Additional shading is provided with an overhanging roof.

### EVERYTHING UNDER CONTROL AND IN FULL VIEW.

Operating the Agrotron could hardly be more straightforward. All the levers and switches have different designs in terms of form and color, their layout is logical and clearly categorized into function groups and frequency of use in a single operating console on the right-hand side.

### The multi-function armrest

All the main control elements for actuating the EHR, Powershift, saving the engine speed and the manual throttle are integrated in the right-hand armrest. The layout of the switches and controllers is based on their priority and they are easy to distinguish by means of their form and color. The armrest can be adjusted longitudinally to suit the individual needs of each driver and enhances the ease of use. An soft red downlight illuminates the control elements whilst the tractor is in use at night.

- 1 Electronic manual throttle
- 2 Engine speed is saved
- 3 Actuation of the powershift stages (forwards/backwards)
- 4 Lifting/lowering the rear lift, activating the EHR, stop and fast penetration
- 5 Front PTO shaft On/Off
- 6 Rear PTO shaft On/Off
- 7 Automatic PTO On/Off
- 8 Drive train management (ASM)
- 9 Front drive
- 10 Differential lock



- Ergonomically designed workplace for safe operation using perfectly clear control elements
- Control elements clustered to form function groups
- Powershuttle in easy reach to the left of the steering wheel
- Fast, individual adjustment to the driver's needs with adjustable steering wheel, driver's seat and multi-function armrest
- Fast identification of all operating functions due to the easily read display and a clear view of the instrument panel
- Air-conditioning system has switchover from fresh air to recirculated air as standard
- Low noise levels due to consistent sound insulation
- Low frequency seat air suspension with over 11 different functions and individual settings



### QUICK AND SIMPLE SERVICING.



- Long maintenance intervals
- Engine oil change every 500 hours
- Tool-free access to all important maintenance points
- Simple cooler cleaning

- Standard diagnosis feature
- Very low maintenance and operating costs, as tests in independent trade magazines have shown
- ➤ Tappet clearance check every 1,500 hours













### Fast daily maintenance

Daily maintenance is simple and completed in next to no time with the rearward opening angle of the engine cowling. Pneumatic springs keep the cowling in the open position. All important components and assemblies are easily accessible, without tools, for simple maintenance work. The engine oil level can be checked without opening the cowling. At the rear axle a large, easily visible sight glass indicates the transmission and hydraulic oil levels.

### Long maintenance intervals

The regular engine maintenance intervals are long — in fact uniquely long. The

engine oil only requires changing every 500 hours and the valve adjustment only needs checking every 1,500 hours of operation.

- **1 The engine air filter** is easily accessible. The air intake, situated in a low-dust area and the ejector dust separation feature, ensure that the maintenance intervals of the filter are very long.
- **2** The transmission and hydraulic oil **levels** levels are visible in a large sight glass. The indicator is easily visible.
- 3 All fuses and switching relays are

well protected in the cab and are easily accessible in the right-hand rear fender panel.

- **4 The compact cooler system** is simply and easily opened up in three steps for cleaning.
- **5 Both cab air filters** are located at easily accessible positions in the B struts. The filters can be cleaned and replaced without tools. Active carbon, aerosol filters are available upon request.
- **6** The oil filler and dipstick are easily accessible. Long maintenance intervals lower operating costs.

# AGROTRON M 600 • 620


Sype designation         500         628           Engine         Louid-cooled DEUTZ diesel engine         Type         TCD 2012 L06 2V         TCD 2012 L06 2V<	
Liquid-cooled DEUT2 diesel engine         Type         TCD 2012 L06 2V         TCD 2012 L06 2V           Cylinders / cubic capacity         No./cm²         6/6,057         6/6,057           Bore / Stroke         mm         101/126         101/126           Injection system         DCR (DEUTZ Common-Rail) with 1,600 bar injection pressure and 7-hole-injection pressure and 7-hole-inj	
Cylinders/oubic capacity         No./cm²         6/6,057         6/6,057           Bore/stroke         mm         1011/126         1011/126           Injection system         DCR (DEUTZ Common-Rail) with 1,6000 bar injection pressure and 7-hole-injectors           Homologated power (2000/25 EC)         hp         132         163           Power Boost         hp         9         3           Rated engine speed         npm         1599         659           Constant torque range         npm         1600-1100         1,700-1,100           Power at maximum torque         NW/PS         88/120         110/148           Constant power range         npm         1,700-2100         1,800-2,100           Air intake         0         1,700-2100         1,800-2,100           Air capacity         i         270         1           Engine oil fil deta/changing intervals*         i         14/500 hor annually         1           Cb         Integrated, sound-proofed safety cab         Noise level         dB (A)         70           Multifuctionsamblene         standard         standard         Air canditioning         standard Profiline version           Noise level         dB (A)         5         12         1	
Bore / stroke         mm         101/126         101/126           Injection system         DCR (DEUTZ Common-Rail) with 1,600 bar injection pressure and 7-hole-injectors           Homologated power (2000/25 EC)         hp         132         163           Power Boost         hp         9         3           Rated engine speed         rpm         599         659           Maximum torque         Nm         599         659           Constent torque range         rpm         1600-1100         1,700-1,100           Power at maximum torque         RW/PS         88/120         110/149           Constant power range         rpm         1,700-2100         1,800-2,100           Air intake         0         0         1,800-2,100           Air intake         0         14/500 h or annually           Engine oil fill data/changing intervals*         1         270           Engine oil fill data/changing intervals*         Bittegrated, sound-proofed safety cab           Noise level         dB (A)         70           Multifunktionsamlehne         3         3           Air conditioning         5         5         5           PowerComS armest         5         5         5         5	
Injection system         DCR (DEUTZ Common-Raill with 1,600 bar injection pressure and 7-hole-injectors           Homologated power (2000/25 EC)         hp         132         163           Power Boost         hp         9         3           Rated engine speed         rpm         599         659           Maximum torque         Nm         599         659           Constant torque range         rpm         1600-1100         1,700-1,100           Power at maximum torque         kW/PS         88/20         110/149           Constant power range         rpm         1,700-2100         1,800-2,100           Air intake         0         1,700-2100         1,800-2,100           Air intake         0         14/500 h or the A-strut, left hand           Tank capacity         I         2           Engine oil fill data/changing intervals*         I         2           Cab         Integrated, sound-profed safety cab         Noise level         dB (A)         70           Multifunktionsamlehne         BB (A)         70         4           Air conditioning         Standard Profiline version         4           Automatic steering guidance         Standard Profiline version         4           Automatic steering g	
Homologated power (2000/25 EC)         hp         132         163           Power Boost         hp         9         3           Rated engine speed         rpm         2,100           Maximum torque         Nm         599         659           Constant torque range         rpm         1600-1100         1,700-1100           Power at maximum torque         kW/PS         88/220         110/149           Constant power range         rpm         1,700-2100         1,800-2,100           Air intake         on the A-strut, left hand         1           Tank capacity         I         270           Engine oil fill data/changing intervals*         I         270           Cab         Integrated, sound-proofed safety cab           Noise level         dB (A)         70           Multifunktionsamlehne         standard         standard           Air conditioning         Standard Profiline version           PowerComS armrest         Standard Profiline version           itMonitor operating terminal         Option with Profiline version           Automatic steering guidance         Rechanical (standard) / pneumatic (Profiline)           Eats suspension mechanical or pneumatic         Mechanical (standard) / pneumatic (Profiline)	
Power Boost         hp         9         3           Rated engine speed         rpm         2,100           Maximum torque         Nm         598         659           Constant torque range         rpm         1600-1100         1,700-1,100           Power at maximum torque         kW/PS         88/120         110/149           Constant power range         rpm         1,700-2100         1,800-2,100           Air intake         on the A-st-ut. left hand         1,800-2,100           Finit capacity         i         270           Engine oil fill data/changing intervals*         14/500 to ranually           Cab         Integrated, sound-profed safety cab           Noise level         dB (A)         70           Multifunktionsamlehne         standard         standard           Air conditioning         Standard Profiline version           Monitor operating terminal         Standard Option with Profiline version           Monitor operating guidance         no request Agrosky with an accuracy of ±2 cm           Cab suspension mechanical or pneumatic         Mechanical (standard) / pneumatic (Profiline)           Betrical system           Voltage         V/A         14/150         14/200           Starter	
Rated engine speed         rpm         2,100           Maximum torque         Nm         599         659           Constant torque renge         rpm         1600-1100         1,700-1,100           Power at maximum torque         kW/PS         88/120         110/149           Constant power range         rpm         1,700-2100         11,800-2,100           Air intake         0 nt the A-strut, left hand         270           Tank capacity         1         270           Engine oil fill data/changing intervals*         14/500 h or annually           Cab           Noise level         dB (A)         70           Multifunktionsamlehne         standard           Air conditioning         standard Profiline version           Monitor operating terminal         Standard Profiline version           Mutomatic steering guidance         on request Agrosky with an accuracy of ±2 cm           Cab suspension mechanical or pneumatic         Mechanical (standard) / pneumatic (Profiline)           Betrief system         Voltage         V         12           Three-phase alternator         W/A         14/150         14/200           Starter         V/KW	
Maximum torque         Nm         599         659           Constant torque range         rpm         1600-1100         1,700-1,100           Power at maximum torque         kW/PS         88/120         110/149           Constant power range         rpm         1,700-2100         1,800-2,100           Air intake         on the A-strut, left hand           Tank capacity         I         270           Engine oil fill data/changing intervals*         14/500 h or annually           Cab           Cab         Integrated, sound-proofed safety cab           Noise level         dB (A)         70           Multifunktionsarmlehne         standard           Air conditioning         standard           PowerComS armrest         Standard Profitine version           iMonitor operating terminal         Option with Profitine version           Automatic steering guidance         on request Agrosky with an accuracy of ± 2 cm           Cab suspension mechanical or pneumatic         Mechanical (standard) / pneumatic (Profiline)           Electrical system         V         12           Three-phase alternator         W/A         14/150         14/200           Starter         V/KW         14/150         14/200	
Constant torque range         rpm         1600-1100         1,700-1,100           Power at maximum torque         kW/PS         88/120         110/149           Constant power range         rpm         1,700-2100         1,800-2,100           Air intake         0n the A-strut, left hand           Tank capacity         1         270           Engine oil fill data/changing intervals*         14/500 h or annually           Cab           Cab         Integrated, sound-proofed safety cab           Noise level         dB (A)         70           Multifunktionsammlehne         standard           Air conditioning         standard           PowerComS armrest         Standard Profiline version           Monitor operating terminal         Option with Profiline version           Automatic steering guidance         on request Agrosky with an accuracy of ±2 cm           Cab suspension mechanical or pneumatic         Mechanical (standard) / pneumatic (Profiline)           Electrical system           Voltage         V         12           Three-phase alternator         V/KW         14/150         14/200           Starter         V/KW         12/4	
Power at maximum torque         kW/PS         88/120         110/149           Constant power range         rpm         1,700-2100         1,800-2,100           Air intake         on the A-strut, left hand           Tank capacity         I         270           Engine oil fill data/changing intervals*         14/500 h or annually           Cab           Noise level         dB (A)         70           Multifunktionsarmlehne         standard           Air conditioning         standard           PowerComS armrest         Standard Profiline version           iMonitor operating terminal         Option with Profiline version           Automatic steering guidance         on request Agrosky with an accuracy of ±2 cm           Cab suspension mechanical or pneumatic         Mechanical (standard) / pneumatic (Profiline)           Electrical system         V           Voltage         V           Three-phase alternator         W/A         14/150         14/200           Starter         V/kW         12/4	
Constant power range         rpm         1,700-2100         1,800-2,100           Air intake         on the A-strut, left hand           Tank capacity         I         270           Engine oil fill data/changing intervals®         14/500 h or annually           Cab           Cab         Integrated, sound-proofed safety cab           Noise level         dB (A)         70           Multifunktionsamlehne         standard           Air conditioning         standard           PowerComS armrest         Standard ProfiLine version           iMonitor operating terminal         Option with ProfiLine version           Automatic steering guidence         on request Agrosky with an accuracy of ±2 cm           Cab suspension mechanical or pneumatic         Mechanical (standard) / pneumatic (Profiline)           Electrical system         V           Voltage         V           Three-phase alternator         W/A         14/150         14/200           Starter         V/kW         14/150         14/200	
Air intake         on the A-strut, left hand           Tank capacity         I         270           Engine oil fill data/changing intervals*         14/500 h or annually           Cab         Integrated, sound-proofed safety cab           Noise level         dB (A)         70           Multifunktionsammlehne         standard           Air conditioning         standard           PowerComS ammest         Standard Profiline version           iMonitor operating terminal         Option with Profiline version           Automatic steering guidance         on request Agrosky with an accuracy of ±2 cm           Cab suspension mechanical or pneumatic         Mechanical (standard) / pneumatic (Profiline)           Electrical system         Voltage         V         12           Three-phase alternator         W/A         14/150         14/200           Starter         V/kW         12/4	
Tank capacity         I         270           Engine oil fill data/changing intervals*         14/500 h or annually           Cab         Untegrated, sound-proofed safety cab           Noise level         dB (A)         70           Multifunktionsarmlehne         standard           Air conditioning         standard           PowerComS armrest         Standard Profiline version           iMonitor operating terminal         Option with Profiline version           Automatic steering guidance         on request Agrosky with an accuracy of ±2 cm           Cab suspension mechanical or pneumatic         Mechanical (standard) / pneumatic (Profiline)           Electrical system         Voltage         V         12           Three-phase alternator         W/A         14/150         14/200           Starter         V/kW         12/4	
Engine oil fill data/changing intervals*  Cab  Cab  Cab  Integrated, sound-proofed safety cab  Noise level dB (A)  Air conditioning  PowerComS armrest  Standard  Autornatic steering guidance  Cab suspension mechanical or pneumatic  Electrical system  Voltage  V MA  Starter  V/kW  12/4	
Cab       Cab     Integrated, sound-proofed safety cab       Noise level     dB (A)     70       Multifunktionsarmlehne     standard       Air conditioning     standard       PowerComS armrest     Standard ProfiLine version       IMonitor operating terminal     Option with ProfiLine version       Automatic steering guidance     on request Agrosky with an accuracy of ± 2 cm       Cab suspension mechanical or pneumatic     Mechanical (standard) / pneumatic (Profiline)       Electrical system     V       Voltage     V     12       Three-phase alternator     W/A     14/150     14/200       Starter     V/kw     12/4	
Cab     Integrated, sound-proofed safety cab       Noise level     dB (A)     70       Multifunktionsamlehne     standard       Air conditioning     standard       PowerComS armrest     Standard ProfiLine version       iMonitor operating terminal     Option with ProfiLine version       Automatic steering guidance     on request Agrosky with an accuracy of ±2 cm       Cab suspension mechanical or pneumatic     Mechanical (standard) / pneumatic (Profiline)       Electrical system       Voltage     V     12       Three-phase alternator     W/A     14/150     14/200       Starter     V/kW     12/4	
Noise level dB (A) 70  Multifunktionsamlehne Standard  Air conditioning Standard  PowerComS armrest Standard ProfiLine version  iMonitor operating terminal Option with ProfiLine version  Automatic steering guidance on request Agrosky with an accuracy of ±2 cm  Cab suspension mechanical or pneumatic Profiline  Electrical system  Voltage V 12  Three-phase alternator W/A 14/150 14/200  Starter V/kW 12/4	
Multifunktionsamlehne standard Air conditioning standard PowerComS armrest Standard ProfiLine version iMonitor operating terminal Option with ProfiLine version Automatic steering guidance on request Agrosky with an accuracy of ±2 cm Cab suspension mechanical or pneumatic Cab suspension mechanical or pneumatic  Electrical system  Voltage V 12 Three-phase alternator W/A 14/150 14/200 Starter V/kW 12/4	
Air conditioning standard  PowerComS armrest Standard ProfiLine version  iMonitor operating terminal Option with ProfiLine version  Automatic steering guidance on request Agrosky with an accuracy of ±2 cm  Cab suspension mechanical or pneumatic Mechanical (standard) / pneumatic (Profiline)  Electrical system  Voltage V 12  Three-phase alternator W/A 14/150 12/4  Starter V/kW 12/4	
PowerComS armrest  Standard ProfiLine version  Monitor operating terminal  Automatic steering guidance  Cab suspension mechanical or pneumatic  Flectrical system  Voltage  Vo	
iMonitor operating terminal     Option with ProfiLine version       Automatic steering guidance     on request Agrosky with an accuracy of ±2 cm       Cab suspension mechanical or pneumatic     Mechanical (standard) / pneumatic (Profiline)       Electrical system     Voltage     V     12       Three-phase alternator     W/A     14/150     14/200       Starter     V/kW     12/4	
Automatic steering guidance on request Agrosky with an accuracy of ±2 cm  Cab suspension mechanical or pneumatic  Electrical system  Voltage V 12  Three-phase alternator W/A 14/150 12/4  Starter V/kW 12/4	
Cab suspension mechanical or pneumatic         Mechanical (standard) / pneumatic (Profiline)           Electrical system         Voltage         V         12           Three-phase alternator         W/A         14/150         14/200           Starter         V/kW         12/4	
Electrical system           Voltage         V         12           Three-phase alternator         W/A         14/150         14/200           Starter         V/kW         12/4	
Voltage         V         12           Three-phase alternator         W/A         14/150         14/200           Starter         V/kW         12/4	
Three-phase alternator         W/A         14/150         14/200           Starter         V/kW         12/4	
Starter         V/kW         12/4	
Battery V/A 12/180	
ISOBUS implements operation (DIN 11783) on request preliminary setup for terminal or via iMonitor	
Chassis, brakes, steering	
Front axle drive system Central drive	
Front axle suspension 50 km/h standard	
Front axle suspension 40 km/h on request	
Front axle control front/rear ASM Fully automatic control with speed, steering angle, individual wheel braking and slip (100% locking); ca	n be deactivated
Service brake front/rear Automatic activation of front drive 4-wheel braking	
Power brake unit standard	
Steering angle 52°	
Steering Load Sensing with separate pump (421/180 bar)	
Hydraulic system	
System Open centre and Closed centre load sensing	
Oil reservoir Shared with transmission	
Pump flow rate 1/min (bar) Open centre 83 (refer to spec). Load Sensing 120 (200)	
Available oil quantity I max. 40	
Front PTO - OPT	
Operation/Sense of rotation electro-hydraulical/right	
Speed at 1,960 rpm engine speed rpm 1,000	
Rear PTO	
Clutch Oil-immersed, modulating start-up	
Actuation electro-hydraulic shifting, Automatic function	
PTO stub bolted	
Profiles 13/6" PTO 6-spline shaft or 13/6" 21-spline	
Engine speed 540/1,000 u. 540E/1,000E 1,995 and 1,610 rpm	

on rear mudguard left (and right with wide mudguards)

Remote control

Type designation			600				6	20	
Transmission									
Туре				ZF - 7,200; 6-	speed range tra	nsmission; synd	chronized		
Powershift					4-speed pow	ershift			
Automatic Powershift				with	ProfiLine version	on - Standard			
Powershuttle reversing transmission		standard							
Max. speed	40/50 km/h	Adjustment with engine speed controller max. Speed 40 km standard. 50 km/h Profiline version							
No. of gears (with creeper gear)	F/R	24/24 standard (40/40 Profiline version)							
Vibration absorbers		Hydrodamp torsion damper							
Clutch		Multi-plate clutch, oil-immersed							
Powerlift									
AGROTRONIC-hD		Dr	aft control/pos	ition control/m	ix control/float	/diagnosis/vibr	ation damping/	slip control	
Category of 3-point hitch, rear		II/III; fast action couplings							
Lifting force rear	kg								
Remote control of rear powerlift				standa	ard on mudguar	d, left and right			
Front powerlift (upon request) — lifting force	kg	4,000							
Cat. 3-point hitch, front					II; fast action o	ouplings			
Hydraulic remote valves									
Quantity				4 sets	standard; 5 or	6 upon request	;		
Parallel operation		standard							
Functions		Double-acting with floating position, can be coupled under pressure							
Actuation		cross lever, 2 single lever							
Electr. actuation with ProfiLine		2 using button in PowerComV control lever, 2 using proportional joystick on ProfiLine							
Flow rate		4 control units mechanically adjustable/4 control units electrically adjustable on ProfiLine							
Throughflow time		2 control units electrically adjustable on ProfiLine							
*Speeds Agrotron M 600/615			Creepe	r speed			No	rmal	
		L	М	Н	S	L	М	Н	S
1		0.40	0.48	0.57	0.68	3.24	3.89	4.65	5.58
2		0.71	0.86	1.02	1.23	5.84	7.00	8.38	10.04
3		1.15	1.37	1.64	1.97	9.36	11.22	13.43	16.11
4		1.73	2.07	2.48	2.97	14.11	16.91	20.24	24.27
5		-	-	-	-	19.40	23.26	27.84	33.38
6		_	-	-	-	29.68	35.59	42.60	50.00
**Speeds Agrotron M 650									
		L	М	Н	S	L	М	Н	S
1		0.39	0.47	0.56	0.67	3.18	3.82	4.57	5.48
2		0.70	0.84	1.01	1.21	5.73	6.87	8.22	9.86
3		1.12	1.35	1.61	1.94	9.19	11.02	13.19	15.82
4		1.69	2.03	2.43	2.92	13.85	16.61	19.88	23.83
5		-	-	-	-	19.05	22.84	27.33	32.77
6		_	-	-	-	29.15	34.95	41.83	50.00
*Tyres 18.4 R 38; ** Tyres: 20.8-42. All speeds are	*Tyres 18.4 R 38; ** Tyres: 20.8-42. All speeds are identical both forwards and reverse.								

# TECHNICAL DATA AGROTRON M 600 • 620



Type designation	600	620		
Dimensions in mm				
a Wheel base	2,647	2,647		
<b>b</b> Length with lower link	4,587	4,587		
c Height above cab	3,054	3,054		
d Axle centre up to top edge of cab	2,149	2,149		
Width across tyres (max.)	2,540	2,540		
Ground clearance	520	520		
Weights in kg				
Total unladen weight	5,530	5,810		
Total perm. weight front axle	4,200	4,700		
Total perm. weight rear axle	6,500	7,100		
Total perm. weight 40 km/h	9,500	10,300		
Total perm. weight 50 km/h	8,500	9,000		
With front aula purpopaign, 1900 kg, and purpopaign, 195 kg, front population, 1900 kg, front DTO 1900 kg, budgedlie banks question, 1900 kg, front belief				

With front axle suspension: +200 kg; cab suspension +25 kg; front powerlift: +300 kg; front PTO +80 kg; hydraulic brake system +50 kg; front ballast carrier +330 kg

Tyres, wheels, track widths					
Normal wheel (ex works)	Track widths (mm)				
14,9R24	1,700 f	1,700 f			
16,9R38	1,600/1,700 r	1,600/1,700 r			
480/70R24	1,800 f	1,800 f			
520/70R38	1,800 r	1,800 r			
16,9R24	1,800 f	1,800 f			
18,4R38	1,800 r	1,800 r			
540/65R24	1,900 f	1,900 f			
600/65R38	1,850 r	1,850 r			

Type designation	600	620	
Tyres, wheels, track widths			
Normal wheel (ex works)	Track widths (mm)		
480/70R34 580/70R42			
540/65 R 28 650/65 R 38		1,900 f 1,850 r	
540/65 R 30 650/65 R 38			
540/65 R 34 650/65 R 42			
600/70 R 30 620/70 R 42			
600/70 R 30 650/65 R 42			
600/70 R 30 710/75 R 34			
600/70 R 30 710/70 R 38			
Permissible tyre combinations with plate wheels*			
230/95 R 32 230/95 R 48	Х	Х	
270/95 R 32 270/95 R 48	X	X	
230/95 R 36 270/95 R 48	Х	Х	
270/95 R 32 300/95 R 46	X	X	
270/95 R 38 300/90 R 50	-	-	
270/95 R 42 270/95 R 54	-		

<sup>\*</sup> Available standard tyre combinations are given on the current valid price lists. For exact specifications please consult your local Deutz-Fahr dealer.





**P** +61 (3) 8353 3600 **F** +61 (3) 8353 3699 **W** www.deutztractors.com.au 199 Australis Drive, Derrimut, Victoria 3030

