# WARMING TRENDS

DEALER CATALOG NOT FOR DISTRIBUTION. AUTHORIZED USE ONLY.

PATENTED www.warming-trends.com/patents



SUPERIOR DESIGN. SUPERIOR PERFORMANCE. SUPERIOR FIRE FEATURE SYSTEMS.



Competitor Burner with 180K BTUs

### DON'T SETTLE FOR **LESS**.

CFB180 CROSSFIRE<sup>®</sup> Brass Burner with 180K BTUs

The patented CROSS**FIRE**<sup>®</sup> Brass Burner is the most fuel-efficient burner in the industry, producing taller, brighter, and more natural flames all while consuming less fuel.

RELIABLE LEAD TIMES | MADE IN THE U.S.A. | 100% BRASS | LIFETIME WARRANTY

## TABLE OF

| REFERENCE GUIDE   | 6  |
|---|----|
| BURNERS   |    |
| Certified Burners                                       | 7  |
| Options for Circular and Square Openings                | 8  |
| Options for Rectangular Openings and Outdoor Fireplaces | 20 |
| READY-TO-FINISH KITS                                    | 36 |
| UNIVERSAL PAVER KITS                                    | 42 |
| PLATES, PANS, AND COVERS                                | 46 |
| IGNITIONS AND ELECTRONIC ACCESSORIES                    | 54 |
| PARTS, LOGS, AND MEDIA                                  | 60 |
| PROMOTIONAL ITEMS                                       | 66 |
| WARRANTY  | 68 |



### SIX STEPS TO FIRE

- Determine the BTU (gas) supply at your fire feature location.
- 2 Measure the interior dimensions of your fire feature and choose the corresponding plate/pan size.
- Select burner based on plate/pan size and fuel type (natural gas or liquid propane.)
- Choose the ignition system: match lit or a fully automatic ignition system.
- 6 Add optional electronic accessorie remote control options, dial timers and emergency stop buttons.
- Complete your fire feature with
   media: lava rock or fire glass, steel or ceramic logs.



- Plate/pan should be sized slightly smaller than the measurement of the opening to allow easier installation and removal for service.
- Manufacturer recommends a minimum 3" of clearance from all interior sides of enclosure to the nearest edge of burner to avoid damage to enclosure.
- For outdoor use only. Installation and service must be performed by a qualified installer, service agency, or gas supplier. Installation and use must follow all local codes.
- Modification of product will void any certification and warranty. (See page 68 for complete warranty information.)
- Follow all installation instructions and local codes. A copy of the Owner's Guide and Instruction Manual can be found on our website: www.Warming-Trends.com

The dealer catalog is intended only for the possession and use of the distribution partners of Warming Trends and contains confidential information not meant to be disclosed to others, including competitors. Sharing, duplicating or distributing the dealer catalog is prohibited to anyone other than Dealers, Distributors or others authorized in writing by Warming Trends. Our distribution partners may share prices or other information in the dealer catalog with customers as needed to enable individual sales.

Warming Trends maintains a Minimum Advertised Price (MAP) policy and it is strictly enforced with each of our selling partners.

For more information and resource materials, please visit our website. www.Warming-Trends.com

### PATENTED www.warming-trends.com/patents

warming-trends.com/patents

### QUICK REFERENCE GUIDE

If you have a standard-sized fire feature, the chart below may help determine which Warming Trends burner will be the best fit for you.

### BURNER MATCH FOR COMMON INTERIOR DIMENSIONS

for Circular or Square Fire Features

| INTERIOR DIMENSION | CIRCULAR   | SQUARE   |
|--------------------|------------|----------|
|                    | CFB60      | CFB60    |
| 4.01               | CFB84      | CFB84    |
| 18"                | CFBCTL120  | CFBST120 |
|                    | CFBO140    | CFBO140  |
|                    | CFB120     | CFB120   |
| 24"                | CFBCTXL120 | CFBO180  |
|                    | CFBO180    |          |
|                    | CFB180     | CFB180   |
| 30"                | CFB240     | CFB240   |
|                    | CFBCT240   | CFBST240 |
|                    | CFBO280    | CFBO280  |
|                    | CFB240     | CFB240   |
|                    | CFB290     | CFB290   |
| 36"                | CFBO280    | CFBO280  |
|                    | CFBO320    | CFBO320  |
|                    |            | CFBST400 |
|                    | CFB350     | CFB350   |
| 42"                | CFBCT440   | CFBST500 |
|                    | CFBO360    | CFBO360  |
| 48"                | CFB350     | CFB350   |
| 60"                | CFB450     | CFB450   |

### **TECH TIP**

Paver Kits are becoming more popular and Warming Trends offers kits - including burner, plate, flex line, and key valve kits - specifically designed to work with a variety of paver company block features. See page 42 for our Universal Paver Kit selection.

Plate should be sized slightly smaller than the measurement of the opening. This allows easier installation and removal for service.

### **CERTIFIED BURNER SYSTEMS UNITS**

Compliance with the following codes:

1. 2021, 2018, 2015, 2012, and 2009 International Fire Code® (IFC)

2. 2021, 2018, 2015, 2012, and 2009 International Fuel Gas Code® (IFGC)

3. 2018, 2015, 2012, and 2009 Uniform Mechanical Code® (UMC)\*

4. 2020, 2015, and 2010 Natural Gas and Propane Installation Code\*\*

\*Uniform Plumbing Code is a copyrighted publication of the International Association of Plumbing and Mechanical Officials

\*\*Copyrighted publication of Canadian Standard Association

Compliance with the following standards:

1. ANSI Z21.97/CSA 2.41-2017 Outdoor Decorative Gas Appliances Product: Outdoor Decorative Gas Fire Feature and Fireplaces

#### MATCH LIT

Model # CFB60 NG/LP as match lit Model # CFB120 NG/LP as match lit Model # CFB180 NG/LP as match lit Model # CFB240 NG/LP as match lit Model # CFB290 NG/LP as match lit Model # CFBL90 NG/LP as match lit Model # CFBL110 NG/LP as match lit Model # CFBL130 NG/LP as match lit Model # CFBL150 NG/LP as match lit Model # CFBL190 NG/LP as match lit Model # CFBL210 NG/LP as match lit Model # CFBL250 NG/LP as match lit Model # CFBL270 NG/LP as match lit Model # CFBL320 NG/LP as match lit Model # CFB60 2XL NG/LP as match lit Model # CFBH120 NG/LP as match lit Model # CFBH160 NG/LP as match lit Model # CFBH200 NG/LP as match lit Model # CFBH240 NG/LP as match lit Model # CFBH260 NG/LP as match lit Model # CFBH300 NG/LP as match lit Model # CFBH340 NG/LP as match lit Model # CFBH420 NG/LP as match lit Model # CFBT110 NG/LP as match lit Model # CFBT170 NG/LP as match lit Model # CFBT230 NG/LP as match lit Model # CFBT290 NG/LP as match lit Model # CFBT350 NG/LP as match lit Model # CFBT410 NG/LP as match lit Model # CFBT470 NG/LP as match lit Model # CFBO180 NG/LP as match lit Model # CFBO280 NG/LP as match lit Model # CFBO360 NG/LP as match lit Model # WTV40 NG/LP as match lit Model # WTV60 NG as match lit Model # WTV120 NG/LP as match lit Model # WTV180 NG/LP as match lit Model # WTVCT140 NG/LP as match lit Model # WTVES120 NG/LP as match lit Model # WTVES180 NG/LP as match lit Model # WTVOL110 NG/LP as match lit Model # WTVT230 NG/LP as match lit Model # WTV350 NG/LP as match lit

#### SPARK IGNITER OPERATED UNITS

Model # WTV40 NG/LP with PBIK Model # WTV60 NG with PBIK Model # CFB60 2XL NG/LP with PBIK Model # CFB60 NG/LP with PBIK Model # CFB120 NG/LP with PBIK Model # CFB180 NG/LP with PBIK Model # CFB290 NG/LP with PBIK Model # CFBH120 NG/LP with PBIK Model # CFBH160 NG/LP with PBIK Model # CFBH200 NG/LP with PBIK Model # CFBH240 NG/LP with PBIK Model # CFBH260 NG/LP with PBIK Model # CFBH300 NG/LP with PBIK Model # CFBH340 NG/LP with PBIK Model # CFBH420 NG/LP with PBIK Model # CFBL90 NG/LP with PBIK Model # CFBL110 NG/LP with PBIK Model # CFBL130 NG/LP with PBIK Model # CFBL150 NG/LP with PBIK Model # CEBI 170 NG/LP with PBIK

Model # CFBL180 NG/LP with PBIK Model # CFBL210 NG/LP with PBIK Model # CFBL250 NG/LP with PBIK Model # CFBL270 NG/LP with PBIK Model # CFBL320 NG/LP with PBIK Model # CFBO180 NG/LP with PBIK Model # CFBO280 NG/LP with PBIK Model # CFBO360 NG/LP with PBIK Model # CFBT110 NG/LP with PBIK Model # CFBT170 NG/LP with PBIK Model # CFBT230 NG/LP with PBIK Model # CFBT290 NG/LP with PBIK Model # CFBT350 NG/LP with PBIK Model # CFBT410 NG/LP with PBIK Model # CFBT470 NG/LP with PBIK Model # WTV120 NG/LP with PBIK Model # WTV180 NG/LP with PBIK Model # WTVCT140 NG/LP with PBIK Model # WTVES120 NG/LP with PBIK Model # WTVES180 NG/LP with PBIK Model # WTVOL110 NG/LP with PBIK Model # WTVT230 NG/LP with PBIK Model # WTVT350 NG/LP with PBIK

#### **3V BATTERY OPERATED UNITS**

Model # CFB60 NG/LP with 3VIK Model # CFB120 NG/LP with 3VIK Model # CFB240 NG/LP with 3VIK Model # CFBL90LP NG/LP with 3VIK Model # CFBL110LP NG/LP with 3VIK Model # CFBL130LP NG/LP with 3VIK Model # CFBL150LP NG/LP with 3VIK Model # CFBL190LP NG/LP with 3VIK Model # CFBL210LP NG/LP with 3VIK Model # CFBL250LP NG/LP with 3VIK Model # CFB60 2XL NG/LP with 3VIK Model # CFBH120LP NG/LP with 3VIK Model # CFBH160LP NG/LP with 3VIK Model # CFBH200LP NG/LP with 3VIK Model # CFBH240LP NG/LP with 3VIK Model # CFBH260LP NG/LP with 3VIK Model # CFBH300LP NG/LP with 3VIK Model # CFBH340LP NG/LP with 3VIK Model # CFBT110LP NG/LP with 3VIK Model # CFBT170LP NG/LP with 3VIK Model # CFBT230LP NG/LP with 3VIK Model # CFBT290LP NG/LP with 3VIK Model # CFBT350LP NG/LP with 3VIK Model # CFBT410LP NG/LP with 3VIK Model # CFBT470LP NG/LP with 3VIK Model # CFBO180 NG/LP with 3VIK Model # CFBO280 NG/LP with 3VIK Model # CFBO360 NG/LP with 3VIK Model # WTV60 NG with 3VIK Model # WTV120 NG/LP with 3VIK Model # WTV180 NG/LP with 3VIK



ICC-ES Report PMG-1213

### 24 VOLT STANDARD ELECTRONIC IGNITION SYSTEMS - Standard Capacity

Model # CFB60 NG/LP with 24VIKSC Model # CFB120 NG/LP with 24VIKSC Model # CFB180 NG/LP with 24VIKSC Model # CFB240 NG/LP with 24VIKSC Model # CFBL90 NG/LP with 24VIKSC Model # CFBL110 NG/LP with 24VIKSC Model # CFBL130 NG/LP with 24VIKSC Model # CFBL150 NG/LP with 24VIKSC Model # CFBL190 NG/LP with 24VIKSC Model # CFB60 2XL NG/LP with 24VIKSC Model # CFBH120 NG/LP with 24VIKSC Model # CFBH160 NG/LP with 24VIKSC Model # CFBH200 NG/LP with 24VIKSC Model # CFBT110 NG/LP with 24VIKSC Model # CFBT170 NG/LP with 24VIKSC Model # CFBO180 NG/LP with 24VIKSC Model # CFBO280 NG/LP with 24VIKSC Model # WTV60 NG with 24VIKSC Model # WTV120 NG/LP with 24VIKSC Model # WTV180 NG/LP with 24VIKSC

#### 24 VOLT STANDARD ELECTRONIC IGNITION SYSTEMS - High Capacity

Model # CFB240 NG/LP with 24VIKHC Model # CFB290 NG/LP with 24VIKHC Model # CFB300 NG/LP with 24VIKHC Model # CFBL210 NG/LP with 24VIKHC Model # CFBL250 NG/LP with 24VIKHC Model # CFBL270 NG/LP with 24VIKHC Model # CFBL320 NG/LP with 24VIKHC Model # CFBH240 NG/LP with 24VIKHC Model # CFBH260 NG/LP with 24VIKHC Model # CFBH300 NG/LP with 24VIKHC Model # CFBH340 NG/LP with 24VIKHC Model # CFBH420 NG/LP with 24VIKHC Model # CFBT230 NG/LP with 24VIKHC Model # CFBT290 NG/LP with 24VIKHC Model # CFBT350 NG/LP with 24VIKHC Model # CFBT410 NG/LP with 24VIKHC Model # CFBT470 NG/LP with 24VIKHC Model # CFBO180 NG/LP with 24VIKHC Model # CFBO280 NG/LP with 24VIKHC Model # CFBO360 NG/LP with 24VIKHC Model # WTV60 NG with 24VIKHC Model # WTV120 NG/LP with 24VIKHC Model # WTV180 NG/LP with 24VIKHC

#### 24 VOLT PREMIUM ELECTRONIC IGNITION SYSTEMS - Standard Capacity

Model # CFB60 NG/LP with P24VIKSC Model # CEB120 NG/LP with P24VIKSC Model # CFB180 NG/LP with P24VIKSC Model #CFB240 NG/LP with P24VIKSC Model # CFB290 NG/LP with P24VIKSC Model # CFBL90 NG/LP with P24VIKSC Model # CFBL110 NG/LP with P24VIKSC Model # CFBL130 NG/LP with P24VIKSC Model # CFBL150 NG/LP with P24VIKSC Model # CFBL190 NG/LP with P24VIKSC Model # CFBL210 NG/LP with P24VIKSC Model # CFBL250 NG/LP with P24VIKSC Model # CFBL270 NG/LP with P24VIKSC Model # CFB60 2XL NG/LP with P24VIKSC Model # CFBH120 NG/LP with P24VIKSC Model # CFBH160 NG/LP with P24VIKSC Model # CFBH200 NG/LP with P24VIKSC Model # CFBH240 NG/LP with P24VIKSC Model # CFBH260 NG/LP with P24VIKSC Model # CFBT110 NG/LP with P24VIKSC Model # CFBT170 NG/LP with P24VIKSC Model # CFBT230 NG/LP with P24VIKSC Model # CFBT290 NG/LP with P24VIKSC Model #CFBO180 NG/LP with P24VIKSC Model #CFBO280 NG/LP with P24VIKSC Model # WTV60 NG with P24VIKSC Model # WTV120 NG/LP with P24VIKSC Model # WTV180 NG/LP with P24VIKSC

### 24 VOLT PREMIUM ELECTRONIC

IGNITION SYSTEMS - High Capacity Model # CFB300 NG/LP with P24VIKHC Model # CFBL320 NG/LP with P24VIKHC Model # CFBH300 NG/LP with P24VIKHC Model # CFBH340 NG/LP with P24VIKHC Model # CFBT350 NG/LP with P24VIKHC Model # CFBT410 NG/LP with P24VIKHC Model # CFBT470 NG/LP with P24VIKHC Model # CFBC360 NG/LP with P24VIKHC

High Capacity (HC) ignitions may be substituted for Standard Capacity (SC) ignitions. V1.R3


### OPTIONS FOR CIRCULAR AND SQUARE OPENINGS

Designed for standard-sized circular or square fire features, these CROSS**FIRE**<sup>®</sup> Brass Burners range from 60K to 500K BTUs.

When deciding which burner is best for your project, remember to consult the guide on page 6 for information about size compatibility.

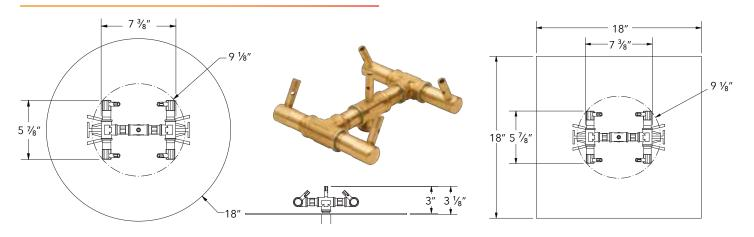
Need a different size, custom shape, or have BTU questions?

Whatever your question, our team is happy to help. Call our Flame Specialists at (303) 346-2224.



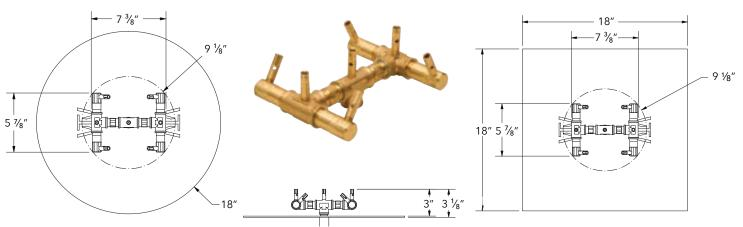
### CIRCULAR AND SQUARE OPENINGS

### ORIGINAL CFB60 - Fits 18" plate or larger



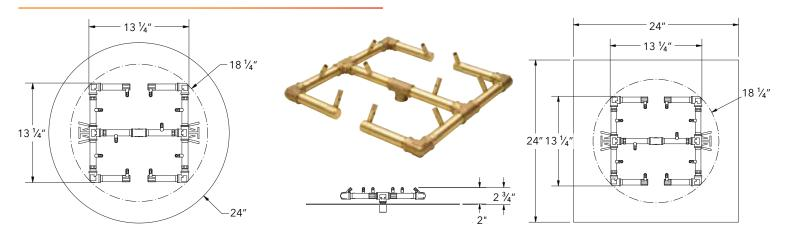
| SKU (NG | OR LP)                                 | DESCRIPTION   | SHIP WEIGHT          | SHIP DIMENSIONS |
|---------|--|---|----------------------|-----------------|
| CFB60NG | CFB60LP                                | 60K BTU Original Brass Burner                           | 4 lbs                | 11" x 11" x 5"  |
| Recomme | nded parts - Plate: ALPL18C (circle) c | or ALPL18S (square) • ¾" Flex Line Kit • O <sub>l</sub> | otional 4x Support C | ollars          |
| CIRCLE  | CFB60NGALPL18C<br>CFB60LPALPL18C       | with 18" Circular Plate                                 | 10 lbs               | 19" x 19" x 7"  |
| CIRCLE  | CFB60NGALPL18CFK1<br>CFB60LPALPL18CFK1 | with 18" Circular Plate + ¾" Flex Line Kit              | 13 lbs               | 19" x 19" x 7"  |
| SQUARE  | CFB60NGALPL18S<br>CFB60LPALPL18S       | with 18" Square Plate                                   | 11 lbs               | 21" x 21" x 7"  |
| SQUARE  | CFB60NGALPL18SFK1<br>CFB60LPALPL18SFK1 | with 18" Square Plate + ¾" Flex Line Kit                | 14 lbs               | 21" x 21" x 7"  |

### ORIGINAL CFB84 - Fits 18" plate or larger



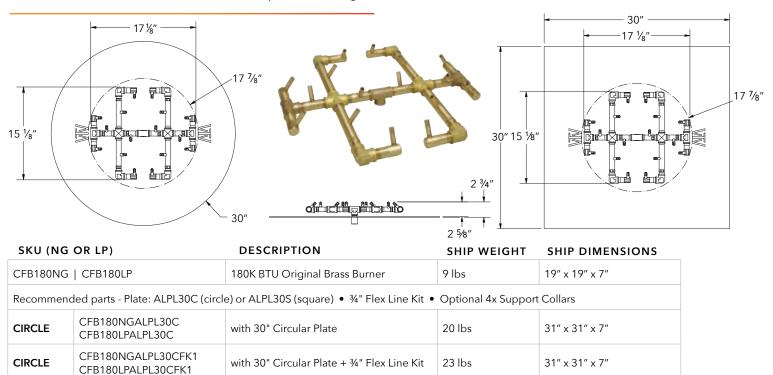
| SKU (NG | GOR LP)                                | DESCRIPTION                                | SHIP WEIGHT           | SHIP DIMENSIONS |
|---------|--|--|-----------------------|-----------------|
| CFB84NG | CFB84LP                                | 84K BTU Original Brass Burner              | 4 lbs                 | 11" x 11" x 5"  |
| Recomme | nded parts - Plate: ALPL18C (circle) o | r ALPL18S (square) • ¾" Flex Line Kit • Op | tional 4x Support Col | ars             |
| CIRCLE  | CFB84NGALPL18C<br>CFB84LPALPL18C       | with 18" Circular Plate                    | 10 lbs                | 19" x 19" x 7"  |
| CIRCLE  | CFB84NGALPL18CFK1<br>CFB84LPALPL18CFK1 | with 18" Circular Plate + ¾" Flex Line Kit | 13 lbs                | 19" x 19" x 7"  |
| SQUARE  | CFB84NGALPL18S<br>CFB84LPALPL18S       | with 18" Square Plate                      | 11 lbs                | 21" x 21" x 7"  |
| SQUARE  | CFB84NGALPL18SFK1<br>CFB84LPALPL18SFK1 | with 18" Square Plate + ¾" Flex Line Kit   | 14 lbs                | 21" x 21" x 7"  |

### ORIGINAL CFB120 - Fits 24" plate or larger



| SKU (NO  | GOR LP)                                  | DESCRIPTION                                | SHIP WEIGHT          | SHIP DIMENSIONS |
|----------|--|--|----------------------|-----------------|
| CFB120NC | G   CFB120LP                             | 120K BTU Original Brass Burner             | 8 lbs                | 15" x 15" x 5"  |
| Recommer | nded parts - Plate: ALPL24C (circle) or  | ALPL24S (square) • ¾" Flex Line Kit • Op   | otional 4x Support C | ollars          |
| CIRCLE   | CFB120NGALPL24C<br>CFB120LPALPL24C       | with 24" Circular Plate                    | 16 lbs               | 25" x 25" x 7"  |
| CIRCLE   | CFB120NGALPL24CFK1<br>CFB120LPALPL24CFK1 | with 24" Circular Plate + ¾" Flex Line Kit | 19 lbs               | 25" x 25" x 7"  |
| SQUARE   | CFB120NGALPL24S<br>CFB120LPALPL24S       | with 24" Square Plate                      | 18 lbs               | 27" x 27" x 7"  |

### ORIGINAL CFB180 - Fits 30" plate or larger



with 30" Square Plate

with 30" Square Plate + 3/4" Flex Line Kit

23 lbs

26 lbs

33" x 33" x 9"

33" x 33" x 9"

SQUARE

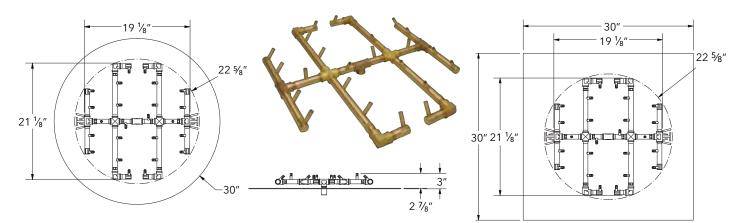
SQUARE

CFB180NGALPL30S

CFB180LPALPL30S CFB180NGALPL30SFK1

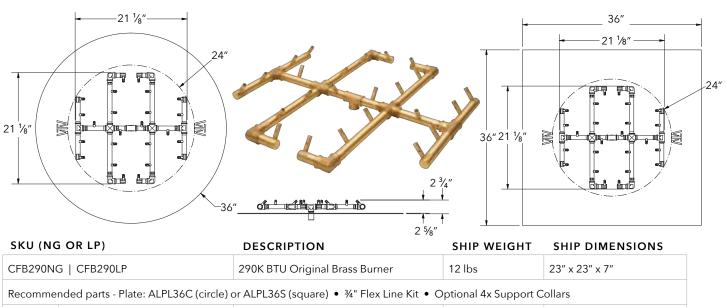
CFB180LPALPL30SFK1

### ORIGINAL CFB240 - Fits 30" plate or larger



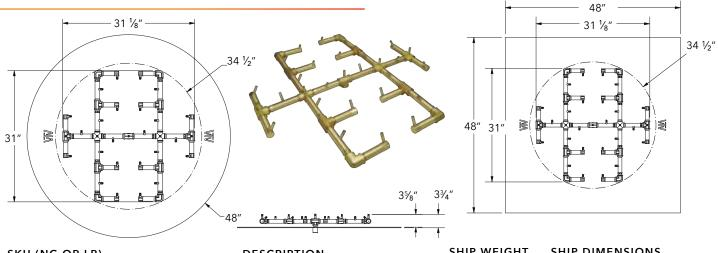
| SKU (NG | i OR LP)                                 | DESCRIPTION                                | SHIP WEIGHT          | SHIP DIMENSIONS |
|---------|--|--|----------------------|-----------------|
| CFB240N | G   CFB240LP                             | 240K BTU Original Brass Burner             | 12 lbs               | 23" x 23" x 7"  |
| Recomme | nded parts - Plate: ALPL30C (circle)     | or ALPL30S (square) • ¾" Flex Line Kit • C | ptional 4x Support C | Collars         |
| CIRCLE  | CFB240NGALPL30C<br>CFB240LPALPL30C       | with 30" Circular Plate                    | 28 lbs               | 31" x 31" x 7"  |
| CIRCLE  | CFB240NGALPL30CFK1<br>CFB240LPALPL30CFK1 | with 30" Circular Plate + ¾" Flex Line Kit | 31 lbs               | 31" x 31" x 7"  |
| SQUARE  | CFB240NGALPL30S<br>CFB240LPALPL30S       | with 30" Square Plate                      | 26 lbs               | 33" x 33" x 9"  |
| SQUARE  | CFB240NGALPL30SFK1<br>CFB240LPALPL30SFK1 | with 30" Square Plate + ¾" Flex Line Kit   | 29 lbs               | 33" x 33" x 9"  |

### ORIGINAL CFB290 - Fits 36" plate or larger



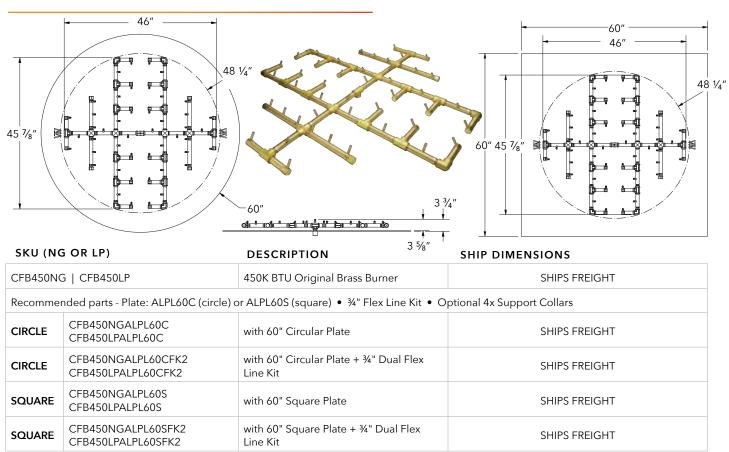
| Recommended parts - hate. All ESOC (circle) of All ESOS (square) - 74 They line Ric - Optional 4x Support Conars |  |  |        |                |
|--|--|--|--------|----------------|
| CIRCLE   | CFB290NGALPL36C<br>CFB290LPALPL36C       | with 36" Circular Plate                            | 28 lbs | 37" x 37" x 7" |
| CIRCLE   | CFB290NGALPL36CFK2<br>CFB290LPALPL36CFK2 | with 36" Circular Plate + ¾" Dual Flex<br>Line Kit | 35 lbs | 37" x 37" x 7" |
| SQUARE   | CFB290NGALPL36S<br>CFB290LPALPL36S       | with 36" Square Plate                              | 31 lbs | 39" x 39" x 7" |
| SQUARE   | CFB290NGALPL36SFK2<br>CFB290LPALPL36SFK2 | with 36" Square Plate + ¾" Dual Flex<br>Line Kit   | 38 lbs | 39" x 39" x 7" |

### ORIGINAL CFB350 - Fits 48" plate or larger

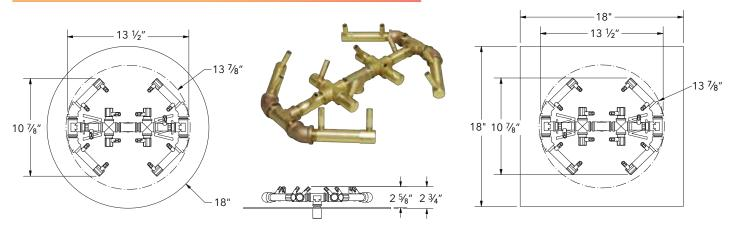


| SKU (NO  | G OR LP)                                 | DESCRIPTION  | SHIP WEIGHT          | SHIP DIMENSIONS |
|----------|--|--|----------------------|-----------------|
| CFB350NC | G   CFB350LP                             | 350K BTU Original Brass Burner                     | 23 lbs               | 33" x 33" x 9"  |
| Recomme  | nded parts - Plate: ALPL48C (circle) (   | or ALPL48S (square) • ¾" Flex Line Kit • O         | ptional 4x Support C | ollars          |
| CIRCLE   | CFB350NGALPL48C<br>CFB350LPALPL48C       | with 48" Circular Plate                            | SHIPS FREIGHT        |                 |
| CIRCLE   | CFB350NGALPL48CFK2<br>CFB350LPALPL48CFK2 | with 48" Circular Plate + ¾" Dual Flex<br>Line Kit | SHIPS FREIGHT        |                 |
| SQUARE   | CFB350NGALPL48S<br>CFB350LPALPL48S       | with 48" Square Plate                              | SHIPS FREIGHT        |                 |
| SQUARE   | CFB350NGALPL48SFK2<br>CFB350LPALPL48SFK2 | with 48" Square Plate + ¾" Dual Flex<br>Line Kit   | SI                   | HIPS FREIGHT    |

### ORIGINAL CFB450 - Fits 60" plate or larger

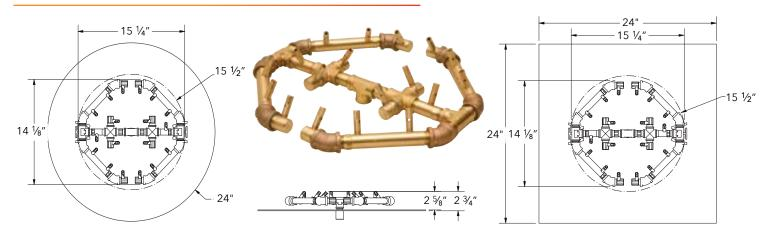


### **OCTAGONAL CFBO140** - Fits 18" plate or larger



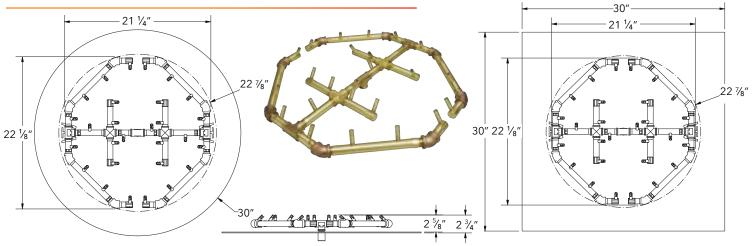
| SKU (NG | OR LP)                                     | DESCRIPTION                                | SHIP WEIGHT          | SHIP DIMENSIONS |
|---------|--|--|----------------------|-----------------|
| CFBO140 | NG   CFBO140LP                             | 140K BTU Octagonal Brass Burner            | 9 lbs                | 19" x 19" x 7"  |
| Recomme | nded parts - Plate: ALPL18C (circle) (     | or ALPL18S (square) • ¾" Flex Line Kit • O | ptional 4x Support C | Collars         |
| CIRCLE  | CFBO140NGALPL18C<br>CFBO140LPALPL18C       | with 18" Circular Plate                    | 15 lbs               | 19" x 19" x 7"  |
| CIRCLE  | CFBO140NGALPL18CFK1<br>CFBO140LPALPL18CFK1 | with 18" Circular Plate + ¾" Flex Line Kit | 18 lbs               | 19" x 19" x 7"  |
| SQUARE  | CFBO140NGALPL18S<br>CFBO140LPALPL18S       | with 18" Square Plate                      | 16 lbs               | 21" x 21" x 7"  |
| SQUARE  | CFBO140NGALPL18SFK1<br>CFBO140LPALPL18SFK1 | with 18" Square Plate + ¾" Flex Line Kit   | 19 lbs               | 21" x 21" x 7"  |

### OCTAGONAL CFBO180 - Fits 24" plate or larger



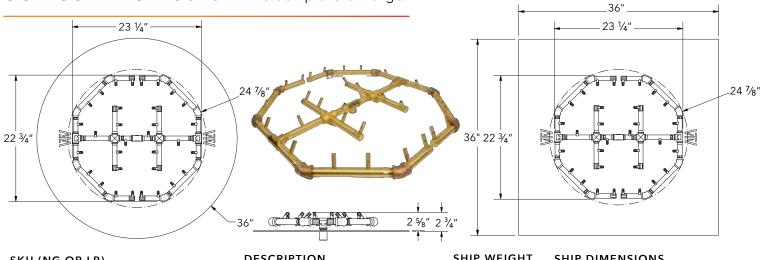
| SKU (N  | G OR LP)                                   | DESCRIPTION                                | SHIP WEIGHT          | SHIP DIMENSIONS |
|---------|--|--|----------------------|-----------------|
| CFBO180 | NG   CFBO180LP                             | 180K BTU Octagonal Brass Burner            | 10 lbs               | 19″ x 19″ x 7″  |
| Recomme | nded parts - Plate: ALPL24C (circle) o     | or ALPL24S (square) • ¾" Flex Line Kit • O | ptional 4x Support C | ollars          |
| CIRCLE  | CFBO180NGALPL24C<br>CFBO180LPALPL24C       | with 24" Circular Plate                    | 16 lbs               | 25" x 25" x 7"  |
| CIRCLE  | CFBO180NGALPL24CFK1<br>CFBO180LPALPL24CFK1 | with 24" Circular Plate + ¾" Flex Line Kit | 19 lbs               | 25" x 25" x 7"  |
| SQUARE  | CFBO180NGALPL24S<br>CFBO180LPALPL24S       | with 24" Square Plate                      | 20 lbs               | 27" x 27" x 7"  |
| SQUARE  | CFBO180NGALPL24SFK1<br>CFBO180LPALPL24SFK1 | with 24" Square Plate + ¾" Flex Line Kit   | 23 lbs               | 27" x 27" x 7"  |

### OCTAGONAL CFBO280 - Fits 30" plate or larger



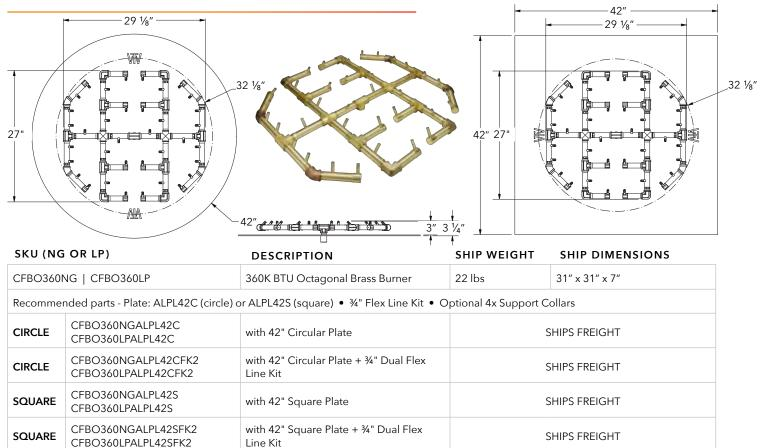
| SKU (NG  | OR LP)                                     | DESCRIPTION  | SHIP WEIGHT           | SHIP DIMENSIONS |
|----------|--|--|-----------------------|-----------------|
| CFBO280N | IG   CFBO280LP                             | 280K BTU Octagonal Brass Burner                    | 13 lbs                | 25" x 25" x 7"  |
| Recommen | ided parts - Plate: ALPL30C (circle) c     | r ALPL30S (square) • ¾" Flex Line Kit • O          | ptional 4x Support Co | ollars          |
| CIRCLE   | CFBO280NGALPL30C<br>CFBO280LPALPL30C       | with 30" Circular Plate                            | 24 lbs                | 31" x 31" x 7"  |
| CIRCLE   | CFBO280NGALPL30CFK2<br>CFBO280LPALPL30CFK2 | with 30" Circular Plate + ¾" Dual Flex<br>Line Kit | 31 lbs                | 31" x 31" x 7"  |
| SQUARE   | CFBO280NGALPL30S<br>CFBO280LPALPL30S       | with 30" Square Plate                              | 27 lbs                | 33" x 33" x 9"  |
| SQUARE   | CFBO280NGALPL30SFK2<br>CFBO280LPALPL30SFK2 | with 30" Square Plate + ¾" Dual Flex<br>Line Kit   | 34 lbs                | 33" x 33" x 9"  |

### OCTAGONAL CFBO320 - Fits 36" plate or larger



| SKU (NO | GORLP)                                     | DESCRIPTION  | SHIP WEIGHT           | SHIP DIMENSIONS |
|---------|--|--|-----------------------|-----------------|
| CFBO320 | NG   CFBO320LP                             | 320K BTU Octagonal Brass Burner                    | 13 lbs                | 27" x 27" x 7"  |
| Recomme | ended parts - Plate: ALPL36C (circ         | le) or ALPL36S (square) • ¾" Flex Line Kit •       | Optional 4x Support ( | Collars         |
| CIRCLE  | CFBO320NGALPL36C<br>CFBO320LPALPL36C       | with 36" Circular Plate                            | 29 lbs                | 37" x 37" x 7"  |
| CIRCLE  | CFBO320NGALPL36CFK2<br>CFBO320LPALPL36CFK2 | with 36" Circular Plate + ¾" Dual Flex<br>Line Kit | 36 lbs                | 37" x 37" x 7"  |
| SQUARE  | CFBO320NGALPL36S<br>CFBO320LPALPL36S       | with 36" Square Plate                              | 32 lbs                | 27" x 27" x 7"  |
| SQUARE  | CFBO320NGALPL36SFK2<br>CFBO320LPALPL36SFK2 | with 36" Square Plate + ¾" Dual Flex<br>Line Kit   | 39 lbs                | 27" x 27" x 7"  |

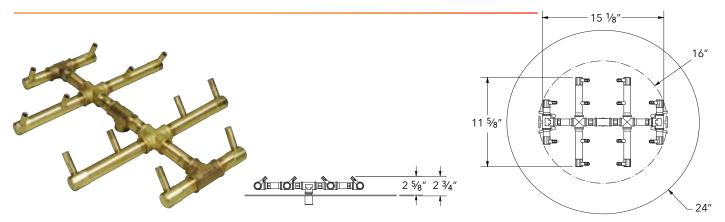
### OCTAGONAL CFBO360 - Fits 42" plate or larger



### **CIRCLE TREE-STYLE CFBCTL120** - For 18" opening or larger

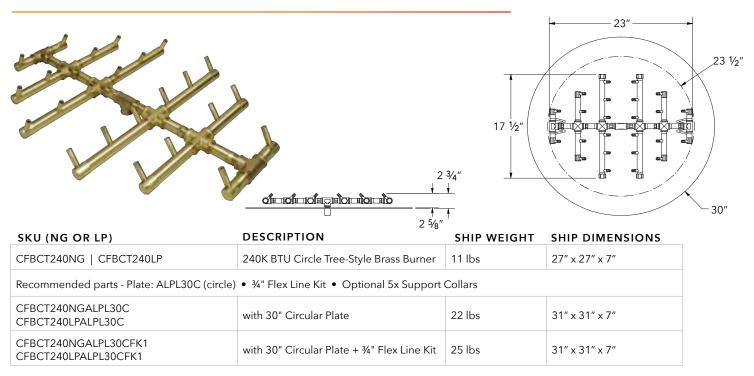
| -  |  | 9 5%8"      |                 |
|--|--|-------------|-----------------|
| SKU (NG OR LP)                                 | DESCRIPTION                                | SHIP WEIGHT | SHIP DIMENSIONS |
| CFBCTL120NG   CFBCTL120LP                      | 120K BTU Circle Tree-Style Brass Burner    | 6 lbs       | 13" x 13" x 5"  |
| Recommended parts - Plate: ALPL18C (circle)    | • ¾" Flex Line Kit • Optional 3x Support   | Collars     |                 |
| CFBCTL120NGALPL18C<br>CFBCTL120LPALPL18C       | with 18" Circular Plate                    | 12 lbs      | 19" x 19" x 7"  |
| CFBCTL120NGALPL18CFK1<br>CFBCTL120LPALPL18CFK1 | with 18" Circular Plate + ¾" Flex Line Kit | 15 lbs      | 19" x 19" x 7"  |

### CIRCLE TREE-STYLE CFBCTXL120 - For 24" opening or larger

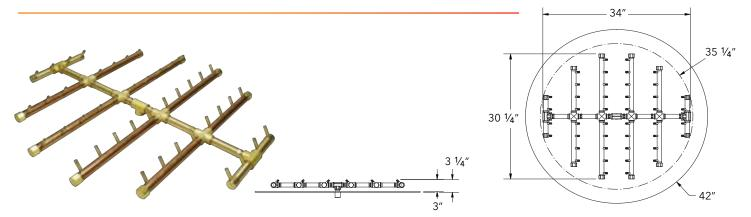


| SKU (NG OR LP)   | DESCRIPTION   | SHIP WEIGHT | SHIP DIMENSIONS |
|--|---|-------------|-----------------|
| CFBCTXL120NG   CFBCTXL120LP  | 120K BTU Extended Length Circle Tree-<br>Style Brass Burner | 7 lbs       | 19" x 19" x 7"  |
| Recommended parts - Plate: ALPL24C (circle) • ¾" Flex Line Kit • Optional 4x Support Collars |   |             |                 |
| CFBCTXL120NGALPL24C<br>CFBCTXL120LPALPL24C   | with 24" Circular Plate                                     | 15 lbs      | 25" x 25" x 7"  |
| CFBCTXL120NGALPL24CFK1<br>CFBCTXL120LPALPL24CFK1   | with 24" Circular Plate + ¾" Flex Line Kit                  | 18 lbs      | 25" x 25" x 7"  |

### CIRCLE TREE-STYLE CFBCT240 - For 30" opening or larger

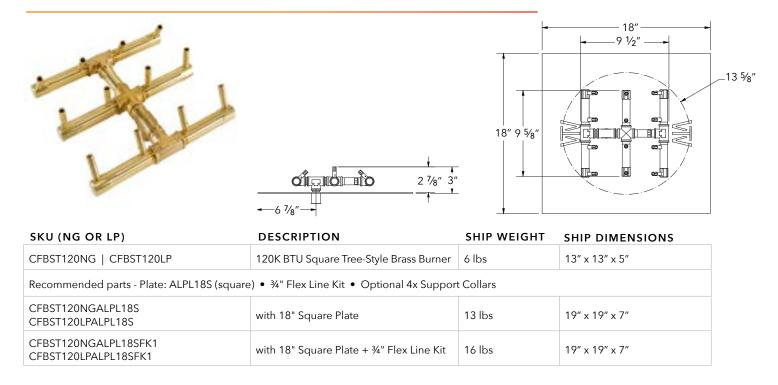


### CIRCLE TREE-STYLE CFBCT440 - For 42" opening or larger

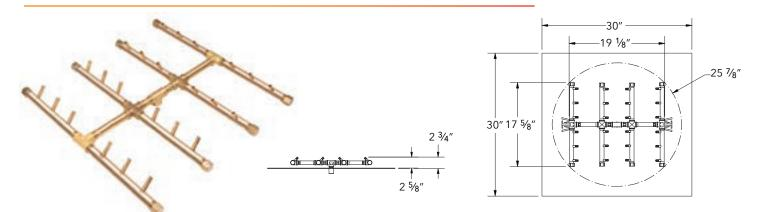


| SKU (NG OR LP)  | DESCRIPTION  | SHIP WEIGHT   | SHIP DIMENSIONS |
|---|--|---------------|-----------------|
| CFBCT440NG   CFBCT440LP   | 440K BTU Circle Tree-Style Brass Burner            | 30 lbs        | 37" x 37" x 7"  |
| Recommended parts - Plate: ALPL42C (circle) • ¾" Dual Flex Line Kit • Optional 7x Support Collars |  |               |                 |
| CFBCT440NGALPL42C<br>CFBCT440LPALPL42C  | with 42" Circular Plate                            | SHIPS FREIGHT |                 |
| CFBCT440NGALPL42CFK2<br>CFBCT440LPALPL42CFK2  | with 42" Circular Plate + ¾" Dual Flex<br>Line Kit | SHIPS FREIGHT |                 |

### SQUARE TREE-STYLE CFBST120 - For 18" opening or larger

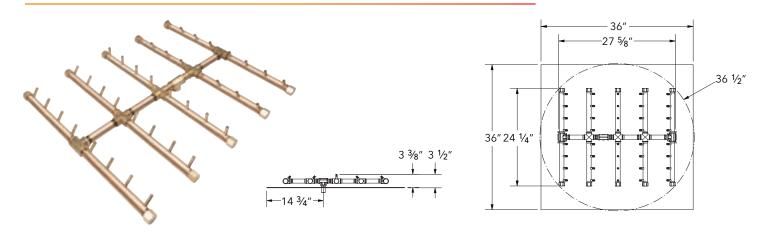


### SQUARE TREE-STYLE CFBST240 - For 30" opening or larger



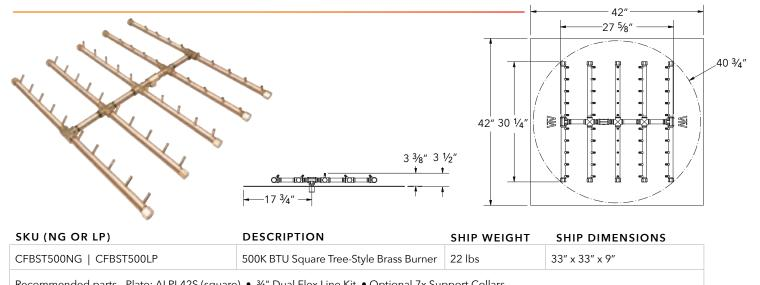
| SKU (NG OR LP)   | DESCRIPTION                              | SHIP WEIGHT | SHIP DIMENSIONS |
|--|--|-------------|-----------------|
| CFBST240NG   CFBST240LP  | 240K BTU Square Tree-Style Brass Burner  | 11 lbs      | 21" x 21" x 7"  |
| Recommended parts - Plate: ALPL30S (square) • ¾" Flex Line Kit • Optional 4x Support Collars |  |             |                 |
| CFBST240NGALPL30S<br>CFBST240LPALPL30S   | with 30" Square Plate                    | 25 lbs      | 31" x 31" x 7"  |
| CFBST240NGALPL30SFK1<br>CFBST240LPALPL30SFK1   | with 30" Square Plate + ¾" Flex Line Kit | 28 lbs      | 31" x 31" x 7"  |

### SQUARE TREE-STYLE CFBST400 - For 36" opening or larger



| SKU (NG OR LP)  | DESCRIPTION                                      | SHIP WEIGHT | SHIP DIMENSIONS |  |
|---|--|-------------|-----------------|--|
| CFBST400NG   CFBST400LP   | 400K BTU Square Tree-Style Brass Burner          | 18 lbs      | 29" x 29" x 7"  |  |
| Recommended parts - Plate: ALPL36S (square) • ¾" Dual Flex Line Kit • Optional 4x Support Collars |  |             |                 |  |
| CFBST400NGALPL36S<br>CFBST400LPALPL36S  | with 36" Square Plate                            | 37 lbs      | 37" x 37" x 7"  |  |
| CFBST400NGALPL36SFK2<br>CFBST400LPALPL36SFK2  | with 36" Square Plate + ¾" Dual Flex<br>Line Kit | 44 lbs      | 37" x 37" x 7"  |  |

### SQUARE TREE-STYLE CFBST500 - For 42" opening or larger



| Recommended parts - Plate: ALPL42S (square) • ¼" Dual Flex Line Kit • Optional /x Support Collars |  |               |
|---|--|---------------|
| CFBST500NGALPL42S<br>CFBST500LPALPL42S  | with 42" Square Plate                            | SHIPS FREIGHT |
| CFBST500NGALPL42SFK2<br>CFBST500LPALPL42SFK2  | with 42" Square Plate + ¾" Dual Flex<br>Line Kit | SHIPS FREIGHT |

## MADE IN THE USA.

Outstanding Quality and Reliable Lead Times.


### OPTIONS FOR RECTANGULAR OPENINGS AND OUTDOOR FIREPLACES

Designed for standard-sized rectangular fire features, these CROSS**FIRE**<sup>®</sup> Brass Burners range from 90K to 480K BTUs.

When deciding which burner is best for your project, remember to consult the guide on page 6 for information about size compatibility.

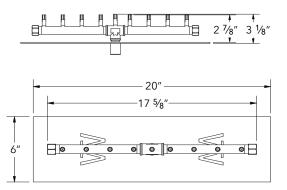
### Need a different size, custom shape, or have BTU questions?

Whatever your question, our team is happy to help. Call our Flame Specialists at (303) 346-2224.




### LINEAR CFBL90 - For 20" x 6" opening or larger

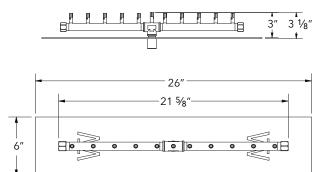




| SKU (NG OR LP)  | DESCRIPTION                            | SHIP WEIGHT | SHIP DIMENSIONS |
|---|--|-------------|-----------------|
| CFBL90NG   CFBL90LP   | 90K BTU Linear Brass Burner            | 4 lbs       | 25" x 5" x 5"   |
| Recommended parts - Plate: ALPL206 • ¾" Flex Line Kit • Optional 3x Support Collars |  |             |                 |
| CFBL90NGALPL206<br>CFBL90LPALPL206  | with 20" x 6" Rectangular Plate        | 6 lbs       | 25" x 9" x 9"   |
| CFBL90NGALPL206FK1<br>CFBL90LPALPL206FK1  | with 20" x 6" Plate + ¾" Flex Line Kit | 9 lbs       | 25" x 9" x 9"   |

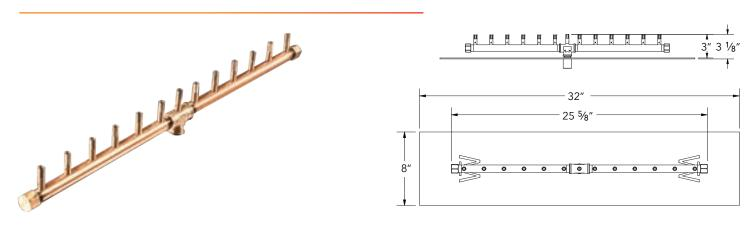
### LINEAR CFBL110 - For 26" x 6" opening or larger





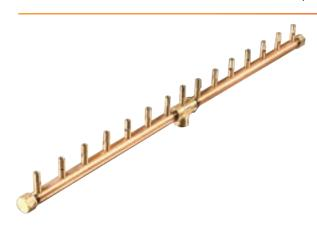
| SKU (NG OR LP)  | DESCRIPTION                            | SHIP WEIGHT | SHIP DIMENSIONS |
|---|--|-------------|-----------------|
| CFBL110NG   CFBL110LP   | 110K BTU Linear Brass Burner           | 5 lbs       | 25" x 5" x 5"   |
| Recommended parts - Plate: ALPL266 • ¾" Flex Line Kit • Optional 3x Support Collars |  |             |                 |
| CFBL110NGALPL266<br>CFBL110LPALPL266  | with 26" x 6" Rectangular Plate        | 8 lbs       | 31" x 7" x 7"   |
| CFBL110NGALPL266FK1<br>CFBL110LPALPL266FK1  | with 26" x 6" Plate + ¾" Flex Line Kit | 11 lbs      | 31" x 7" x 7"   |

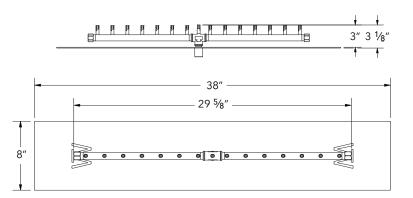
### LINEAR CFBL130 - For 32" x 8" opening or larger



| SKU (NG OR LP)  | DESCRIPTION                            | SHIP WEIGHT | SHIP DIMENSIONS |  |
|---|--|-------------|-----------------|--|
| CFBL130NG   CFBL130LP   | 130K BTU Linear Brass Burner           | 5 lbs       | 37" x 5" x 5"   |  |
| Recommended parts - Plate: ALPL328 • ¾" Flex Line Kit • Optional 4x Support Collars |  |             |                 |  |
| CFBL130NGALPL328<br>CFBL130LPALPL328  | with 32" x 8" Rectangular Plate        | 9 lbs       | 37" x 13" x 13" |  |
| CFBL130NGALPL328FK1<br>CFBL130LPALPL328FK1  | with 32" x 8" Plate + ¾" Flex Line Kit | 12 lbs      | 37" x 13" x 13" |  |

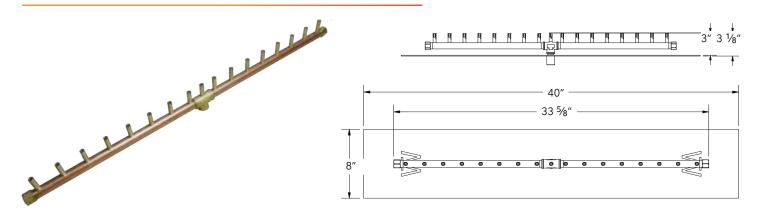
### LINEAR CFBL150 - For 38" x 8" opening or larger





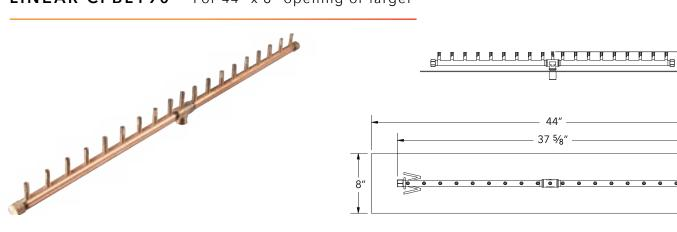
| SKU (NG OR LP)  | DESCRIPTION                            | SHIP WEIGHT | SHIP DIMENSIONS |  |
|---|--|-------------|-----------------|--|
| CFBL150NG   CFBL150LP   | 150K BTU Linear Brass Burner           | 5 lbs       | 37" x 5" x 5"   |  |
| Recommended parts - Plate: ALPL388 • ¾" Flex Line Kit • Optional 4x Support Collars |  |             |                 |  |
| CFBL150NGALPL388<br>CFBL150LPALPL388  | with 38" x 8" Rectangular Plate        | 9 lbs       | 41" x 9" x 9"   |  |
| CFBL150NGALPL388FK1<br>CFBL150LPALPL388FK1  | with 38" x 8" Plate + ¾" Flex Line Kit | 12 lbs      | 41" x 9" x 9"   |  |

### LINEAR CFBL170 - For 40" x 8" opening or larger



| SKU (NG OR LP)  | DESCRIPTION                            | SHIP WEIGHT | SHIP DIMENSIONS |
|---|--|-------------|-----------------|
| CFBL170NG   CFBL170LP   | 170K BTU Linear Brass Burner           | 5 lbs       | 37" x 5" x 5"   |
| Recommended parts - Plate: ALPL408 • ¾" Flex Line Kit • Optional 5x Support Collars |  |             |                 |
| CFBL170NGALPL408<br>CFBL170LPALPL408  | with 40" x 8" Rectangular Plate        | 10 lbs      | 49" x 13" x 7"  |
| CFBL170NGALPL408FK1<br>CFBL170LPALPL408FK1  | with 40" x 8" Plate + ¾" Flex Line Kit | 13 lbs      | 49" x 13" x 7"  |

### LINEAR CFBL190 - For 44" x 8" opening or larger

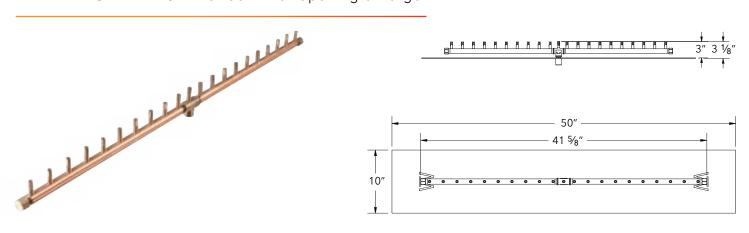


| SKU (NG OR LP)  | DESCRIPTION                            | SHIP WEIGHT | SHIP DIMENSIONS |
|---|--|-------------|-----------------|
| CFBL190NG   CFBL190LP   | 190K BTU Linear Brass Burner           | 6 lbs       | 49" x 5" x 5"   |
| Recommended parts - Plate: ALPL448 • ¾" Flex Line Kit • Optional 5x Support Collars |  |             |                 |
| CFBL190NGALPL448<br>CFBL190LPALPL448  | with 44" x 8" Rectangular Plate        | 14 lbs      | 50" × 20" × 7"  |
| CFBL190NGALPL448FK1<br>CFBL190LPALPL448FK1  | with 44" x 8" Plate + ¾" Flex Line Kit | 17 lbs      | 50" x 20" x 7"  |

3″ 3 1⁄8″

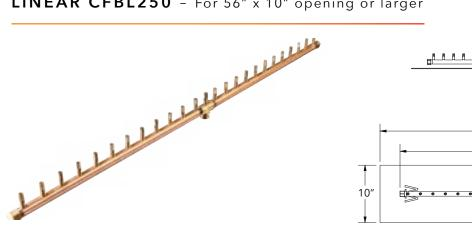
ďн

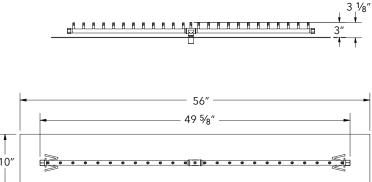
### LINEAR CFBL210 - For 50" x 10" opening or larger



| SKU (NG OR LP)   | DESCRIPTION                             | SHIP WEIGHT | SHIP DIMENSIONS |
|--|---|-------------|-----------------|
| CFBL210NG   CFBL210LP  | 210K BTU Linear Brass Burner            | 7 lbs       | 49" x 5" x 5"   |
| Recommended parts - Plate: ALPL5010 • ¾" Flex Line Kit • Optional 6x Support Collars |   |             |                 |
| CFBL210NGALPL5010<br>CFBL210LPALPL5010   | with 50" x 10" Rectangular Plate        | 17 lbs      | 61" x 13" x 8"  |
| CFBL210NGALPL5010FK1<br>CFBL210LPALPL5010FK1   | with 50" x 10" Plate + ¾" Flex Line Kit | 20 lbs      | 61" x 13" x 8"  |

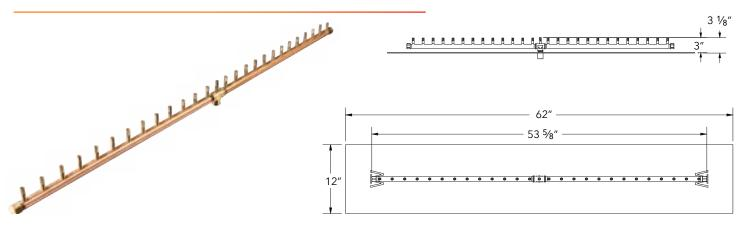
### LINEAR CFBL250 - For 56" x 10" opening or larger





| SKU (NG OR LP)  | DESCRIPTION                                     | SHIP WEIGHT | SHIP DIMENSIONS |  |
|---|---|-------------|-----------------|--|
| CFBL250NG   CFBL250LP   | 250K BTU Linear Brass Burner                    | 7 lbs       | 72" x 3" x 3"   |  |
| Recommended parts - Plate: ALPL5610 • ¾" Dual Flex Line Kit • Optional 7x Support Collars |   |             |                 |  |
| CFBL250NGALPL5610<br>CFBL250LPALPL5610  | with 56" x 10" Rectangular Plate                | 19 lbs      | 61" x 13" x 8"  |  |
| CFBL250NGALPL5610FK2<br>CFBL250LPALPL5610FK2  | with 56" x 10" Plate + ¾" Dual Flex Line<br>Kit | 26 lbs      | 61" x 13" x 8"  |  |

### LINEAR CFBL270 - For 62" x 12" opening or larger



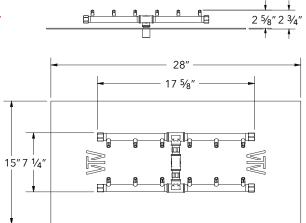
| SKU (NG OR LP)  | DESCRIPTION                                     | SHIP WEIGHT | SHIP DIMENSIONS |  |
|---|---|-------------|-----------------|--|
| CFBL270NG   CFBL270LP   | 270K BTU Linear Brass Burner                    | 8 lbs       | 72" x 3" x 3"   |  |
| Recommended parts - Plate: ALPL6212 • ¾" Dual Flex Line Kit • Optional 8x Support Collars |   |             |                 |  |
| CFBL270NGALPL6212<br>CFBL270LPALPL6212  | with 62" x 12" Rectangular Plate                |             | SHIPS FREIGHT   |  |
| CFBL270NGALPL6212FK2<br>CFBL270LPALPL6212FK2  | with 62" x 12" Plate + ¾" Dual Flex Line<br>Kit | 9           | SHIPS FREIGHT   |  |

## FIRE. PERFECTED

We provide the tallest, brightest and most natural looking flame for your customers.

### H-STYLE CFBH120 - For 28" x 15" opening or larger

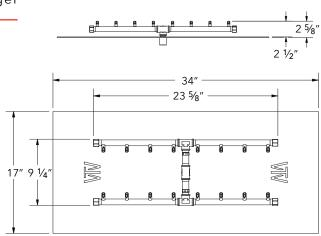




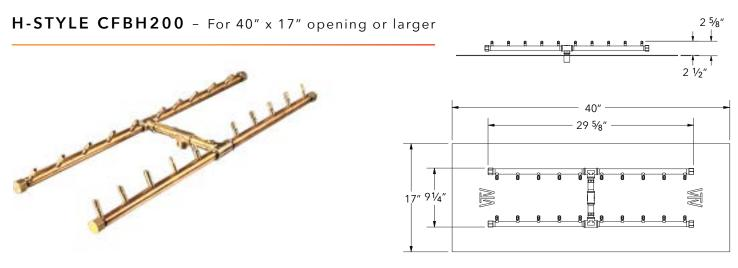
| SKU (NG OR LP)   | DESCRIPTION                             | SHIP WEIGHT | SHIP DIMENSIONS |  |
|--|---|-------------|-----------------|--|
| CFBH120NG   CFBH120LP  | 120K BTU H-Style Brass Burner           | 7 lbs       | 19" x 15" x 5"  |  |
| Recommended parts - Plate: ALPL2815 • ¾" Flex Line Kit • Optional 4x Support Collars |   |             |                 |  |
| CFBH120NGALPL2815<br>CFBH120LPALPL2815   | with 28" x 15" Rectangular Plate        | 13 lbs      | 29" x 29" x 7"  |  |
| CFBH120NGALPL2815FK1<br>CFBH120LPALPL2815FK1   | with 28" x 15" Plate + ¾" Flex Line Kit | 16 lbs      | 29" x 29" x 7"  |  |

### H-STYLE CFBH160 - For 34" x 17" opening or larger





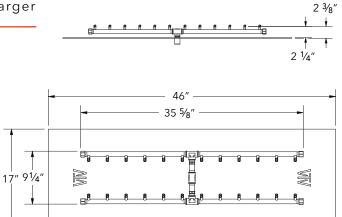
| SKU (NG OR LP)   | DESCRIPTION                             | SHIP WEIGHT | SHIP DIMENSIONS |  |
|--|---|-------------|-----------------|--|
| CFBH160NG   CFBH160LP  | 160K BTU H-Style Brass Burner           | 8 lbs       | 25" x 9" x 7"   |  |
| Recommended parts - Plate: ALPL3417 • ¾" Flex Line Kit • Optional 5x Support Collars |   |             |                 |  |
| CFBH160NGALPL3417<br>CFBH160LPALPL3417   | with 34" x 17" Rectangular Plate        | 16 lbs      | 37" x 37" x 7"  |  |
| CFBH160NGALPL3417FK1<br>CFBH160LPALPL3417FK1   | with 34" x 17" Plate + ¾" Flex Line Kit | 19 lbs      | 37" x 37" x 7"  |  |



| SKU (NG OR LP)   | DESCRIPTION                             | SHIP WEIGHT | SHIP DIMENSIONS |  |
|--|---|-------------|-----------------|--|
| CFBH200NG   CFBH200LP  | 200K BTU H-Style Brass Burner           | 9 lbs       | 37" x 13" x 13" |  |
| Recommended parts - Plate: ALPL4017 • ¾" Flex Line Kit • Optional 6x Support Collars |   |             |                 |  |
| CFBH200NGALPL4017<br>CFBH200LPALPL4017   | with 40" x 17" Rectangular Plate        | 18 lbs      | 50" x 20" x 7"  |  |
| CFBH200NGALPL4017FK1<br>CFBH200LPALPL4017FK1   | with 40" x 17" Plate + ¾" Flex Line Kit | 21 lbs      | 50″ x 20" x 7″  |  |

### H-STYLE CFBH240 - For 46" x 17" opening or larger

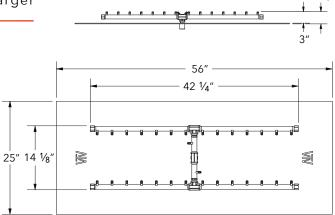




| SKU (NG OR LP)   | DESCRIPTION                             | SHIP WEIGHT | SHIP DIMENSIONS |  |
|--|---|-------------|-----------------|--|
| CFBH240NG   CFBH240LP  | 240K BTU H-Style Brass Burner           | 10 lbs      | 37″ x 13" x 13″ |  |
| Recommended parts - Plate: ALPL4617 • ¾" Flex Line Kit • Optional 7x Support Collars |   |             |                 |  |
| CFBH240NGALPL4617<br>CFBH240LPALPL4617   | with 46" x 17" Rectangular Plate        | 26 lbs      | 50" x 20" x 7"  |  |
| CFBH240NGALPL4617FK1<br>CFBH240LPALPL4617FK1   | with 46" x 17" Plate + ¾" Flex Line Kit | 29 lbs      | 50" × 20" × 7"  |  |

### H-STYLE CFBH300 - For 56" x 25" opening or larger



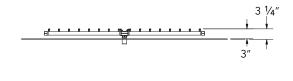


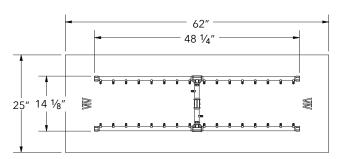
3 1⁄4″

| SKU (NG OR LP)  | DESCRIPTION                                     | SHIP WEIGHT | SHIP DIMENSIONS |  |
|---|---|-------------|-----------------|--|
| CFBH300NG   CFBH300LP   | 300K BTU H-Style Brass Burner                   | 18 lbs      | 50" x 20" x 7"  |  |
| Recommended parts - Plate: ALPL5625 • ¾" Dual Flex Line Kit • Optional 9x Support Collars |   |             |                 |  |
| CFBH300NGALPL5625<br>CFBH300LPALPL5625  | with 56" x 25" Rectangular Plate                |             | SHIPS FREIGHT   |  |
| CFBH300NGALPL5625FK2<br>CFBH300LPALPL5625FK2  | with 56" x 25" Plate + ¾" Dual Flex Line<br>Kit |             | SHIPS FREIGHT   |  |

### H-STYLE CFBH340 - For 62" x 25" opening or larger



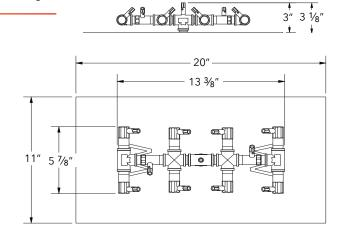




| SKU (NG OR LP)  | DESCRIPTION                                     | SHIP WEIGHT | SHIP DIMENSIONS |
|---|---|-------------|-----------------|
| CFBH340NG   CFBH340LP   | 340K BTU H-Style Brass Burner                   | 24 lbs      | 50" x 20" x 7"  |
| Recommended parts - Plate: ALPL6225 • ¾" Dual Flex Line Kit • Optional 9x Support Collars |   |             |                 |
| CFBH340NGALPL6225<br>CFBH340LPALPL6225  | with 62" x 25" Rectangular Plate                |             | SHIPS FREIGHT   |
| CFBH340NGALPL6225FK2<br>CFBH340LPALPL6225FK2  | with 62" x 25" Plate + ¾" Dual Flex Line<br>Kit |             | SHIPS FREIGHT   |

### TREE-STYLE CFBT110 - For 20" x 11" opening or larger



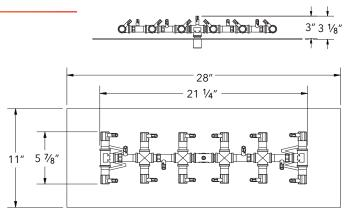


3" 3 1/8"

| SKU (NG OR LP)   | DESCRIPTION                             | SHIP WEIGHT | SHIP DIMENSIONS |  |
|--|---|-------------|-----------------|--|
| CFBT110NG   CFBT110LP  | 110K BTU Tree-Style Brass Burner        | 6 lbs       | 15″ x 15″ x 5″  |  |
| Recommended parts - Plate: ALPL2011 • ¾" Flex Line Kit • Optional 3x Support Collars |   |             |                 |  |
| CFBT110NGALPL2011<br>CFBT110LPALPL2011   | with 20" x 11" Rectangular Plate        | 9 lbs       | 21" x 21" x 7"  |  |
| CFBT110NGALPL2011FK1<br>CFBT110LPALPL2011FK1   | with 20" x 11" Plate + ¾" Flex Line Kit | 12 lbs      | 21" x 21" x 7"  |  |

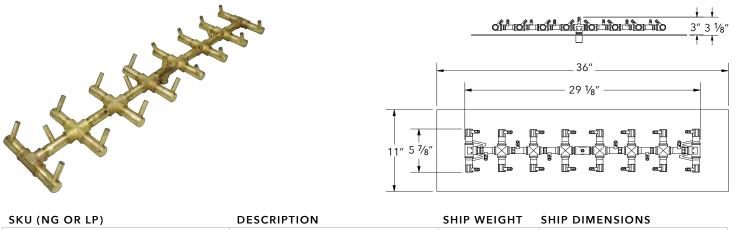
### TREE-STYLE CFBT170 - For 28" x 11" opening or larger





| SKU (NG OR LP)   | DESCRIPTION                             | SHIP WEIGHT | SHIP DIMENSIONS |  |
|--|---|-------------|-----------------|--|
| CFBT170NG   CFBT170LP  | 170K BTU Tree-Style Brass Burner        | 8 lbs       | 24" x 8" x 8"   |  |
| Recommended parts - Plate: ALPL2811 • ¾" Flex Line Kit • Optional 4x Support Collars |   |             |                 |  |
| CFBT170NGALPL2811<br>CFBT170LPALPL2811   | with 28" x 11" Rectangular Plate        | 13 lbs      | 37" x 20" x 7"  |  |
| CFBT170NGALPL2811FK1<br>CFBT170LPALPL2811FK1   | with 28" x 11" Plate + ¾" Flex Line Kit | 16 lbs      | 37" x 20" x 7"  |  |

### TREE-STYLE CFBT230 - For 36" x 11" opening or larger

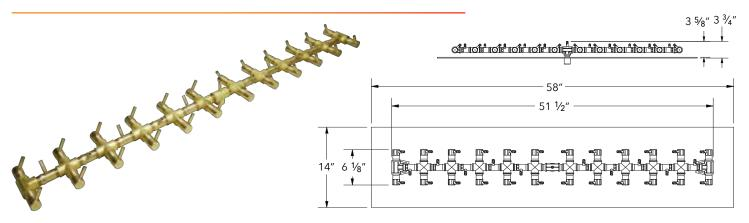


| SKU (NG OR LP)   | DESCRIPTION                             | SHIP WEIGHT | SHIP DIMENSIONS |  |
|--|---|-------------|-----------------|--|
| CFBT230NG   CFBT230LP  | 230K BTU Tree-Style Brass Burner        | 10 lbs      | 38" x 20" x 7"  |  |
| Recommended parts - Plate: ALPL3611 • ¾" Flex Line Kit • Optional 5x Support Collars |   |             |                 |  |
| CFBT230NGALPL3611<br>CFBT230LPALPL3611   | with 36" x 11" Rectangular Plate        | 16 lbs      | 38" x 20" x 7"  |  |
| CFBT230NGALPL3611FK1<br>CFBT230LPALPL3611FK1   | with 36" x 11" Plate + ¾" Flex Line Kit | 19 lbs      | 38" x 20" x 7"  |  |

### TREE-STYLE CFBT290 - For 44" x 14" opening or larger

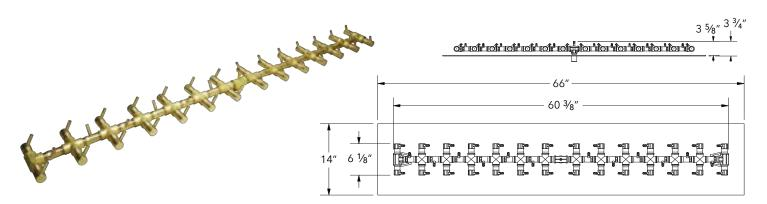
| the second second   |   |             |                 |
|---|---|-------------|-----------------|
| SKU (NG OR LP)  | DESCRIPTION                                     | SHIP WEIGHT | SHIP DIMENSIONS |
| CFBT290NG   CFBT290LP   | 290K BTU Tree-Style Brass Burner                | 12 lbs      | 50" x 20" x 7"  |
| Recommended parts - Plate: ALPL4414 • ¾" Dual Flex Line Kit • Optional 5x Support Collars |   |             |                 |
| CFBT290NGALPL4414<br>CFBT290LPALPL4414  | with 44" x 14" Rectangular Plate                | 25 lbs      | 50" x 20" x 7"  |
| CFBT290NGALPL4414FK2<br>CFBT290LPALPL4414FK2  | with 44" x 14" Plate + ¾" Dual Flex Line<br>Kit | 32 lbs      | 50" x 20" x 7"  |

### TREE-STYLE CFBT350 - For 58" x 14" opening or larger



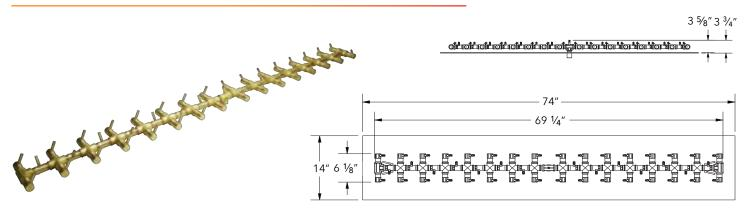
| SKU (NG OR LP)  | DESCRIPTION                                     | SHIP WEIGHT | SHIP DIMENSIONS |  |
|---|---|-------------|-----------------|--|
| CFBT350NG   CFBT350LP   | 350K BTU Tree-Style Brass Burner                | 20 lbs      | 61" x 19" x 7"  |  |
| Recommended parts - Plate: ALPL5814 • ¾" Dual Flex Line Kit • Optional 7x Support Collars |   |             |                 |  |
| CFBT350NGALPL5814<br>CFBT350LPALPL5814  | with 58" x 14" Rectangular Plate                |             | SHIPS FREIGHT   |  |
| CFBT350NGALPL5814FK2<br>CFBT350LPALPL5814FK2  | with 58" x 14" Plate + ¾" Dual Flex Line<br>Kit |             | SHIPS FREIGHT   |  |

### TREE-STYLE CFBT410 - For 66" x 14" opening or larger



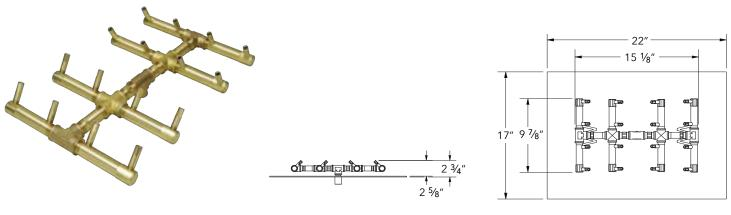
| SKU (NG OR LP)  | DESCRIPTION                                     | SHIP WEIGHT | SHIP DIMENSIONS |  |
|---|---|-------------|-----------------|--|
| CFBT410NG   CFBT410LP   | 410K BTU Tree-Style Brass Burner                | 20 lbs      | 61" x 19" x 7"  |  |
| Recommended parts - Plate: ALPL6614 • ¾" Dual Flex Line Kit • Optional 8x Support Collars |   |             |                 |  |
| CFBT410NGALPL6614<br>CFBT410LPALPL6614  | with 66" x 14" Rectangular Plate                |             | SHIPS FREIGHT   |  |
| CFBT410NGALPL6614FK2<br>CFBT410LPALPL6614FK2  | with 66" x 14" Plate + ¾" Dual Flex Line<br>Kit |             | SHIPS FREIGHT   |  |

### TREE-STYLE CFBT470 - For 74" x 14" opening or larger



| SKU (NG OR LP)  | DESCRIPTION                                     | SHIP DIMENSIONS |  |  |  |
|---|---|-----------------|--|--|--|
| CFBT470NG   CFBT470LP   | 470K BTU Tree-Style Brass Burner                | SHIPS FREIGHT   |  |  |  |
| Recommended parts - Plate: ALPL7414 • ¾" Dual Flex Line Kit • Optional 9x Support Collars |   |                 |  |  |  |
| CFBT470NGALPL7414<br>CFBT470LPALPL7414  | with 74" x 14" Rectangular Plate                | SHIPS FREIGHT   |  |  |  |
| CFBT470NGALPL7414FK2<br>CFBT470LPALPL7414FK2  | with 74" x 14" Plate + ¾" Dual Flex Line<br>Kit | SHIPS FREIGHT   |  |  |  |

### DOUBLE TREE-STYLE CFBDT160 - For 22" x 17" opening or larger

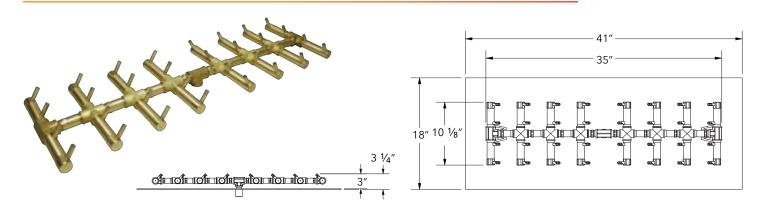


| SKU (NG OR LP)   | DESCRIPTION                             | SHIP WEIGHT | SHIP DIMENSIONS |  |
|--|---|-------------|-----------------|--|
| CFBDT160NG   CFBDT160LP  | 160K BTU Double Tree-Style Brass Burner | 8 lbs       | 19" x 19" x 7"  |  |
| Recommended parts - Plate: ALPL2217 • ¾" Flex Line Kit • Optional 4x Support Collars |   |             |                 |  |
| CFBDT160NGALPL2217<br>CFBDT160LPALPL2217   | with 22" x 17" Rectangular Plate        | 13 lbs      | 23" x 23" x 7"  |  |
| CFBDT160NGALPL2217FK1<br>CFBDT160LPALPL2217FK1                                       | with 22" x 17" Plate + ¾" Flex Line Kit | 16 lbs      | 23" x 23" x 7"  |  |

### DOUBLE TREE-STYLE CFBDT240 - For 29" x 17" opening or larger

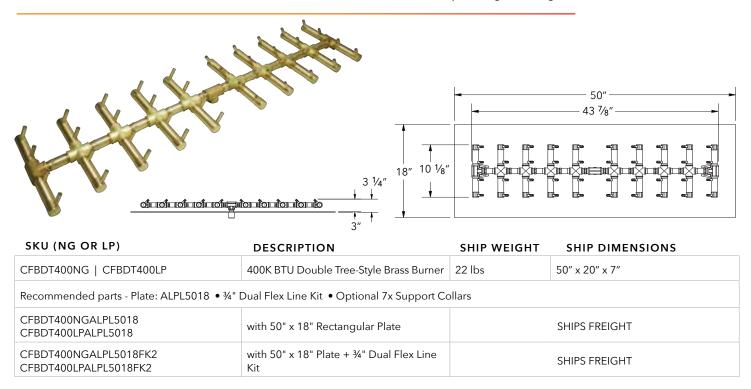
|  |   | 7" 9 7%"    |                 |
|--|---|-------------|-----------------|
| SKU (NG OR LP)   | DESCRIPTION                             | SHIP WEIGHT | SHIP DIMENSIONS |
| CFBDT240NG   CFBDT240LP  | 240K BTU Double Tree-Style Brass Burner | 11 lbs      | 25" x 25" x 7"  |
| Recommended parts - Plate: ALPL2917 • ¾" Flex Line Kit • Optional 5x Support Collars |   |             |                 |
| CFBDT240NGALPL2917<br>CFBDT240LPALPL2917   | with 29" x 17" Rectangular Plate        | 18 lbs      | 31" x 31" x 7"  |
| CFBDT240NGALPL2917FK1<br>CFBDT240LPALPL2917FK1                                       | with 29" x 17" Plate + ¾" Flex Line Kit | 21 lbs      | 31" x 31" x 7"  |

### DOUBLE TREE-STYLE CFBDT320 - For 41" x 18" opening or larger

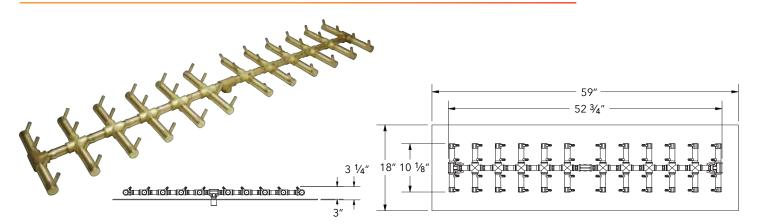


| SKU (NG OR LP)  | DESCRIPTION                                     | SHIP WEIGHT | SHIP DIMENSIONS |
|---|---|-------------|-----------------|
| CFBDT320NG   CFBDT320LP   | 320K BTU Double Tree-Style Brass Burner         | 18 lbs      | 37" x 13" x 13" |
| Recommended parts - Plate: ALPL4118 • ¾" Dual Flex Line Kit • Optional 6x Support Collars |   |             |                 |
| CFBDT320NGALPL4118<br>CFBDT320LPALPL4118  | with 41" x 18" Rectangular Plate                |             | SHIPS FREIGHT   |
| CFBDT320NGALPL4118FK2<br>CFBDT320LPALPL4118FK2  | with 41" x 18" Plate + ¾" Dual Flex Line<br>Kit |             | SHIPS FREIGHT   |

### DOUBLE TREE-STYLE CFBDT400 - For 50" x 18" opening or larger



### DOUBLE TREE-STYLE CFBDT480 - For 59" x 18" opening or larger



| SKU (NG OR LP)  | DESCRIPTION                                     | SHIP WEIGHT | SHIP DIMENSIONS |  |
|---|---|-------------|-----------------|--|
| CFBDT480NG   CFBDT480LP   | 480K BTU Double Tree-Style Brass Burner         | 27 lbs      | 61" x 19" x 7"  |  |
| Recommended parts - Plate: ALPL5918 • ¾" Dual Flex Line Kit • Optional 7x Support Collars |   |             |                 |  |
| CFBDT480NGALPL5918<br>CFBDT480LPALPL5918  | with 59" x 18" Rectangular Plate                |             | SHIPS FREIGHT   |  |
| CFBDT480NGALPL5918FK2<br>CFBDT480LPALPL5918FK2  | with 59" x 18" Plate + ¾" Dual Flex Line<br>Kit |             | SHIPS FREIGHT   |  |

## PARADISE FOUND.



### **READY-TO-FINISH KITS**

Aluminum frames covered with concrete board are ready to be easily and quickly completed with your choice of stone or veneer.

Simply place on site, connect to the gas supply, add stone or other veneer, and your fire feature is complete.

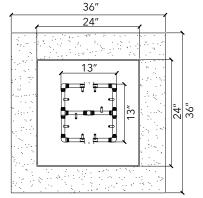
### Need a different size, custom shape, or have BTU questions?

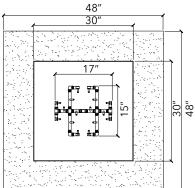
Whatever your question, our team is happy to help. Call our Flame Specialists at (303) 346-2224.

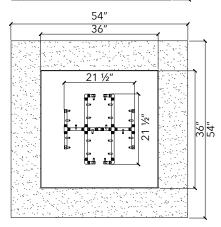


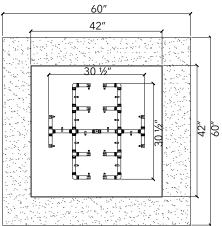
TECH TIP

Ready-to-Finish Kits come with a Fire Pit Vent Kit (FPVK), but they do not come pre-installed as placement and installation depends on veneer. Vents are to be installed by contractor on site.









| FS3636NG   FS3636LP  |                          |
|--|--------------------------|
| 36" x 36" W x 18" H Aluminum Frame with Concrete Board Attached<br>CFB120 Original Brass Burner<br>24" Aluminum Pan with 2" Sidewalls<br>Fire Pit Vent Kit<br>¾" Flex Line Kit<br>Key Valve Extension<br>Ignition Systems Sold Separately: Push Button, 3 Volt, 24 Volt Spark Ignition,<br>24 Volt Hot Surface Ignition (SC) | \$2,309<br>SHIPS FREIGHT |

| FS4848NG   FS4848LP  |                          |
|--|--------------------------|
| 48" x 48" W x 18" H Aluminum Frame with Concrete Board Attached<br>CFB180 Original Brass Burner<br>30" Aluminum Pan with 2" Sidewalls<br>Fire Pit Vent Kit<br>¾" Flex Line Kit<br>Key Valve Extension<br>Ignition Systems Sold Separately: Push Button, 24 Volt Spark Ignition, 24<br>Volt Hot Surface Ignition (SC) | \$2,891<br>SHIPS FREIGHT |

| FS5454NG   FS5454LP   |                          |
|---|--------------------------|
| 54" x 54" W x 18" H Aluminum Frame with Concrete Board Attached<br>CFB290 Original Brass Burner<br>36" Aluminum Pan with 2" Sidewalls<br>Fire Pit Vent Kit<br>¾" Dual Flex Line Kit<br>Key Valve Extension<br>Ignition Systems Sold Separately: Push Button, 24 Volt Spark Ignition, 24<br>Volt Hot Surface Ignition (SC) | \$3,415<br>SHIPS FREIGHT |

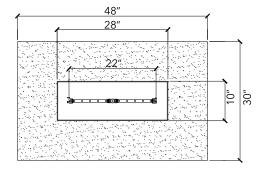
| FS6060NG   FS6060LP  |                          |
|--|--------------------------|
| 60" x 60" W x 18" H Aluminum Frame with Concrete Board Attached<br>CFB300 Original Brass Burner<br>42" Aluminum Pan with 2" Sidewalls<br>Fire Pit Vent Kit<br>¾" Dual Flex Line Kit<br>Key Valve Extension<br>Ignition Systems Sold Separately: 24 Volt Spark Ignition, 24 Volt Hot Surface<br>Ignition (HC) | \$4,261<br>SHIPS FREIGHT |

### **RECTANGULAR LINEAR READY-TO-FINISH KITS**

### TECH TIP

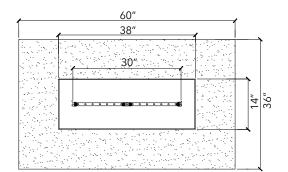
Ready-to-Finish Kits come with a Fire Pit Vent Kit (FPVK) but they do not come pre-installed as placement and installation depends on veneer. Vents are to be installed by contractor on site.





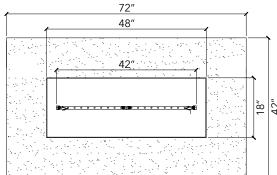
### FR4830NG | FR4830LP

| 48" L x 30" W x 18" H Aluminum Frame with Concrete Board Attached CFBL110 22" Linear Brass Burner                |               |
|--|---------------|
| 28" x 10" Aluminum Pan with 2" Sidewalls<br>Fire Feature Vent Kit  | \$2,572       |
| ¾" Flex Line Kit<br>Key Valve Extension  | SHIPS FREIGHT |
| Ignition Systems Sold Separately: Push Button, 3 Volt, 24 Volt Spark Ignition, 24 Volt Hot Surface Ignition (SC) |               |



### FR6036NG | FR6036LP

| 60" L x 36" W x 18" H Aluminum Frame with Concrete Board Attached CFBL150 30" Linear Brass Burner        |               |
|--|---------------|
| 38" x 14" Aluminum Pan with 2" Sidewalls<br>Fire Feature Vent Kit  | \$3,302       |
| 34" Flex Line Kit<br>Key Valve Extension   | SHIPS FREIGHT |
| Ignition Systems Sold Separately: Push Button, 24 Volt Spark Ignition, 24 Volt Hot Surface Ignition (SC) |               |



### FR7242NG | FR7242LP

| 4     Fire Pit Vent Kit       3/" Flex Line Kit | \$3,536<br>SHIPS FREIGHT |
|---|--------------------------|
|---|--------------------------|

### FIRESTORM<sup>®</sup> STEEL LOG

Handcrafted, one-of-a-kind steel gas log features an integrated linear burner and is sized perfectly for the FR6036 Rectangular Ready-to-Finish Kit.

Custom designs and sizes available.

See page 63 for more information or call us at (303) 346-2224.

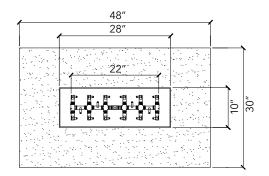


### RECTANGULAR TREE-STYLE READY-TO-FINISH KITS

### TECH TIP

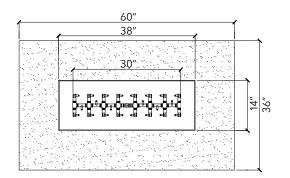
Ready-to-Finish Kits come with a Fire Pit Vent Kit (FPVK) but they do not come pre-installed as placement and installation depends on veneer. Vents are to be installed by contractor on site.





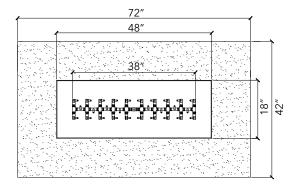
### FRT4830NG | FRT4830LP

| 48" L x 30" W x 18" H Aluminum Frame with Concrete Board Attached<br>CFBT170 Tree-Style Brass Burner     |               |
|--|---------------|
| 28" x 10" Aluminum Pan with 2" Sidewalls<br>Fire Feature Vent Kit  | \$3,054       |
| ¾" Flex Line Kit<br>Key Valve Extension  | SHIPS FREIGHT |
| Ignition Systems Sold Separately: Push Button, 24 Volt Spark Ignition, 24 Volt Hot Surface Ignition (SC) |               |



### FRT6036NG | FRT6036LP

| 60" L x 36" W x 18" H Aluminum Frame with Concrete Board Attached<br>CFBT230 Tree-Style Brass Burner        |               |
|---|---------------|
| 38" x 14" Aluminum Pan with 2" Sidewalls<br>Fire Pit Vent Kit   | \$3,773       |
| ¾" Flex Line Kit<br>Key Valve Extension   | SHIPS FREIGHT |
| Ignition Systems Sold Separately: Push Button, 24 Volt Spark Ignition, 24<br>Volt Hot Surface Ignition (SC) |               |



### FRT7242NG | FRT7242LP

| 72" L x 42" W x 18" H Aluminum Frame with Concrete Board Attached<br>CFBT290 Tree-Style Brass Burner                      |               |
|---|---------------|
| 48" x 18" Aluminum Pan with 2" Sidewalls<br>Fire Pit Vent Kit   | \$4,243       |
| ¾" Dual Flex Line Kit<br>Key Valve Extension<br>Ignition Systems Sold Separately: Push Button, 24 Volt Spark Ignition, 24 | SHIPS FREIGHT |
| Volt Hot Surface Ignition (SC)  |               |

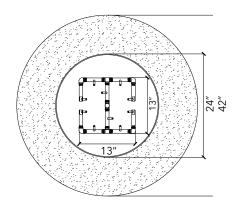


### CUSTOM READY-TO-FINISH KITS

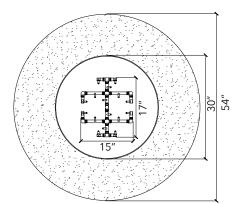
### A Custom Fire Feature to Match Your Custom Design.

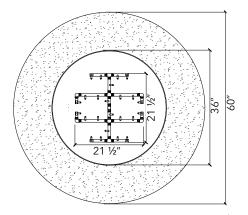
Let us create the perfect custom feature for you. We'd love to help. (303) 346-2224 Ready-to-Finish Kits come with a Fire Pit Vent Kit (FPVK) but they do not come pre-installed as placement and installation depends on veneer. Vents are to be installed by contractor on site.

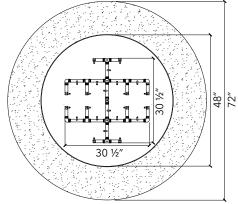




**TECH TIP** 







### FC42NG | FC42LP

| 42" W x 18" H Aluminum Frame with Concrete Board Attached<br>CFB120 Original Brass Burner<br>24" Aluminum Pan with 2" Sidewalls<br>Fire Pit Vent Kit<br>¾" Flex Line Kit<br>Key Valve Extension<br>Ignition Systems Sold Separately: Push Button, 3 Volt, 24 Volt Spark Ignition,<br>24 Volt Hot Surface Ignition (SC) | \$3,021<br>SHIPS FREIGHT |
|--|--------------------------|
|  |                          |

| FC54NG   FC54LP  |                          |
|--|--------------------------|
| <ul> <li>54" W x 18" H Aluminum Frame with Concrete Board Attached</li> <li>CFB180 Original Brass Burner</li> <li>30" Aluminum Pan with 2" Sidewalls</li> <li>Fire Pit Vent Kit</li> <li>¾" Flex Line Kit</li> <li>Key Valve Extension</li> <li>Ignition Systems Sold Separately: Push Button, 24 Volt Spark Ignition, 24</li> <li>Volt Hot Surface Ignition (SC)</li> </ul> | \$3,513<br>SHIPS FREIGHT |

| FC60NG   FC60LP   |                          |
|---|--------------------------|
| 60" W x 18" H Aluminum Frame with Concrete Board Attached<br>CFB290 Original Brass Burner<br>36" Aluminum Pan with 2" Sidewalls<br>Fire Pit Vent Kit<br>¾" Dual Flex Line Kit<br>Key Valve Extension<br>Ignition Systems Sold Separately: Push Button, 24 Volt Spark Ignition, 24<br>Volt Hot Surface Ignition (SC) | \$4,155<br>SHIPS FREIGHT |

| FC72NG   FC72LP  |                          |
|--|--------------------------|
| 72" W x 18" H Aluminum Frame with Concrete Board<br>CFB350 Original Brass Burner<br>48" Aluminum Pan with 2" Sidewalls<br>Fire Pit Vent Kit<br>¾" Dual Flex Line Kit<br>Key Valve Extension<br>Ignition Systems Sold Separately: 24 Volt Spark Igniti<br>Ignition (HC) | \$5,002<br>SHIPS FREIGHT |

IF YOU CAN DREAM IT, WE CAN MAKE IT.

The sky's the limit - let us create your custom fire feature.

### **UNIVERSAL PAVER KITS**

Warming Trends Universal Paver Kits include everything needed to complete or convert your paver fire feature. Included in each kit: CROSSFIRE® Brass Burner Aluminum Plate Flex Line Kit Key Valve Kit Flexible Metal Support Collars Select the Warming Trends Universal Paver Kit that matches the interior dimensions of your fire feature. CROSSFIRE® Brass Burner 12 Aluminum Plate KIT DOES NOT INCLUDE VENTS. (Manufacturer recommends 18 sq inches of ventilation on opposing sides of the fire feature.) Whistle-free Flex Line Kit KIT DOES NOT INCLUDE STONE/ENCLOSURE. Flexible Metal Collars provide support for the aluminum plate and allow a **TECH TIP** Support Collar range of plate sizes to be used, adding up to 3" to the plate size.

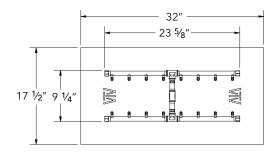
### FLEXIBLE METAL SUPPORT COLLAR

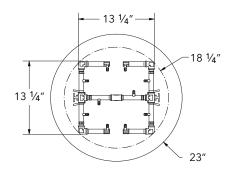


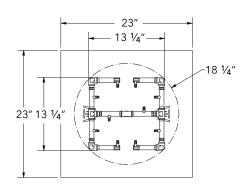
| COLLAR 19" Flexible Metal Support Colla<br>with (6) Tapcon Screws | r \$29 | 3 lbs | 19" x 15" x 5" |
|---|--------|-------|----------------|
|---|--------|-------|----------------|

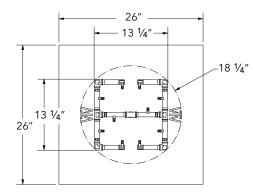
### FIRE PIT VENT KIT

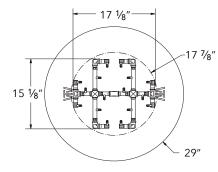












### 32" x 17 1/2" to 35" x 20 1/2" RECTANGULAR OPENING

### UPK160H3217NG | UPK160H3217LP

| CFBH160 H-Style Brass Burner<br>32" x 17 ½" Rectangular Aluminum Plate                                      | \$1,416        |
|---|----------------|
| ¾" Flex Line Kit<br>Key Valve, Key Valve Extension, Key<br>(5) Collars                                      | 18 lbs         |
| Ignition Systems Sold Separately: Push Button, 24 Volt<br>Spark Ignition, 24 Volt Hot Surface Ignition (SC) | 39" x 39" x 7" |
|   |                |

### 23"-26" CIRCULAR OPENING

### UPK120C23NG | UPK120C23LP

| CFB120 Original Brass Burner                              |                |
|---|----------------|
| 23" Circular Aluminum Plate                               | \$922          |
| ¾" Flex Line Kit  |                |
| Key Valve Extension                                       | 28 lbs         |
| (4) Collars   |                |
| Ignition Systems Sold Separately: Push Button, 3 Volt, 24 | 25" x 25" x 7" |
| Volt Spark Ignition, 24 Volt Hot Surface Ignition (SC)    |                |

### 23"-26" SQUARE OPENING

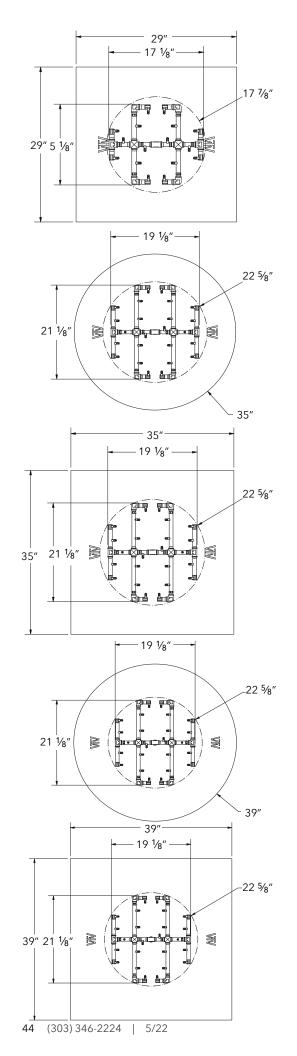
| UPK120S23NG   UPK120S23LP                                 |                |
|---|----------------|
| CFB120 Original Brass Burner                              |                |
| 23" Square Aluminum Plate                                 | \$922          |
| ¾" Flex Line Kit<br>Key Valve Extension                   | 30 lbs         |
| (4) Collars   | 50 105         |
| Ignition Systems Sold Separately: Push Button, 3 Volt, 24 | 25" x 25" x 7" |
| Volt Spark Ignition, 24 Volt Hot Surface Ignition (SC)    |                |

### 26"-29" CIRCULAR OR SQUARE OPENING

| UPK120S26NG   UPK120S26LP  |                                   |
|--|-----------------------------------|
| CFB120 Original Brass Burner<br>26" Square Aluminum Plate<br>¾" Flex Line Kit<br>Key Valve Extension<br>(4) Collars<br>Ignition Systems Sold Separately: Push Button, 3 Volt, 24<br>Volt Spark Ignition, 24 Volt Hot Surface Ignition (SC) | \$961<br>32 lbs<br>29" x 29" x 7" |

### 29"-32" CIRCULAR OPENING

# UPK180C29NGUPK180C29LPCFB180 Original Brass Burner<br/>29" Circular Aluminum Plate<br/>¾" Flex Line Kit<br/>Key Valve Extension<br/>(5) Collars<br/>Ignition Systems Sold Separately: Push Button, 24 Volt<br/>Spark Ignition, 24 Volt Hot Surface Ignition (SC)\$1,344<br/>33 lbs<br/>31" x 31" x 7"



### 29"-32" SQUARE OPENING

| UPK180S29NG   UPK180S29LP   |                |
|---|----------------|
| CFB180 Original Brass Burner<br>29" Square Aluminum Plate<br>¾" Flex Line Kit                               | \$1,344        |
| Key Valve Extension<br>(5) Collars  | 34 lbs         |
| Ignition Systems Sold Separately: Push Button, 24 Volt<br>Spark Ignition, 24 Volt Hot Surface Ignition (SC) | 31" x 31" x 7" |

### 35"-38" CIRCULAR OPENING

### UPK240C35NG | UPK240C35LP

| CFB240 Original Brass Burner<br>35" Circular Aluminum Plate | \$1,617        |
|---|----------------|
| ¾" Flex Line Kit  |                |
| Key Valve Extension   | 41 lbs         |
| (6) Collars   |                |
| Ignition Systems Sold Separately: Push Button, 24 Volt      | 37" x 37" x 7" |
| Spark Ignition, 24 Volt Hot Surface Ignition (SC)           |                |

### 35"-38" SQUARE OPENING

| UPK24                    | 40\$35NG   UPK240\$35LP   |                |
|--------------------------|---|----------------|
|                          | Driginal Brass Burner<br>e Aluminum Plate<br>ae Kit                                     | \$1,617        |
| Key Valve<br>(6) Collars | Extension   | 47 lbs         |
| Ignition Sy              | rstems Sold Separately: Push Button, 24 Volt<br>tion, 24 Volt Hot Surface Ignition (SC) | 37" x 37" x 7" |

### 39"-42" CIRCULAR OPENING

| UPK240C39NG   UPK240C39LP  |                          |
|--|--------------------------|
| CFB240 Original Brass Burner<br>39" Circular Aluminum Plate<br>¾" Flex Line Kit<br>Key Valve Extension<br>(7) Collars<br>Ignition Systems Sold Separately: Push Button, 24 Volt<br>Spark Ignition, 24 Volt Hot Surface Ignition (SC) | \$1,745<br>SHIPS FREIGHT |

### 39"-42" SQUARE OPENING

| UPK240S39NG   UPK240S39LP                                 |               |
|---|---------------|
| CFB240 Original Brass Burner<br>39" Square Aluminum Plate |               |
| 34" Flex Line Kit   | \$1,745       |
| Key Valve Extension                                       |               |
| (7) Collars   | SHIPS FREIGHT |
| Ignition Systems Sold Separately: Push Button, 24 Volt    |               |
| Spark Ignition, 24 Volt Hot Surface Ignition (SC)         |               |

## CREATE YOUR PERFECT NIGHT

### PLATES, PANS, AND COVERS

Precision cut from aluminum using state-of-the-art technology, Warming Trends plates and pans are corrosion resistant and include drainage vents.



Plate/pan should be sized slightly smaller than the measurement of the opening. This allows easier installation and removal for service.

### CIRCULAR PLATES AND PANS



### Plates

| SKU        | DESCRIPTION        | SHIP W        | EIGHT + DIMS   |  |
|------------|--------------------|---------------|----------------|--|
| ALPL18C    | 18" Circular       | 6 lbs         | 19" x 19" x 7" |  |
| ALPL24C    | 24" Circular       | 8 lbs         | 25" x 25" x 7" |  |
| ALPL30C    | 30" Circular       | 11 lbs        | 31" x 31" x 7" |  |
| ALPL36C    | 36" Circular       | 16 lbs        | 37" x 37" x 7" |  |
| ALPL42C    | 42" Circular       | SHIF          | PS FREIGHT     |  |
| ALPL48C    | 48" Circular       | SHIF          | PS FREIGHT     |  |
| ALPL60C    | 60" Circular       | SHIPS FREIGHT |                |  |
| ALPL12-17C | 12" - 17" Circular | 5 lbs         | 19" x 19" x 7" |  |
| ALPL19-23C | 19" - 23" Circular | 8 lbs         | 25" x 25" x 7" |  |
| ALPL25-29C | 25" - 29" Circular | 11 lbs        | 31" x 31" x 7" |  |
| ALPL31-35C | 31" - 35" Circular | 15 lbs        | 37" x 37" x 7" |  |
| ALPL37-41C | 37" - 41" Circular | SHIF          | PS FREIGHT     |  |
| ALPL43-47C | 43" - 47" Circular | SHIF          | PS FREIGHT     |  |
| ALPL49-59C | 49" - 59" Circular | SHIPS FREIGHT |                |  |
| ALPL61-66C | 61" - 66" Circular | SHIPS FREIGHT |                |  |
| ALPL67-72C | 67" - 72" Circular | SHIPS FREIGHT |                |  |
| ALPL73-80C | 73" - 80" Circular | SHI           | PS FREIGHT     |  |



#### Pans (Pans include 2" welded sidewall)

| SKU         | DESCRIPTION   | SHIP WE        | EIGHT + DIMS   |  |
|-------------|---|----------------|----------------|--|
| ALPAN18C    | 18" Circular  | 7 lbs          | 19" x 19" x 7" |  |
| ALPAN24C    | 24" Circular  | 9 lbs          | 25" x 25" x 7" |  |
| ALPAN30C    | 30" Circular  | 12 lbs         | 31" x 31" x 7" |  |
| ALPAN36C    | 36" Circular  | 16 lbs         | 37" x 37" x 7" |  |
| ALPAN42C    | 42" Circular  | SHIF           | PS FREIGHT     |  |
| ALPAN48C    | 48" Circular  | SHIPS FREIGHT  |                |  |
| ALPAN60C    | 60" Circular  | SHIPS FREIGHT  |                |  |
| ALPAN12-17C | 12" - 17" Circular                                  | 6 lbs          | 19" x 19" x 7" |  |
| ALPAN19-23C | 19" - 23" Circular                                  | 9 lbs          | 25" x 25" x 7" |  |
| ALPAN25-29C | 25" - 29" Circular                                  | 12 lbs         | 31" x 31" x 7" |  |
| ALPAN31-35C | 31" - 35" Circular                                  | 16 lbs         | 37" x 37" x 7" |  |
| ALPAN37-41C | 37" - 41" Circular                                  | SHIPS FREIGHT  |                |  |
| ALPAN43-47C | 43" - 47" Circular                                  | SHIPS FREIGHT  |                |  |
| ALPAN49-59C | 49 - 59" Circular                                   | SHIPS FREIGHT  |                |  |
| ALPANCUST   | Aluminium pan<br>customized to any<br>shape or size | Call for Quote |                |  |



### SQUARE PLATES AND PANS



### Plates

| SKU        | DESCRIPTION      | SHIP WE       | EIGHT + DIMS   |  |
|------------|------------------|---------------|----------------|--|
| ALPL18S    | 18" Square       | 7 lbs         | 21" x 21" x 7" |  |
| ALPL24S    | 24" Square       | 10 lbs        | 27" x 27" x 7" |  |
| ALPL30S    | 30" Square       | 14 lbs        | 33" x 33" x 9" |  |
| ALPL36S    | 36" Square       | 19 lbs        | 39" x 39" x 7" |  |
| ALPL42S    | 42" Square       | SHIF          | PS FREIGHT     |  |
| ALPL48S    | 48" Square       | SHIF          | PS FREIGHT     |  |
| ALPL60S    | 60" Square       | SHIF          | PS FREIGHT     |  |
| ALPL12-17S | 12" - 17" Square | 6 lbs         | 19" x 19" x 7" |  |
| ALPL19-23S | 19" - 23" Square | 9 lbs         | 25" x 25" x 7" |  |
| ALPL25-29S | 25" - 29" Square | 14 lbs        | 31" x 31" x 7" |  |
| ALPL31-35S | 31" - 35" Square | 18 lbs        | 37" x 37" x 7" |  |
| ALPL37-41S | 37" - 41" Square | SHIF          | PS FREIGHT     |  |
| ALPL43-47S | 43" - 47" Square | SHIF          | PS FREIGHT     |  |
| ALPL49-59S | 49" - 59" Square | SHIPS FREIGHT |                |  |
| ALPL61-66S | 61" - 66" Square | SHIPS FREIGHT |                |  |
| ALPL67-72S | 67" - 72" Square | SHIPS FREIGHT |                |  |
| ALPL73-80S | 73" - 80" Square | SHIF          | PS FREIGHT     |  |



### Pans (Pans include 2" welded sidewall)

| SKU         | DESCRIPTION      | SHIP WI       | EIGHT + DIMS   |  |
|-------------|------------------|---------------|----------------|--|
| ALPAN18S    | 18" Square       | 6 lbs         | 21" x 21" x 7" |  |
| ALPAN24S    | 24" Square       | 10 lbs        | 27" x 27" x 7" |  |
| ALPAN30S    | 30" Square       | 15 lbs        | 33" x 33" x 9" |  |
| ALPAN36S    | 36" Square       | 19 lbs        | 39" x 39" x 7" |  |
| ALPAN42S    | 42" Square       | SHIF          | PS FREIGHT     |  |
| ALPAN48S    | 48" Square       | SHIPS FREIGHT |                |  |
| ALPAN60S    | 60" Square       | SHIF          | PS FREIGHT     |  |
| ALPAN12-17S | 12" - 17" Square | 5 lbs         | 19" x 19" x 7" |  |
| ALPAN19-23S | 19" - 23" Square | 10 lbs        | 25" x 25" x 7" |  |
| ALPAN25-29S | 25" - 29" Square | 14 lbs        | 31" x 31" x 7" |  |
| ALPAN31-35S | 31" - 35" Square | 19 lbs        | 37" x 37" x 7" |  |
| ALPAN37-41S | 37" - 41" Square | SHIPS FREIGHT |                |  |
| ALPAN43-47S | 43" - 47" Square | SHIPS FREIGHT |                |  |
| ALPAN49-59S | 49" - 59" Square | SHIF          | PS FREIGHT     |  |

### **RECTANGULAR PLATES - FIXED SIZES**

| SKU      | DESCRIPTION                          | SHIP WI | EIGHT + DIMS   |
|----------|--------------------------------------|---------|----------------|
| ALPL2011 | 20" X 11" Rectangular Aluminum Plate | 3 lbs   | 21" x 21" x 5" |
| ALPL2217 | 22" X 17" Rectangular Aluminum Plate | 5 lbs   | 23" x 23" x 7" |
| ALPL266  | 26" X 6" Rectangular Aluminum Plate  | 3 lbs   | 36" x 6" x 6"  |
| ALPL2811 | 28" X 11" Rectangular Aluminum Plate | 5 lbs   | 37" x 19" x 6" |
| ALPL2815 | 28" X 15" Rectangular Aluminum Plate | 6 lbs   | 37" x 19" x 6" |
| ALPL2917 | 29" X 17" Rectangular Aluminum Plate | 7 lbs   | 37" x 19" x 6" |
| ALPL328  | 32" X 8" Rectangular Aluminum Plate  | 4 lbs   | 37" x 19" x 6" |
| ALPL3417 | 34" X 17" Rectangular Aluminum Plate | 8 lbs   | 37" x 19" x 6" |
| ALPL3511 | 35" X 11" Rectangular Aluminum Plate | 5 lbs   | 49" x 19" x 6" |
| ALPL388  | 38" X 8" Rectangular Aluminum Plate  | 4 lbs   | 49" x 19" x 6" |
| ALPL4017 | 40" X 17" Rectangular Aluminum Plate | 9 lbs   | 49" x 19" x 6" |
| ALPL408  | 40" X 8" Rectangular Aluminum Plate  | 5 lbs   | 49" x 19" x 6" |
| ALPL4118 | 41" X 18" Rectangular Aluminum Plate | 15 lbs  | 49" x 19" x 6" |
| ALPL4414 | 44" X 14" Rectangular Aluminum Plate | 6 lbs   | 49" x 19" x 6" |
| ALPL448  | 44" X 8" Rectangular Aluminum Plate  | 8 lbs   | 49" x 19" x 6" |
| ALPL4617 | 46" X 17" Rectangular Aluminum Plate | 16 lbs  | 49" x 19" x 6" |
| ALPL5010 | 50" X 10" Rectangular Aluminum Plate | 10 lbs  | 60" x 18" x 6" |
| ALPL5018 | 50" X 18" Rectangular Aluminum Plate | 18 lbs  | 60" x 18" x 6" |
| ALPL5610 | 56" X 10" Rectangular Aluminum Plate | 12 lbs  | 60" x 18" x 6" |
| ALPL5625 | 56" X 25" Rectangular Aluminum Plate | SHI     | PS FREIGHT     |
| ALPL5814 | 58" X 14" Rectangular Aluminum Plate | 17 lbs  | 60" x 18" x 6" |
| ALPL5918 | 59" X 18" Rectangular Aluminum Plate | 22 lbs  | 60″ x 18″ x 6″ |
| ALPL6215 | 62" X 15" Rectangular Aluminum Plate | SHI     | PS FREIGHT     |
| ALPL6225 | 62" X 2" Rectangular Aluminum Plate  | SHI     | PS FREIGHT     |
| ALPL6614 | 66" X 14" Rectangular Aluminum Plate | SHI     | PS FREIGHT     |
| ALPL7414 | 74" X 14" Rectangular Aluminum Plate | SHI     | PS FREIGHT     |

### **RECTANGULAR PLATES - RANGE OPTIONS**

| SKU      | DESCRIPTION   |             |
|----------|---------------|-------------|
|          | Length        | Width       |
| PLR2312  | 18" - 23.9"   | 6" - 12.9"  |
| PLR2912  | 24" - 29.9"   | 6" - 12.9"  |
| PLR3512  | 30" - 35.9"   | 6" - 12.9"  |
| PLR4112  | 36" - 41.9"   | 6" - 12.9"  |
| PLR4712  | 42" - 47.9"   | 6" - 12.9"  |
| PLR5312  | 48" - 53.9"   | 6" - 12.9"  |
| PLR6112  | 54" - 61.9"   | 6" - 12.9"  |
| PLR6712  | 62" - 67.9"   | 6" - 12.9"  |
| PLR7312  | 68" - 73.9"   | 6" - 12.9"  |
| PLR7912  | 74" - 79.9"   | 6" - 12.9"  |
| PLR8512  | 80" - 85.9"   | 6" - 12.9"  |
| PLR9112  | 86" - 91.9"   | 6" - 12.9"  |
| PLR9712  | 92" - 97.9"   | 6" - 12.9"  |
| PLR10312 | 98" - 103.9"  | 6" - 12.9"  |
| PLR10912 | 104" - 109.9" | 6" - 12.9"  |
| PLR11512 | 110" - 115.9" | 6" - 12.9"  |
| PLR12012 | 116" - 120"   | 6" - 12.9"  |
| PLR2317  | 18" - 23.9"   | 13" - 17.9" |
| PLR2917  | 24" - 29.9"   | 13" - 17.9" |
| PLR3517  | 30" - 35.9"   | 13" - 17.9" |
| PLR4117  | 36" - 41.9"   | 13" - 17.9" |
| PLR4717  | 42" - 47.9"   | 13" - 17.9" |
| PLR5317  | 48" - 53.9"   | 13" - 17.9" |
| PLR6117  | 54" - 61.9"   | 13" - 17.9" |
| PLR6717  | 62" - 67.9"   | 13" - 17.9" |
| PLR7317  | 68" - 73.9"   | 13" - 17.9" |
| PLR7917  | 74" - 79.9"   | 13" - 17.9" |
| PLR8517  | 80" - 85.9"   | 13" - 17.9" |
| PLR9117  | 86" - 91.9"   | 13" - 17.9" |
| PLR9717  | 92" - 97.9"   | 13" - 17.9" |
| PLR10317 | 98" - 103.9"  | 13" - 17.9" |
| PLR10917 | 104" - 109.9" | 13" - 17.9" |
| PLR11517 | 110" - 115.9" | 13" - 17.9" |
| PLR12017 | 116" - 120"   | 13" - 17.9" |

| SKU      | DESCRIPTION   |             |
|----------|---------------|-------------|
|          | Length        | Width       |
| PLR2923  | 24" - 29.9"   | 18" - 23.9" |
| PLR3523  | 30" - 35.9"   | 18" - 23.9" |
| PLR4123  | 36" - 41.9"   | 18" - 23.9" |
| PLR4723  | 42" - 47.9"   | 18" - 23.9" |
| PLR5323  | 48" - 53.9"   | 18" - 23.9" |
| PLR6123  | 54" - 61.9"   | 18" - 23.9" |
| PLR6723  | 62" - 67.9"   | 18" - 23.9" |
| PLR7323  | 68" - 73.9"   | 18" - 23.9" |
| PLR7923  | 74" - 79.9"   | 18" - 23.9" |
| PLR8523  | 80" - 85.9"   | 18" - 23.9" |
| PLR9123  | 86" - 91.9"   | 18" - 23.9" |
| PLR9723  | 92" - 97.9"   | 18" - 23.9" |
| PLR10323 | 98" - 103.9"  | 18" - 23.9" |
| PLR10923 | 104" - 109.9" | 18" - 23.9" |
| PLR11523 | 110" - 115.9" | 18" - 23.9" |
| PLR12023 | 116" - 120"   | 18" - 23.9" |
| PLR4130  | 36" - 41.9"   | 24" - 30"   |
| PLR4730  | 42" - 47.9"   | 24" - 30"   |
| PLR5330  | 48" - 53.9"   | 24" - 30"   |
| PLR6130  | 54" - 61.9"   | 24" - 30"   |
| PLR6730  | 62" - 67.9"   | 24" - 30"   |
| PLR7330  | 68" - 73.9"   | 24" - 30"   |
| PLR7930  | 74" - 79.9"   | 24" - 30"   |
| PLR8530  | 80" - 85.9"   | 24" - 30"   |
| PLR9130  | 86" - 91.9"   | 24" - 30"   |
| PLR9730  | 92" - 97.9"   | 24" - 30"   |
| PLR10330 | 98" - 103.9"  | 24" - 30"   |
| PLR10930 | 104" - 109.9" | 24" - 30"   |
| PLR11530 | 110" - 115.9" | 24" - 30"   |
| PLR12030 | 116" - 120"   | 24" - 30"   |

Ship Weight and Dimensions vary. Please contact for quote.

Rectangular pans available.

### CIRCULAR AND SQUARE COVERS

### CIRCULAR

| CINCULF |   |                                 |                        |
|---------|---|---------------------------------|------------------------|
| SKU     | DESCRIPTION   | SHIP WE                         | GHT + DIMS             |
| CCR1419 | 14" - 19.9" Circular + 1 handle. For 12" - 17.9" opening      | Ship Weig                       | ht and Dimensions vary |
| FPC20C  | 20" Circular + 1 handle. For 18" opening                      | 9 lbs                           | 21" x 21" x 7"         |
| CCR2025 | 20.1" - 25.9" Circular + 1 handle. For 18.1" - 23.9" opening  | Ship Weig                       | ht and Dimensions vary |
| FPC26C  | 26" Circular + 1 handle. For 24" opening                      | 13 lbs                          | 27" x 27" x 7"         |
| CCR2631 | 26.1" - 31.9" Circular + 1 handle. For 24.1" - 29.9" opening  | Ship Weig                       | ht and Dimensions vary |
| FPC32C  | 32" Circular + 1 handle. For 30" opening                      | 19 lbs                          | 33" x 33" x 9"         |
| CCR3237 | 32.1" - 37.9" Circular + 1 handle. For 30.1" - 35.9" opening  | Ship Weight and Dimensions vary |                        |
| FPC38C  | 38" Circular + 2 handles. For 36" opening                     | 23 lbs                          | 39" x 39" x 7"         |
| CCR3843 | 38.1" - 43.9" Circular + 2 handles. For 36.1" - 41.9" opening |                                 | SHIPS FREIGHT          |
| FPC44C  | 44" Circular + 2 handles. For 42" opening                     |                                 | SHIPS FREIGHT          |
| CCR4449 | 44.1" - 49.9" Circular + 2 handles. For 42.1" - 47.9" opening |                                 | SHIPS FREIGHT          |
| FPC50C  | 50" Circular + 2 handles. For 48" opening                     |                                 | SHIPS FREIGHT          |
| CCR5055 | 50.1" - 55.9" Circular + 2 handles. For 48.1" - 53.9" opening |                                 | SHIPS FREIGHT          |
| CCR5661 | 56" - 61.9" Circular + 2 handles. For 54" - 59.9" opening     | SHIPS FREIGHT                   |                        |
| FPC62C  | 62" Circular + 2 handles. For 60" opening                     |                                 | SHIPS FREIGHT          |
| CCR6267 | 62.1" - 67.9" Circular + 2 handles. For 60.1" - 65.9" opening |                                 | SHIPS FREIGHT          |
| CCR6872 | 68" - 72" Circular + 2 handles. For 66" - 70" opening         |                                 | SHIPS FREIGHT          |
|         |   |                                 |                        |

### SQUARE

| SKU     | DESCRIPTION   | SHIP WEIGHT + DIMS |                        |  |
|---------|---|--------------------|------------------------|--|
| CSR1419 | 14" - 19.9" Square + 1 handle. For 12" - 17.9" opening      | Ship Weig          | ht and Dimensions vary |  |
| FPC20S  | 20" Square + 1 handle. For 18" opening                      | 10 lbs             | 23" x 23" x 7"         |  |
| CSR2025 | 20.1" - 25.9" Square + 1 handle. For 18.1" - 23.9" opening  | Ship Weig          | ht and Dimensions vary |  |
| FPC26S  | 26" Square + 1 handle. For 24" opening                      | 16 lbs             | 29" x 29" x 7"         |  |
| CSR2631 | 26.1" - 31.9" Square + 1 handle. For 24.1" - 29.9" opening  | Ship Weig          | ht and Dimensions vary |  |
| FPC32S  | 32" Square + 1 handle. For 30" opening                      | 23 lbs             | 37" x 37" x 7"         |  |
| CSR3237 | 32.1" - 37.9" Square + 1 handle. For 30.1" - 35.9" opening  | Ship Weig          | ht and Dimensions vary |  |
| FPC38S  | 38" Square+ 2 handles. For 36" opening                      | SHIPS FREIGHT      |                        |  |
| CSR3843 | 38.1" - 43.9" Square+ 2 handles. For 36.1" - 41.9" opening  |                    | SHIPS FREIGHT          |  |
| FPC44S  | 44" Square + 2 handles. For 42" opening                     | SHIPS FREIGHT      |                        |  |
| CSR4449 | 44.1" - 49.9" Square + 2 handles. For 42.1" - 47.9" opening |                    | SHIPS FREIGHT          |  |
| FPC50S  | 50" Square + 2 handles. For 48" opening                     |                    | SHIPS FREIGHT          |  |
| CSR5055 | 50.1" - 55.9" Square + 2 handles. For 48.1" - 53.9" opening |                    | SHIPS FREIGHT          |  |
| CSR5661 | 56" - 61.9" Square + 2 handles. For 54" - 59.9" opening     | SHIPS FREIGHT      |                        |  |
| FPC62S  | 62" Square + 2 handles. For 60" opening                     | SHIPS FREIGHT      |                        |  |
| CSR6267 | 62.1" - 67.9" Square + 2 handles. For 60.1" - 65.9" opening | SHIPS FREIGHT      |                        |  |
| CSR6872 | 68" - 72" Square + 2 handles. For 66" - 70" opening         |                    | SHIPS FREIGHT          |  |



### **RECTANGULAR COVERS**

### TECH TIP

Covers should be sized at least 2" larger than the measurement of the opening. This allows easier installation and removal for service.

| SKU      | DESCRIPTION   |               |             |
|----------|---|---------------|-------------|
|          |   | Length        | Width       |
| CRR2312  | 18" - 23.9" x 6" - 12.9" Rectangular + 1 handle     | 18" - 23.9"   | 6" - 12.9"  |
| CRR2912  | 24" - 29.9" x 6" - 12.9" Rectangular + 1 handle     | 24" - 29.9"   | 6" - 12.9"  |
| CRR3512  | 30" - 35.9" x 6" - 12.9" Rectangular + 1 handle     | 30" - 35.9"   | 6" - 12.9"  |
| CRR4112  | 36" - 41.9" x 6" - 12.9" Rectangular + 2 handles    | 36" - 41.9"   | 6" - 12.9"  |
| CRR4712  | 42" - 47.9" x 6" - 12.9" Rectangular + 2 handles    | 42" - 47.9"   | 6" - 12.9"  |
| CRR5312  | 48" - 53.9" x 6" - 12.9" Rectangular + 2 handles    | 48" - 53.9"   | 6" - 12.9"  |
| CRR6112  | 54" - 61.9" x 6" - 12.9" Rectangular + 2 handles    | 54" - 61.9"   | 6" - 12.9"  |
| CRR6712  | 62" - 67.9" x 6" - 12.9" Rectangular + 2 handles    | 62" - 67.9"   | 6" - 12.9"  |
| CRR7312  | 68" - 73.9" x 6" - 12.9" Rectangular + 2 handles    | 68" - 73.9"   | 6" - 12.9"  |
| CRR7912  | 74" - 79.9" x 6" - 12.9" Rectangular + 2 handles    | 74" - 79.9"   | 6" - 12.9"  |
| CRR8512  | 80" - 85.9" x 6" - 12.9" Rectangular + 2 handles    | 80" - 85.9"   | 6" - 12.9"  |
| CRR9112  | 86" - 91.9" x 6" - 12.9" Rectangular + 2 handles    | 86" - 91.9"   | 6" - 12.9"  |
| CRR9712  | 92" - 97.9" x 6" - 12.9" Rectangular + 2 handles    | 92" - 97.9"   | 6" - 12.9″  |
| CRR10312 | 98" - 103.9" x 6" - 12.9" Rectangular + 2 handles   | 98" - 103.9"  | 6" - 12.9″  |
| CRR10912 | 104" - 109.9" x 6" - 12.9" Rectangular + 2 handles  | 104" - 109.9" | 6" - 12.9″  |
| CRR11512 | 110" - 115.9" x 6" - 12.9" Rectangular + 2 handles  | 110" - 115.9" | 6" - 12.9″  |
| CRR12212 | 116" - 120" x 6" - 12.9" Rectangular + 2 handles    | 116" - 120"   | 6" - 12.9″  |
| CRR2317  | 18" - 23.9" x 13" - 17.9" Rectangular + 1 handle    | 18" - 23.9"   | 13" - 17.9" |
| CRR2917  | 24" - 29.9" x 13" - 17.9" Rectangular + 1 handle    | 24" - 29.9"   | 13" - 17.9" |
| CRR3517  | 30" - 35.9" x 13" - 17.9" Rectangular + 1 handle    | 30" - 35.9"   | 13" - 17.9" |
| CRR4117  | 36" - 41.9" x 13" - 17.9" Rectangular + 2 handles   | 36" - 41.9"   | 13" - 17.9" |
| CRR4717  | 42" - 47.9" x 13" - 17.9" Rectangular + 2 handles   | 42" - 47.9"   | 13" - 17.9" |
| CRR5317  | 48" - 53.9" x 13" - 17.9" Rectangular + 2 handles   | 48" - 53.9"   | 13" - 17.9" |
| CRR6117  | 54" - 61.9" x 13" - 17.9" Rectangular + 2 handles   | 54" - 61.9"   | 13" - 17.9" |
| CRR6717  | 62" - 67.9" x 13" - 17.9" Rectangular + 2 handles   | 62" - 67.9"   | 13" - 17.9" |
| CRR7317  | 68" - 73.9" x 13" - 17.9" Rectangular + 2 handles   | 68" - 73.9"   | 13" - 17.9" |
| CRR7917  | 74" - 79.9" x 13" - 17.9" Rectangular + 2 handles   | 74" - 79.9"   | 13" - 17.9" |
| CRR8517  | 80" - 85.9" x 13" - 17.9" Rectangular + 2 handles   | 80" - 85.9"   | 13" - 17.9" |
| CRR9117  | 86" - 91.9" x 13" - 17.9" Rectangular + 2 handles   | 86" - 91.9"   | 13" - 17.9" |
| CRR9717  | 92" - 97.9" x 13" - 17.9" Rectangular + 2 handles   | 92" - 97.9"   | 13" - 17.9" |
| CRR10317 | 98" - 103.9" x 13" - 17.9" Rectangular + 2 handles  | 98" - 103.9"  | 13" - 17.9" |
| CRR10917 | 104" - 109.9" x 13" - 17.9" Rectangular + 2 handles | 104" - 109.9" | 13" - 17.9" |
| CRR11517 | 110" - 115.9" x 13" - 17.9" Rectangular + 2 handles | 110" - 115.9" | 13" - 17.9" |
| CRR12017 | 116" - 120" x 13" - 17.9" Rectangular + 2 handles   | 116" - 120"   | 13" - 17.9" |

### **RECTANGULAR COVERS**

SKU DESCRIPTION

|          |   | Length        | Width       |
|----------|---|---------------|-------------|
| CRR2923  | 24" - 29.9" x 18" - 23.9" Rectangular + 1 handle    | 24" - 29.9"   | 18" - 23.9" |
| CRR3523  | 30" - 35.9" x 18" - 23.9" Rectangular + 1 handle    | 30" - 35.9"   | 18" - 23.9" |
| CRR4123  | 36" - 41.9" x 18" - 23.9" Rectangular + 2 handles   | 36" - 41.9"   | 18" - 23.9" |
| CRR4723  | 42" - 47.9" x 18" - 23.9" Rectangular + 2 handles   | 42" - 47.9"   | 18" - 23.9" |
| CRR5323  | 48" - 53.9" x 18" - 23.9" Rectangular + 2 handles   | 48" - 53.9"   | 18" - 23.9" |
| CRR6123  | 54" - 61.9" x 18" - 23.9" Rectangular + 2 handles   | 54" - 61.9"   | 18" - 23.9" |
| CRR6723  | 62" - 67.9" x 18" - 23.9" Rectangular + 2 handles   | 62" - 67.9"   | 18" - 23.9" |
| CRR7323  | 68" - 73.9" x 18" - 23.9" Rectangular + 2 handles   | 68" - 73.9"   | 18" - 23.9" |
| CRR7923  | 74" - 79.9" x 18" - 23.9" Rectangular + 2 handles   | 74" - 79.9"   | 18" - 23.9" |
| CRR8523  | 80" - 85.9" x 18" - 23.9" Rectangular + 2 handles   | 80" - 85.9"   | 18" - 23.9" |
| CRR91123 | 86" - 91.9" x 18" - 23.9" Rectangular + 2 handles   | 86" - 91.9"   | 18" - 23.9" |
| CRR9723  | 92" - 97.9" x 18" - 23.9" Rectangular + 2 handles   | 92" - 97.9"   | 18" - 23.9" |
| CRR10323 | 98" - 103.9" x 18" - 23.9" Rectangular + 2 handles  | 98" - 103.9"  | 18" - 23.9" |
| CRR10923 | 104" - 109.9" x 18" - 23.9" Rectangular + 2 handles | 104" - 109.9" | 18" - 23.9" |
| CRR11523 | 110" - 115.9" x 18" - 23.9" Rectangular + 2 handles | 110" - 115.9" | 18" - 23.9" |
| CRR12223 | 116" - 122" x 18" - 23.9" Rectangular + 2 handles   | 116" - 122"   | 18" - 23.9" |
| CRR4130  | 36" - 41.9" x 24" - 30" Rectangular + 2 handles     | 36" - 41.9"   | 24" - 30"   |
| CRR4730  | 36" - 41.9" x 24" - 30" Rectangular + 2 handles     | 42" - 47.9"   | 24" - 30"   |
| CRR5330  | 48" - 53.9" x 24" - 30" Rectangular + 2 handles     | 48" - 53.9"   | 24" - 30"   |
| CRR6130  | 54" - 61.9" x 24" - 30" Rectangular + 2 handles     | 54" - 61.9"   | 24" - 30"   |
| CRR6730  | 62" - 67.9" x 24" - 30" Rectangular + 2 handles     | 62" - 67.9"   | 24" - 30"   |
| CRR7330  | 68" - 73.9" x 24" - 30" Rectangular + 2 handles     | 68" - 73.9"   | 24" - 30"   |
| CRR7930  | 74" - 79.9" x 24" - 30" Rectangular + 2 handles     | 74" - 79.9"   | 24" - 30"   |
| CRR8530  | 80" - 85.9" x 24" - 30" Rectangular + 2 handles     | 80" - 85.9"   | 24" - 30"   |
| CRR9130  | 86" - 91.9" x 24" - 30" Rectangular + 2 handles     | 86" - 91.9"   | 24" - 30"   |
| CRR9730  | 92" - 97.9" x 24" - 30" Rectangular + 2 handles     | 92" - 97.9"   | 24" - 30"   |
| CRR10330 | 98" - 103.9" x 24" - 30" Rectangular + 2 handles    | 98" - 103.9"  | 24" - 30"   |
| CRR10930 | 104" - 109.9" x 24" - 30" Rectangular + 2 handles   | 104" - 109.9" | 24" - 30"   |
| CRR11530 | 110" - 115.9" x 24" - 30" Rectangular + 2 handles   | 110" - 115.9" | 24" - 30"   |
| CRR12230 | 116" - 122" x 24" - 30" Rectangular + 2 handles     | 116" - 122"   | 24" - 30"   |

### EXPERTS IN COMMERCIAL APPLICATIONS AND DESIGN.

Big or small, Warming Trends can help create the perfect gathering spot for any commercial space.



### IGNITIONS AND ELECTRONIC ACCESSORIES

Light your fire feature with the simplicity of a match or choose a fully automatic ignition system. See the Ignition Compatibility Chart on page 59 for guidance.

### **IGNITION SYSTEMS**



MATCH LIT

All CROSS**FIRE**<sup>®</sup> Brass Burners come standard as a manual Match Lit System. Light a match and turn the key valve to ignite your fire feature burner.



### PUSH BUTTON IGNITION

Upgrade to an electric Push Button Ignition. Turn the key valve to on position and push the button to ignite your burner.

| SKU           | DESCRIPTION   | SHIP WEIG | iht + DIMS     |
|---------------|---|-----------|----------------|
| РВІКЗ.0       | Push Button Ignition Kit:<br>Spark Igniter Rod and<br>Wire + Push Button Battery<br>Operated Control Module                         | 3 lbs     | 7" x 7" x 5"   |
| PBIK3.0MBR    | Push Button Ignition Kit +<br>Mounting Bracket +<br>(2) ¾" Street Elbows  | 5 lbs     | 11" x 11" x 5" |
| PBIK3.0MBRFK1 | Push Button Ignition Kit +<br>Mounting Bracket + ¾" Flex<br>Line Kit + 3" and 12" Key +<br>(2) Pre-mounted ¾" Street<br>Elbows      | 9 lbs     | 13" x 13" x 5" |
| PBIK3.0MBRFK2 | Push Button Ignition Kit +<br>Mounting Bracket + ¾" Dual<br>Flex Line Kit + 3" and 12"<br>Key + (2) Pre-mounted ¾"<br>Street Elbows | 11 lbs    | 13" x 13" x 5" |



PBIK3.0MBR

### 

A battery-operated ignition system with on and off switch. 3 Volt Ignition supplies up to 120K BTUs. Remote control available.



3VIK

| SKU                | DESCRIPTION  | SHIP WEIG | GHT + DIMS      |
|--------------------|--|-----------|-----------------|
| 3VIK-NG<br>3VIK-LP | 3 Volt Electronic Ignition<br>System: Spark Igniter +<br>Control Module + D-Cell<br>Battery Pack + 3 Volt Gas<br>Valve + up to 120K BTU +<br>Ignition Switch | 14 lbs    | 13" x 13" x 13" |



24 Volt Spark Ignition supplies up to 400K BTUs. Includes step down transformer for use with 24 Volt/110 Volt supply. Remote control options available.

| SKU                      | DESCRIPTION  | SHIP WEI | GHT + DIMS      |
|--------------------------|--|----------|-----------------|
| 24VIKHC-NG<br>24VIKHC-LP | 24 Volt Spark Ignition<br>System: Spark Igniter +<br>Control Module + 24 Volt<br>Transformer + up to 400K<br>BTU | 17 lbs   | 13" x 13" x 13" |

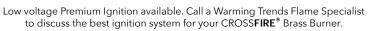



24VIKHC



24 Volt Hot Surface Ignition Standard Capacity supplies up to 290K BTUs. 24 Volt Hot Surface Ignition High Capacity supplies up to 780K BTUs. Includes step down transformer for use with 24 Volt/110 Volt supply. Remote control options available.

| SKU                            | DESCRIPTION   | SHIP WEIC | GHT + DIMS      |
|--------------------------------|---|-----------|-----------------|
| P24VIKSCCG-NG<br>P24VIKSCCG-LP | 24 Volt Hot Surface Ignition<br>System - Standard Capacity:<br>Hot Surface Igniter +<br>50VA/24VAC Transformer +<br>Maximum Gas Output 290K<br>BTU/hr | 18 lbs    | 13" x 13" x 13" |
| P24VIKHCCG-NG<br>P24VIKHCCG-LP | 24 Volt Hot Surface Ignition<br>System - High Capacity:<br>Hot Surface Igniter +<br>50VA/24VAC Transformer<br>+ Maximum Gas Output 780K<br>BTU/hr     | 18 lbs    | 13″ x 13″ x 13″ |





P24VIKSCCG

TECH TIP

Aluminum covers help protect electronic ignition systems from the elements. Available in standard and custom sizes. See page 50.

### **ELECTRONIC ACCESSORIES**

Want to turn your fire feature on remotely? We've got you covered. We offer electronic accessories that keep your fire feature safe and easy to use.



### **3 VOLT REMOTE**

| SKU   | DESCRIPTION   | SHIP WEIC | GHT + DIMS     |
|-------|---|-----------|----------------|
| 3VRC  | ON/OFF Remote Control for 3 Volt<br>Ignition System | 3 lbs     | 13" x 13" x 5" |
| 3VTMR | 3 Volt Remote Control Wireless Wall<br>Timer        | 3 lbs     | 13" x 13" x 5" |



### 24 VOLT KEY CHAIN REMOTE

| SKU  | DESCRIPTION   | SHIP WEIGHT + DIMS |                |  |
|------|---|--------------------|----------------|--|
| KCRC | ON/OFF Wireless Key Chain Remote<br>Control & Plug In Receiver for 24 Volt<br>Ignition System | 4 lbs              | 13" x 13" x 5" |  |



### DIAL TIMERS

Available in 2 hour and 12 hour options for automatic shut off with NEMA Rated outdoor enclosure.

| SKU      | DESCRIPTION  | DIMS         |
|----------|--|--------------|
| DT2HRNB  | 2 Hour Dial Timer with NEMA Rated<br>Enclosure           | 8" x 8" x 8" |
| DT12HRNB | DT12HRNB 12 Hour Dial Timer with NEMA Rated<br>Enclosure |              |

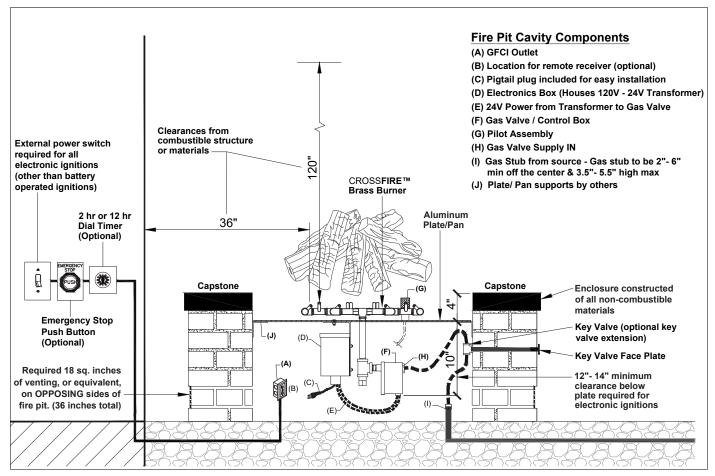


### **EMERGENCY STOP**

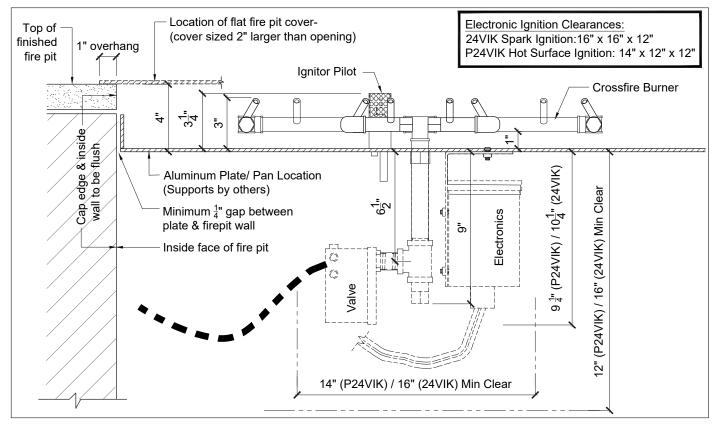
| SKU      | DESCRIPTION   | SHIP WEIG | GHT + DIMS     |
|----------|---|-----------|----------------|
| EMERSTOP | Push Button Emergency Stop with<br>yellow shell and weatherproof lift<br>cover. Recommended for commercial<br>properties. | 5 lbs     | 13" x 13" x 5" |

**TECH TIP** Typically commercial projects require an Emergency Stop and electronic ignition. Consult your local code.

### **ELECTRONICS AND CLEARANCES**



For Match Lit Diagram, please see page 5.




### **IGNITION COMPATIBILITY CHART**

### **TECH TIP**

Plate/pan should be sized slightly smaller than the measurement of the opening. This allows easier installation and removal for service.

| Not all burners<br>shown below. | Plate / Pan (inches) | Circular Plate | Square Plate | Rectangular Plate | FK1 | FK2 | PBIK | 3VIK | 24VIKHC | P24VIKSCCG | P24VIKHCCG |
|---------------------------------|----------------------|----------------|--------------|-------------------|-----|-----|------|------|---------|------------|------------|
| ORIGINAL                        |                      |                |              |                   |     |     |      |      |         |            |            |
| CFB60                           | 18"                  | Х              | Х            |                   | Х   |     | Х    | Х    | Х       | Х          |            |
| CFB84                           | 18"                  | Х              | Х            |                   | Х   |     | Х    | Х    | Х       | Х          |            |
| CFB120                          | 24"                  | Х              | Х            |                   | Х   |     | Х    | Х    | Х       | Х          |            |
| CFB180                          | 30"                  | Х              | Х            |                   | Х   |     | Х    |      | Х       | Х          |            |
| CFB240                          | 30"                  | Х              | Х            |                   | Х   |     | Х    |      | Х       | Х          |            |
| CFB290                          | 36"                  | Х              | Х            |                   |     | Х   | Х    |      | Х       | Х          |            |
| CFB350                          | 48"                  | Х              | Х            |                   |     | Х   |      |      | Х       |            | Х          |
| CFB450                          | 60"                  | Х              | Х            |                   |     | Х   |      |      |         |            | Х          |
| OCTAGONA                        | L                    |                |              |                   |     |     |      |      |         |            |            |
| CFBO140                         | 18"                  | Х              | Х            |                   | Х   |     | Х    |      | Х       | Х          |            |
| CFBO180                         | 24"                  | Х              | Х            |                   | Х   |     | Х    |      | Х       | Х          |            |
| CFBO280                         | 30"                  | Х              | Х            |                   |     | Х   | Х    |      | Х       | Х          |            |
| CFBO320                         | 36"                  | Х              | Х            |                   |     | Х   |      |      | Х       |            | X          |
| CFBO360                         | 42"                  | Х              | Х            |                   |     | Х   |      |      | Х       |            | Х          |
| TREE-STYLES                     | 5                    |                | 1            |                   |     |     |      | 1    |         | 1          |            |
| CFBT110                         | 20" x 11"            |                |              | Х                 | Х   |     | Х    | Х    | Х       | Х          |            |
| CFBT170                         | 28" x 11"            |                |              | Х                 | Х   |     | Х    |      | Х       | Х          |            |
| CFBT230                         | 36" x 11"            |                |              | Х                 | Х   |     | Х    |      | Х       | Х          |            |
| CFBT290                         | 44" x 14"            |                |              | Х                 |     | Х   | Х    |      | Х       | Х          |            |
| CFBT350                         | 58" x 14"            |                |              | Х                 |     | Х   |      |      | Х       |            | Х          |
| CFBT410                         | 66" x 14"            |                |              | Х                 |     | Х   |      |      |         |            | Х          |
| CFBT470                         | 74" x 14"            |                |              | Х                 |     | Х   |      |      |         |            | Х          |
| LINEAR                          | 1                    |                | [            |                   | 1   |     |      | 1    |         |            |            |
| CFBL90                          | 20" x 6"             |                |              | Х                 | Х   |     | Х    | Х    | Х       | Х          |            |
| CFBL110                         | 26" x 6"             |                |              | Х                 | Х   |     | Х    | Х    | Х       | Х          |            |
| CFBL130                         | 32" x 8"             |                |              | Х                 | Х   |     | Х    | Х    | Х       | Х          |            |
| CFBL150                         | 38" x 8"             |                |              | Х                 | Х   |     | Х    |      | Х       | Х          |            |
| CFBL190                         | 44" x 8"             |                |              | Х                 | Х   |     | Х    |      | Х       | Х          |            |
| CFBL210                         | 50" x 10"            |                |              | Х                 | Х   |     | Х    |      | Х       | Х          |            |
| CFBL250                         | 56" x 10"            |                |              | Х                 |     | Х   | Х    |      | Х       | Х          |            |
| CFBL270                         | 62" x 12"            |                |              | Х                 |     | Х   | Х    |      | Х       | Х          |            |



### PARTS, LOGS, AND MEDIA

Select the right accents to complement your feature's surroundings. Complete the feature with a cover made to fit. See page 50.

### PARTS

| SKU         | DESCRIPTION  | SHIP W | EIGHT + DIMS   |
|-------------|--|--------|----------------|
| FK1         | For use with any burner 249K BTUs and below. Kit includes: (1) 36" L x ¾" Diameter Flex<br>Line + ¾" Key Valve + 3" Key and 12" Key + (1) ½" x 2" Nipple   | 3 lbs  | 13" x 13" x 5" |
| FK2         | For use with any burner 250K BTUs and above. Kit includes: (2) 36" L x ¾" Diameter Flex<br>Line + ¾" Key Valve + 3" Key and 12" Key + (2) ¾" x 3" Nipple + (2) ¾" Tee + (1) ¾" x ½"<br>Male Reducing Fitting | 7 lbs  | 13" x 13" x 5" |
| FIT180      | Flex Line & Key Valve Connection Fitting for use with any 121K - 249K BTU Burner. Kit includes: (1) $\frac{1}{2}$ " x 2" Nipple.   | 3 lbs  | 7" x 7" x 5"   |
| FIT250      | Flex Line & Key Valve Connection Fittings for use with any burner 249K - 299K BTU. Kit includes: (1) $\frac{34''}{2}$ MM Reducer Fitting + (2) $\frac{34''}{2}$ Tee + (1) $\frac{34''}{2}$ Nipple.           | 4 lbs  | 7" x 7" x 5"   |
| FIT300      | Flex Line & Key Valve Connection Fittings for 300k+ BTU Burner.<br>Kit includes: (2) ¾" x 3" Nipple + (2) ¾" Tee.  | 4 lbs  | 7" x 7" x 5"   |
| REDUCER3412 | Reducer ¾" Male x ½" Male Fitting  | 3 lbs  | 7" x 7" x 5"   |
| FL3612      | 36" L x ½" Diameter Flex Line (MM)   | 4 lbs  | 11" x 11" x 5" |
| FL3634      | 36" L x ¾" Diameter Flex Line (MM)   | 5 lbs  | 11" x 11" x 5" |
| KV12        | 1⁄2" Key Valve + 3" Key  | 3 lbs  | 7" x 7" x 5"   |
| KV34        | 3/4" Key Valve + 3" Key  | 3 lbs  | 7" x 7" x 5"   |
| KEY3        | 3" Кеу   | 1 lbs  | 3" x 3" x 3"   |
| KEY12       | 12" Кеу  | 3 lbs  | 13" x 13" x 5" |
| KEY24       | 24" Кеу  | 3 lbs  | 25" x 5" x 5"  |
| KVE         | 6 - 12" Key Valve Extension  | 3 lbs  | 25" x 5" x 5"  |
| DRIPLEG12   | ½" Drip Leg Kit  | 4 lbs  | 11" x 11" x 5" |
| DRIPLEG34   | 3/4" Drip Leg Kit  | 5 lbs  | 11" x 11" x 5" |
| LPRH        | Liquid Propane Regulator mounted on <sup>5</sup> /16" (internal diameter) 10' hose with handwheel quick connect. For use up to 200K BTUs with a 20 lb.Propane Tank.  | 4 lbs  | 11" x 11" x 5" |
| LPHOSE10    | LP <sup>5</sup> /‰" (internal diameter) 10' Hose. For use with a 20 lb propane tank.   | 3 lbs  | 11" x 11" x 5" |
| REGLP200    | Regulator ¾" in. NPT female outlet 200K BTU/hr capacity. Maximum inlet pressure 250 PSI.<br>Low pressure outlet 11" W.C. Liquid Propane  | 3 lbs  | 7" x 7" x 5"   |
| FPVK        | Fire Pit Vent Kit: (2) 12" x 4" Vents (18 square inches of vent area per vent) + (8) Screws  | 3 lbs  | 13" x 13" x 5" |
| COLLAR      | Paver Kit Adjustable Install Collar 19" + (6) Screws   | 3 lbs  | 19" x 15" x 5" |







FK1 For use with any burner 249K BTUs and below.

FK2 For use with any burner 250K BTUs and above.

REGLP200

### **CERAMIC LOG SETS**



### WESTERN OAK LOG SETS

Additional sizes available upon request.

| SKU | DESCRIPTION  | ESCRIPTION SHIP WEIGHT     |                            |  |
|-----|--|----------------------------|----------------------------|--|
| wos | Western Oak Log<br>Set for 24″-30″ Fire<br>Feature (8 Pieces)  | (1 box)<br>24" x 13" x 10" |                            |  |
| WOM | Western Oak Log<br>Set for 36″-42″ Fire<br>Feature (12 Pieces) | 72 lbs                     | (1 box)<br>32" x 16" x 13" |  |
| WOL | Western Oak Log<br>Set for 48″ Fire<br>Feature (15 Pieces)     | 105 lbs                    | (1 box)<br>36″ x 16″ x 12″ |  |



### MOUNTAIN SPLIT LOG SETS

Additional sizes available upon request.

| SKU | DESCRIPTION   | SHIP WE | IGHT + DIMS                |
|-----|---|---------|----------------------------|
| MSS | Mountain Split Log<br>Set for 24"-30" Fire<br>Feature (8 Pieces)  | 40 lbs  | (1 box)<br>25" x 13" x 10" |
| MSM | Mountain Split Log<br>Set for 36"-42" Fire<br>Feature (12 Pieces) | 72 lbs  | (1 box)<br>32″ x 16″ x 13″ |
| MSL | Mountain Split Log<br>Set for 48″ Fire<br>Feature (15 Pieces)     | 97 lbs  | (1 box)<br>36″ x 16″ x 12″ |



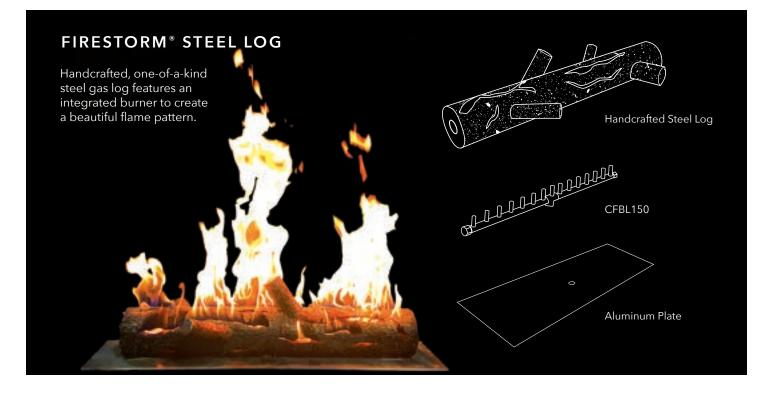
### STEEL LOG SETS

Available for 18", 24", 30", and 36" Fire Features

| SKU     | DESCRIPTION                         |               |
|---------|-------------------------------------|---------------|
| SLS18   | Handcrafted to fit 18" Fire Feature | SHIPS FREIGHT |
| SLS24   | Handcrafted to fit 24" Fire Feature | SHIPS FREIGHT |
| SLS30   | Handcrafted to fit 30" Fire Feature | SHIPS FREIGHT |
| SLS36   | Handcrafted to fit 36" Fire Feature | SHIPS FREIGHT |
| SLSCUST | Custom Handcrafted Steel Log Set    | SHIPS FREIGHT |

TECH TIP

Custom Steel and FireStorm® Log Sets are available. Give us a call at (303) 346-2224.



| SKU      | DESCRIPTION   | SHIP WEIGHT + DIMS |                 |  |
|----------|---|--------------------|-----------------|--|
| FSLS32LP | 32" Steel log with integrated CFBL150 CROSS <b>FIRE</b> ® Brass Burner on a 38" x 10" aluminum plate for Liquid Propane | 32 lbs             | 48" x 12" x 12" |  |
| FSLS32NG | 32" Steel log with integrated CFBL150 CROSS <b>FIRE</b> ® Brass Burner on a 38" x 10" aluminum plate for Natural Gas    | 32 lbs             | 48" x 12" x 12" |  |

Additional sizes ranging from 20" - 48" available - CALL FOR QUOTE

### MEDIA

LAVA ROCK



1" - 1 ½" Black Lava Rock, 1 bag per 1 cubic foot 45 lb bag

\$45 / bag



LRR 1" - 2" Gray/Black Rolled Lava, 1 bag per 1 cubic foot 50 lb bag

\$130 / bag

### LAVA ROCK + ROLLED LAVA GUIDE

24" PLATE = 1 BAG 30" PLATE = 2 BAGS 36" PLATE = 3 BAGS 42" PLATE = 4 BAGS 48" PLATE = 4-5 BAGS 60" PLATE = 7-8 BAGS 1 BAG = 1 CUBIC FOOT

### FIRE GLASS

<sup>3</sup>⁄<sub>4</sub>" Fire Glass. Colors may vary from photo.



AMBER



BLACK



**BURNT ORANGE** 



RED



PURPLE



DARK BLUE



LIGHT BLUE



GRAY

GREEN



AQUA



CLEAR



Additional Options Available Upon Request

TECH TIP

Easily calculate how much lava rock or fire glass will be needed with the Fire Glass calculator on our website.

### WE DIDN'T INVENT FIRE, WE **PERFECTED IT**.

-ISSN STR

### **PROMOTIONAL ITEMS**

Our customers consistently share, "Seeing is believing!" And we have just the solution. Your customers can experience the CROSS**FIRE**<sup>®</sup> Brass Burner's performance first hand with an in-store display. Nothing compares!

### COUNTERTOP DISPLAY

Our Countertop Display includes a 17" tall triangle brushed aluminum base which holds a removable CFB60 CROSS**FIRE**<sup>®</sup> Brass Burner on a 12" plate. The unit is ready to connect to a 1 lb propane tank.

This display is great for counter tops or other small spaces. The removable demo burner is the perfect portable sales tool.





### FLOOR DISPLAY

The Floor Display is 30" tall and 18" square. The display includes a hollow metal frame, choice of four slide-in marketing panels, a plate with a mounted key valve, and a CFB60 CROSS**FIRE**® Brass Burner. The unit is ready to connect to a 1 lb propane tank (and can be modified to connect up to a 20 lb tank.) Perfect for a showroom display.

### **INDOOR / OUTDOOR BANNERS**

Let customers know you are a Warming Trends dealer. Versatile for indoor or outdoor use, these (3'x6' and 6'x3') banners have grommets on each corner for easy hanging and are made to withstand the elements when displayed outdoors. Choose from these designs:



### AUTHORIZED DEALER WINDOW CLING

Promote your Warming Trends dealer status to customers as they enter your door. Choose between a horizontal (6"x3") or a vertical (3"x6") design, featuring the eye-catching flame of the CROSS**FIRE**<sup>®</sup> brass burner.

Easy to apply, just peel the backing off and adhere to the inside of glass with the image facing outward.

### AUTHORIZED DEALER



WARMING STRENDS



### WARRANTY

#### FULL LIFETIME WARRANTY FOR WARMING TRENDS® BURNERS

WARMING TRENDS warrants that each WARMING TRENDS<sup>®</sup> Cross**FIRE**<sup>®</sup> and other jetted-flame-brass-burners (each as "Burner") is free from defects in materials and workmanship and conforms to its specifications, which are available upon request.

The warranty period for a Burner is lifetime warranty beginning on the date of purchase ("Warranty Period"). This Warranty is transferable, but we reserve the right to require proof of ownership for any transferred burners including proof that the Burner was not acquired through improper means or unauthorized re-sellers. During the Warranty Period, WARMING TRENDS provides repair and exchange services for the Burners, without charge. If a Burner does not function as warranted during the Warranty Period and, after a reasonable number of attempts, WARMING TRENDS is unable to either 1) make it do so or 2) replace it with one that is at least functionally equivalent, you may return it to WARMING TRENDS and your money will be refunded.

The warranty stated above will not apply to the extent that there has been misuse or use contrary to specifications or the appropriate user or operating manual, installation defect, accident, modification, unsuitable physical or operating environment, operation in other than the specified operating environment (e.g., outdoor burners should only be used outdoors) improper maintenance by you, or failure caused by a product for which WARMING TRENDS is not responsible. With respect to Burners, the warranty is voided by removal or alteration of any identification labels or marks on any Burner or part.

THESE WARRANTIES ARE YOUR EXCLUSIVE WARRANTIES AND REPLACE ALL OTHER WARRANTIES OR CONDITIONS, EXPRESS OR IMPLIED, INCLUDING, BUT NOT LIMITED TO, THE IMPLIED WARRANTIES OR CONDITIONS OF MERCHANTABILITY AND FITNESS FOR A PARTICULAR PURPOSE.

#### ITEMS NOT COVERED BY WARRANTY

Other than as expressly stated above, WARMING TRENDS does not warrant uninterrupted or error-free operation of any Burner or that WARMING TRENDS will correct all defects.

Warming Trends does not warranty any services related to our Burners, including installation, unless we provided those services to you. You may have warranty rights from the service provider, but we make no representations or warranties express or implied regarding any third party service provider.

. This warranty also does not apply to any fire logs (including the FireStorm® Steel Log) or any of the electronics used in connection with our Burners, which may be covered by separate warranties with different terms.

#### YOUR RIGHTS UNDER STATE LAW

This Warranty gives you specific legal rights, and you may also have other rights which vary from state to state. You may find this information from the Federal Trade Commission helpful in understanding your rights, but we recommend you speak to your attorney regarding your specific situation and the laws in your state or jurisdiction. https://www.consumer.ftc.gov/articles/warranties

### **IGNITION SYSTEMS WARRANTY**

#### ALL BURNERS AND ELECTRONICS MUST BE COVERED WHEN NOT IN USE OR WARRANTY IS NULL AND VOID

Push Button Ignition Systems: There is no warranty offered on any push button ignition system.

#### **Electronic Ignition Systems:**

Residential Installations:

- 24VIK and 3VIK systems are fully warranted for one (1) year with a limited warranty for two (2) years from date of purchase. In the event a system must be replaced due to a defect/malfunction of the system, Warming Trends will repair or replace the system at no cost for the first year. In the event a system fails after the first year from date of purchase and within two years from date of purchase, Warming Trends will repair or replace the system for a cost of 50% of the current list price. This warranty does not cover labor costs.
- P24VIK systems purchased ON OR BEFORE April 15, 2018 are fully warranted for one (1) year with a limited warranty for two (2) years from date of purchase. In the event a system must be replaced due to a defect/malfunction of the system, Warming Trends will repair or replace the system at no cost for the first year. In the event a system fails after the first year and within two years of date of purchase, the cost for a replacement system is at a discount rate of 50% of the current listed price. This warranty does not cover labor costs.
- P24VIK Systems purchased AFTER April 15, 2018 are fully warranted for three (3) years from date of purchase. In the event a system must be replaced due to a defect/malfunction of the system, Warming Trends will repair or replace the system at no cost for the first three years. This warranty does not cover labor costs.

Commercial Installations:

- 24VIK and 3VIK systems are fully warranted for twelve months from date of purchase. In the event a system must be replaced due to a defect/ malfunction of the system, Warming Trends will repair or replace the system at no cost. This warranty does not cover labor costs.
- P24VIK Systems are fully warranted for one (1) year from date of purchase. In the event a system must be replaced due to a defect/malfunction
  of the system, Warming Trends will repair or replace the system at no cost for 12 months from the date of purchase. This warranty does not
  cover labor costs.

Problems in the functioning of the systems due to gas, plumbing, or electrical installed by others are not covered by any warranty offered by Warming Trends.

No dealer, distributor, or other person has the authority to represent or warrant a Warming Trends™ product beyond the terms contained within this warranty, and Warming Trends assumes no liability for such warranty representations. Any questions concerning this warranty should be directed to the Warming Trends™ corporate office.

#### **Return Policy of Warranty Product**

Any Warming Trends<sup>™</sup> product deemed by Warming Trends<sup>™</sup> as defective and covered by the warranty may be returned to Warming Trends<sup>™</sup> for assessment to determine if repair or replacement is necessary. In order to return a product, you must have a Return Merchandise Authorization number (RMA#). Please contact a Warming Trends<sup>™</sup> representative at the corporate office to obtain an RMA#. All returned merchandise must have the RMA# clearly printed on the outside of the package. Return shipping costs are the purchaser's responsibility. Warming Trends<sup>™</sup> is not responsible for product damaged or lost in transit. It is recommended that return items are shipped via a delivery service that can be tracked and/or insured to confirm receipt.

### WARMING **STRENDS**

SUPERIOR FIRE FEATURE SYSTEMS

### **ORDER FORM**

| Name   | Dealer  |  |  |
|--|---|--|--|
| Address  | Dealer Phone  |  |  |
| City/State   |   |  |  |
| Phone  |   |  |  |
| FIRE FEATURE INFORMATION   |   |  |  |
| BTU Supply at Site   | Gas Type (Check one) NG LP  |  |  |
| Inside Dimensions of Fire Feature (width)  | x x (length) x  |  |  |
|  |   |  |  |
| ORDER DETAIL   |   |  |  |
| Style and Size   |   |  |  |
| Plate Pan Size   | Cover   |  |  |
| Flex Line Kit  |   |  |  |
|  | tton 3 Volt<br>_ 24 Volt Hot Surface Ignition (Standard Capacity)<br>_ 24 Volt Hot Surface Ignition (High Capacity) |  |  |
| Electronic 3 Volt Remote 24 Volt Remote | Key Chain Remote<br>Dial Timer 12 Hour Dial Timer   |  |  |
| Accessories Black Lava Rock (bags) Rolled Lava (bags)  | Ceramic Oak Logs <u>(set size)</u> Steel Log Set <u>(set size)</u>  |  |  |
| Fire Glass(color)  | Firestorm Log Set (set size)  |  |  |
| Other information  |   |  |  |
|  |   |  |  |

Please submit orders to orders@warming-trends.com For questions call (303) 346-2224.

### THE BEST FLAME **AND** PERFECTED WATER MITIGATION



#### DEALER CATALOG

NOT FOR DISTRIBUTION. AUTHORIZED USE ONLY.

PATENTED www.warming-trends.com/patents